Product Manual - Facade Details

FS01/BB, Fastener Detail for Sloped Facade
FS02/BB, Section Through 4' Sloped Facade at Eave
FS03/BB, Section Thru 4' Sloped Facade at Endwall
FS04/BB, Sidewall Facade Connection to Main Building
FS05/BB, Framing View For Sloped Facade
FS06/BB, Corner Strut Connection for Sloped Facade
FS07/BB, Soffit View For Sloped Facade
FS08/BB, Section Through Facade Soffit at Transition
FS09/BB, Flashing View For Sloped Facade
FS10/BB, Section Thru Sloped Facade at Corner
FS10/CA, Section Thru Sloped Facade Fascia at Corner
FS12/BA, Suggested Fascia Corner Panel Starting Detail
FS13/AA, Facade General Notes
FS20/AA, Typical Sidewall Framing Elevation for 4' Sloped Facade
FS23/AA, Sidewall Framing Return Elevations for 4' Sloped Facade
FS25/AA, Typical Sidewall Framing Elevation for 4' Sloped Facade
FS26/AA, Endwall Framing Elevation for 4' Sloped Facade
FS27/AA, Endwall Framing Elevation for 4' Sloped Facade
FS28/AA, Endwall Framing Elevation for 4' Sloped Facade
FS29/AA, Endwall Framing Elevation for 4' Sloped Facade
FS30P/AA, Endwall Corner Returns for 4' Sloped Facade
FS31Q/AA, Endwall Corner Returns for 4' Sloped Facade
FS32M/AA, Endwall Corner Returns for 4' Sloped Facade
FS35A/AA, Diagonal Strapping Detail at Sloped Facade
FS36M/AA, Endwall Framing Elevation For 4' Sloped Facade
FS37M/AA, Endwall Framing Elevation for 4' Sloped Facade
FS38M/AA, Endwall Framing Elevation For 4' Sloped Facade
FS39M/AA, Endwall Framing Elevation For 4' Sloped Facade
FS46P/AA, Endwall Framing Elevation For 4' Sloped Facade
FS47P/AA, Endwall Framing Elevation For 4' Sloped Facade
FS48P/AA, Endwall Framing Elevation For 4' Sloped Facade
FS49P/AA, Endwall Framing Elevation For 4' Sloped Facade
FS56Q/AA, Endwall Framing Elevation For 4' Sloped Facade
FS57Q/AA, Endwall Framing Elevation For 4' Sloped Facade
FS58Q/AA, Endwall Framing Elevation For 4' Sloped Facade
FS59Q/AA, Endwall Framing Elevation For 4' Sloped Facade
FS60/AA, Typical Sidewall Framing Elevation for 5' Sloped Facade

FS63/AA, Sidewall Framing Return Elevations for 5' Sloped Facade

FS65/AA, Typical Sidewall Framing Elevation for 5' Sloped Facade

FS66/AA, Endwall Framing Elevation for 5' Sloped Facade

FS67/AA, Endwall Framing Elevation for 5' Sloped Facade

FS68/AA, Endwall Framing Elevation for 5' Sloped Facade

FS69/AA, Endwall Framing Elevation for 5' Sloped Facade

FS72/BB, Section Thru 5' Sloped Facade at Eave

FS73/BB, Section Thru 5' Sloped Facade at Endwall

FS74/BB, Facade Connection to Main Building

FS76Q/AA, Endwall Framing Elevation for 5' Sloped Facade

FS77Q/AA, Endwall Framing Elevation for 5' Sloped Facade

FS78Q/AA, Endwall Framing Elevation for 5' Sloped Facade

FS79Q/AA, Endwall Framing Elevation for 5' Sloped Facade

FS80P/AA, Endwall Corner Returns for 5' Sloped Facade

FS81Q/AA, Endwall Corner Returns for 5' Sloped Facade

FS82M/AA, Endwall Corner Returns for 5' Sloped Facade

FS86M/AA, Endwall Framing Elevation for 5' Sloped Facade

FS87M/AA, Endwall Framing Elevation for 5' Sloped Facade

FS88M/AA, Endwall Framing Elevation for 5' Sloped Facade

FS89M/AA, Endwall Framing Elevation for 5' Sloped Facade

FS96P/AA, Endwall Framing Elevation for 5' Sloped Facade

FS97P/AA, Endwall Framing Elevation for 5' Sloped Facade

FS98P/AA, Endwall Framing Elevation for 5' Sloped Facade

FS99P/AA, Endwall Framing Elevation for 5' Sloped Facade

FV01/BB, Fastener Detail (Endwall Shown)

FV02/BB, Section Thru Facade at Sidewall

FV03/BB, Section Thru Facade at Endwall

FV06/BB, Corner Girt Connection for Vertical Facade

FV07/BB, Soffit View For Vertical Facade

FV20/AA, Typical Sidewall Framing Elevation for 4' Vertical Facade

FV23/AA, S.W. Framing Return Elevations for Vertical Frame

FV25/AA, Typical Sidewall Framing Elevation for 4' Vertical Facade

FV26/AA, Endwall Framing Elevation for 4' Vertical Facade

FV27/AA, Endwall Framing Elevation for 4' Vertical Facade

FV28/AA, Endwall Framing Elevation for 4' Vertical Facade

FV29/AA, Endwall Framing Elevation for 4' Vertical Facade

FV30P/AA, Endwall Corner Returns For 4' Vertical Facade

FV31Q/AA, Endwall Corner Returns for 4' Vertical Facade

FV32M/AA, Endwall Corner Returns for 4" Vertical Facade

FV35/AA, Diagonal Strapping Detail at Vertical Facade

FV36M/AA, Endwall Framing Elevation for 4' Vertical Facade

FV37M/AA, Endwall Framing Elevation for 4' Vertical Facade

FV38M/AA, Endwall Framing Elevation for 4' Vertical Facade

FV39M/AA, Endwall Framing Elevation for 4' Vertical Facade

FV46P/AA, Endwall Framing Elevation for 4' Vertical Facade

FV47P/AA, Endwall Framing Elevation for 4' Vertical Facade

FV48P/AA, Endwall Framing Elevation for 4' Vertical Facade

FV49P/AA, Endwall Framing Elevation for 4' Vertical Facade

FV56Q/AA, Endwall Framing Elevation for 4' Vertical Facade

FV57Q/AA, Endwall Framing Elevation for 4' Vertical Facade

FV58Q/AA, Endwall Framing Elevation for 4' Vertical Facade

FV59Q/AA, Endwall Framing Elevation for 4' Vertical Facade

FV60/AA, Typical Sidewall Framing Elevation For 5' Vertical Facade

FV63/AA, S.W. Framing Return Elevations For 5' Vertical Frame

FV65/AA, Typical Sidewall Framing Elevation for 5' Sloped Facade

FV66/AA, Endwall Framing Elevation For 5' Vertical Facade

FV67/AA, Endwall Framing Elevation For 5' Vertical Facade

FV68/AA, Endwall Framing Elevation For 5' Vertical Facade

FV69/AA, Endwall Framing Elevation For 5' Vertical Facade

FV71/BB, Fastener Detail (Endwall Shown)

FV72/BB. Section Thru 5' Facade at Sidewall

FV73/BB, Section Thru Facade at Endwall

FV76Q/AA, Endwall Framing Elevation For 5' Vertical Facade

FV77Q/AA, Endwall Framing Elevation For 5' Vertical Facade

FV78Q/AA, Endwall Framing Elevation For 5' Vertical Facade

FV79Q/AA, Endwall Framing Elevation For 5' Vertical Facade

FV80P/AA, Endwall Corner Returns For 5' Vertical Facade

FV81Q/AA, Endwall Corner Returns For 5' Vertical Facade

FV82M/AA, Endwall Corner Returns For 5' Vertical Facade

FV86/AA, Endwall Framing Elevation For 5' Vertical Facade

FV87M/AA, Endwall Framing Elevation For 5' Vertical Facade

FV88M/AA, Endwall Framing Elevation For 5' Vertical Facade

FV89M/AA, Endwall Framing Elevation For 5' Vertical Facade

FV96P/AA, Endwall Framing Elevation For 5' Vertical Facade

FV97P/AA, Endwall Framing Elevation For 5' Vertical Facade

FV98P/AA, Endwall Framing Elevation For 5' Vertical Facade

FV99P/AA, Endwall Framing Elevation For 5' Vertical Facade

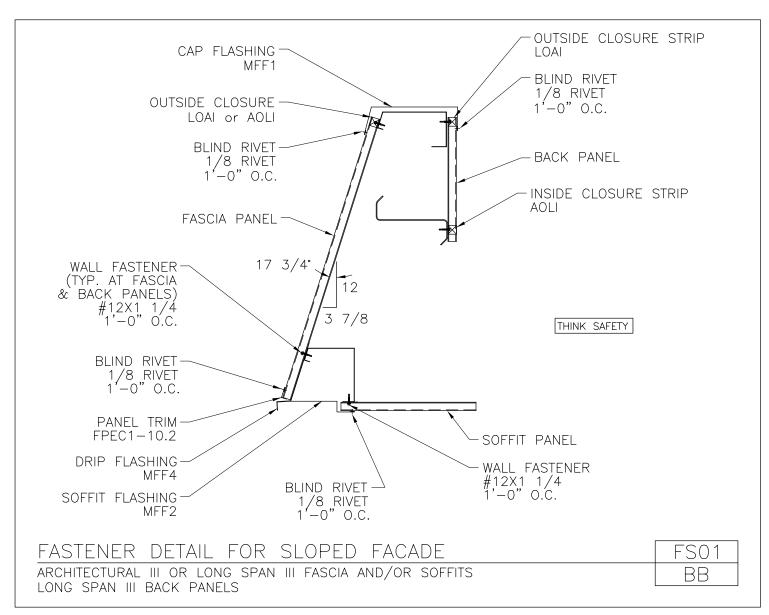
AMERICAN BUILDINGS

A NUCOR COMPANY

PRODUCT MANUAL

FACADE DETAILS

Fastener Detail for Sloped Facade
Architectural III or Long Span III Fascia and/or Soffits Long Span III Back Panels
FS01/BB



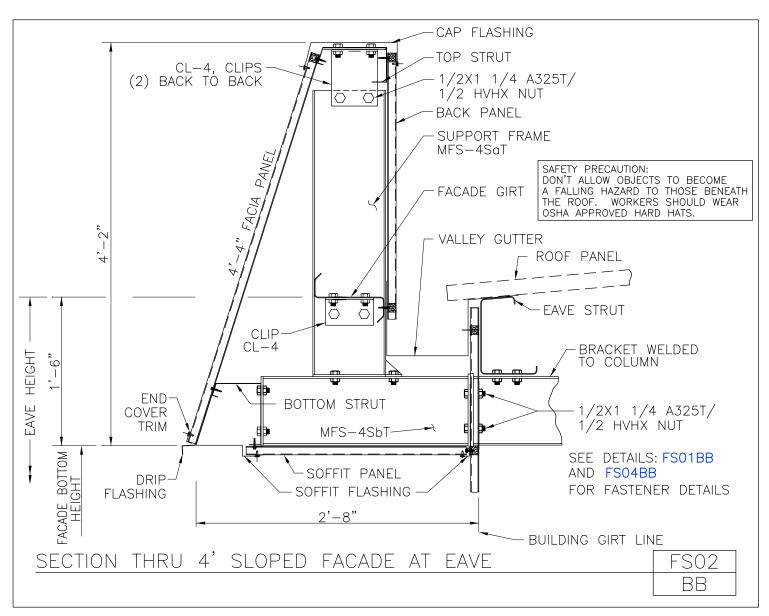
Download the DWG file by clicking here.



FACADE DETAILS

Section Through 4' Sloped Facade at Eave

FS02/BB



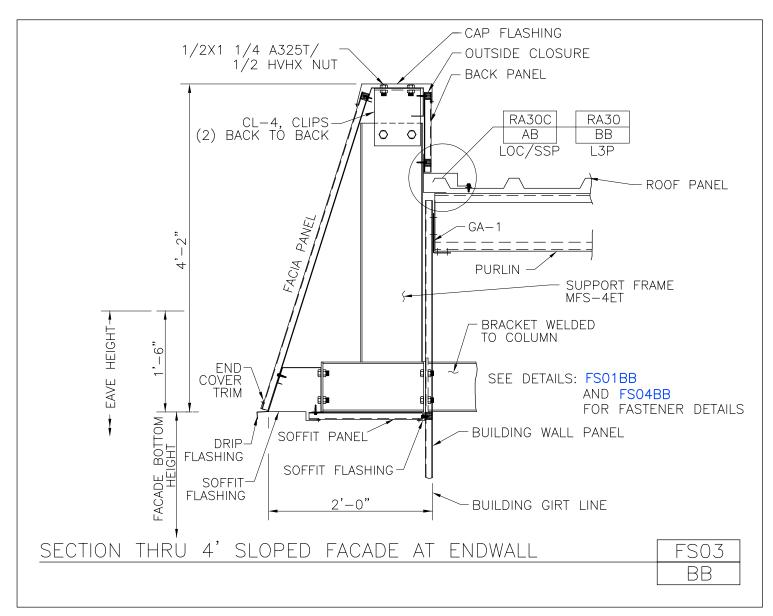
Download the DWG file by clicking here.



FACADE DETAILS

Section Thru 4' Sloped Facade at Endwall

FS03/BB



Download the DWG file by clicking here.

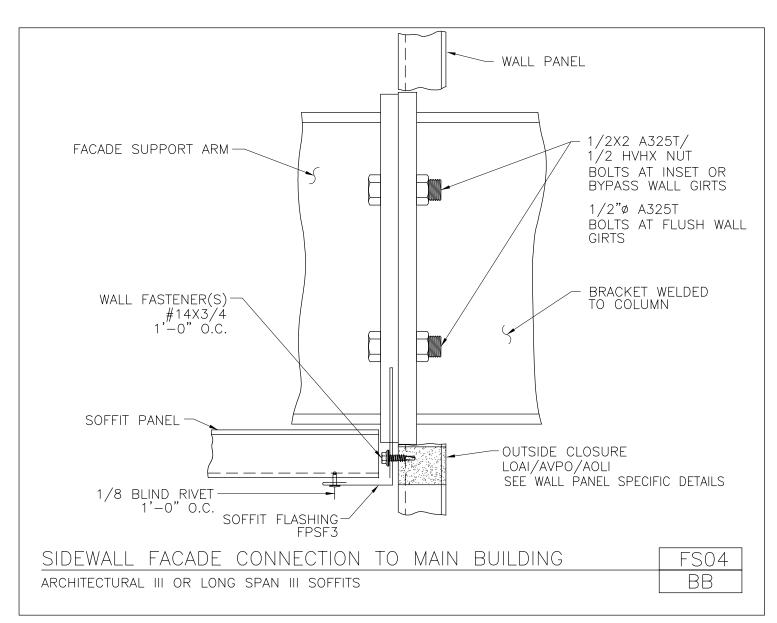
AMERICAN BUILDINGS

PRODUCT MANUAL

FACADE DETAILS

A NUCOR COMPANY

Sidewall Facade Connection to Main Building Architectural III or Long Span III Soffits FS04/BB



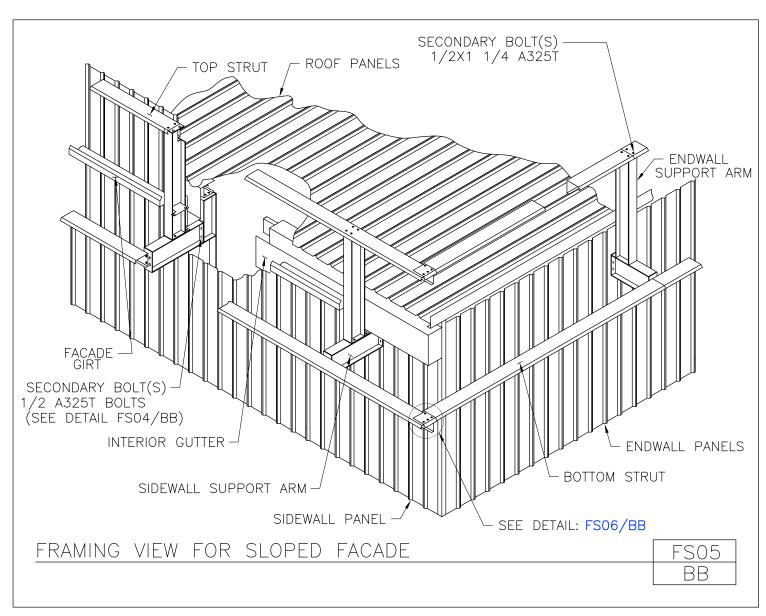
Download the DWG file by clicking here.



FACADE DETAILS

Framing View For Sloped Facade

FS05/BB



Download the DWG file by clicking here.

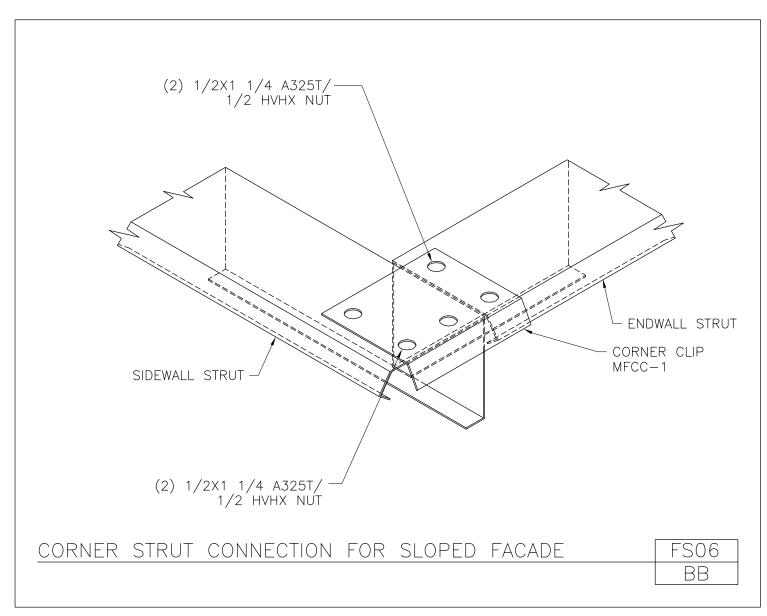


PRODUCT MANUAL FACADE DETAILS

A NUCOR COMPANY

Corner Strut Connection for Sloped Facade

FS06/BB



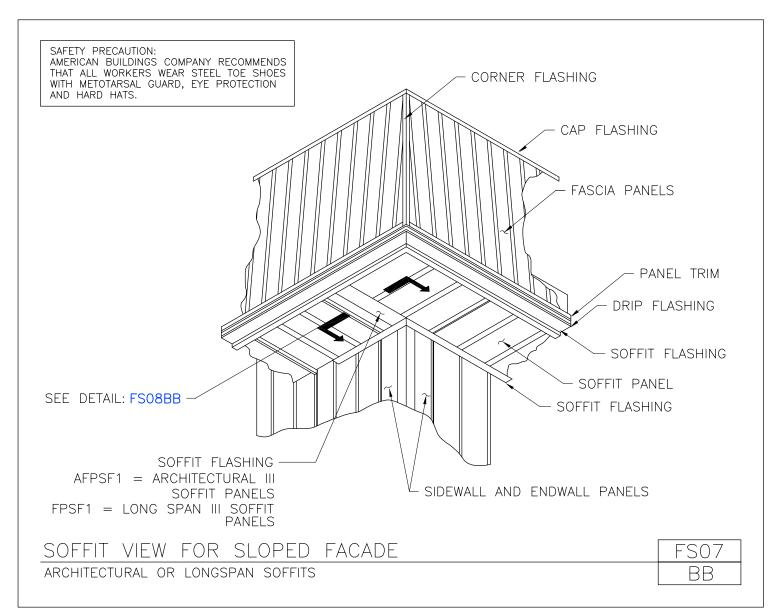
Download the DWG file by clicking here.



FACADE DETAILS

A NUCOR COMPANY

Soffit View For Sloped Facade Architectural or Long Span Soffits FS07/BB



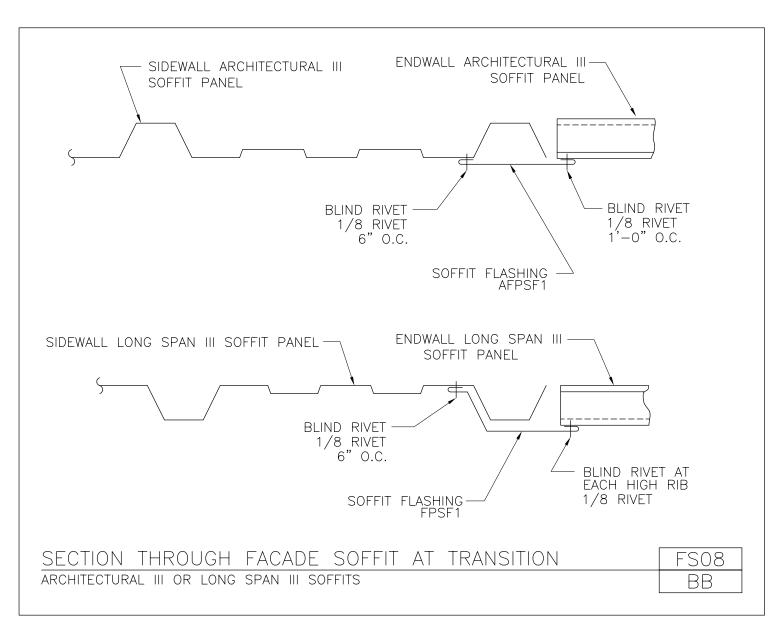
Download the DWG file by clicking here.



FACADE DETAILS

A NUCOR COMPANY

Section Through Facade Soffit at Transition Architectural III or Long Span III Soffits FS08/BB



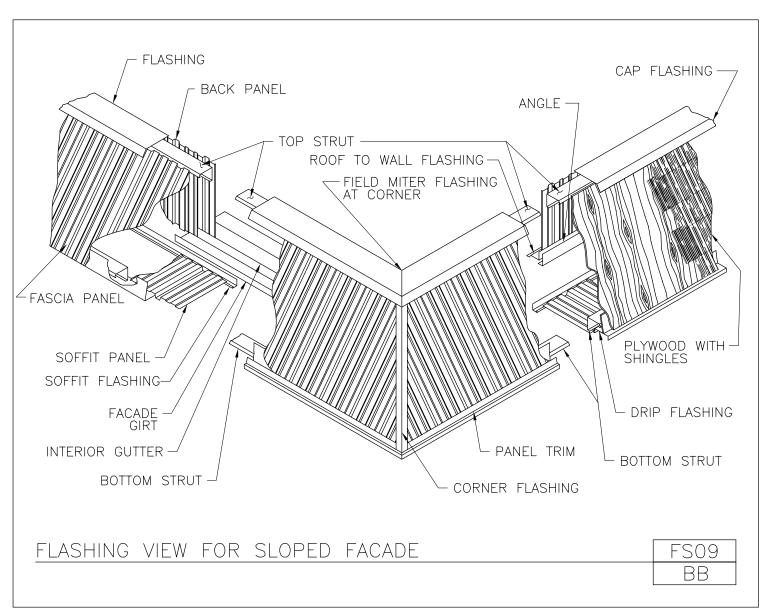
Download the DWG file by clicking here.



FACADE DETAILS

Flashing View For Sloped Facade

FS09/BB



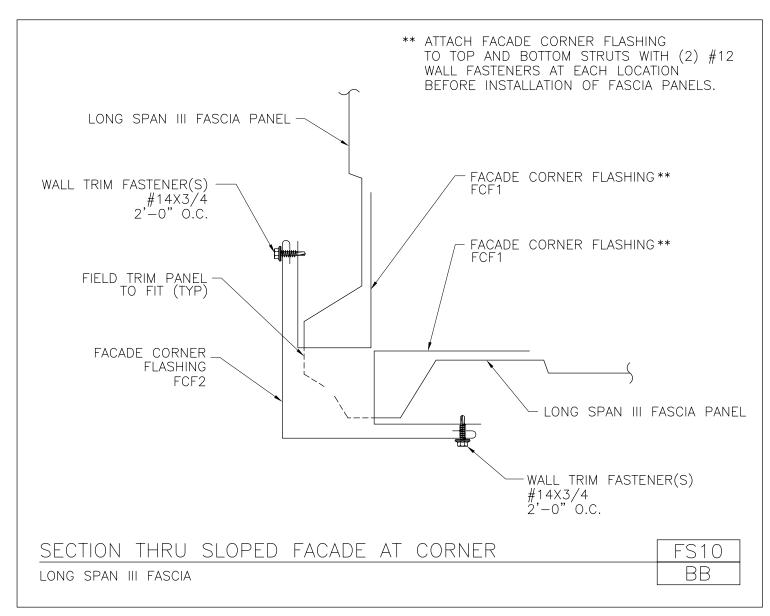
Download the DWG file by clicking here.



FACADE DETAILS

A NUCOR COMPANY

Section Thru Sloped Facade at Corner Long Span III Fascia FS10/BB



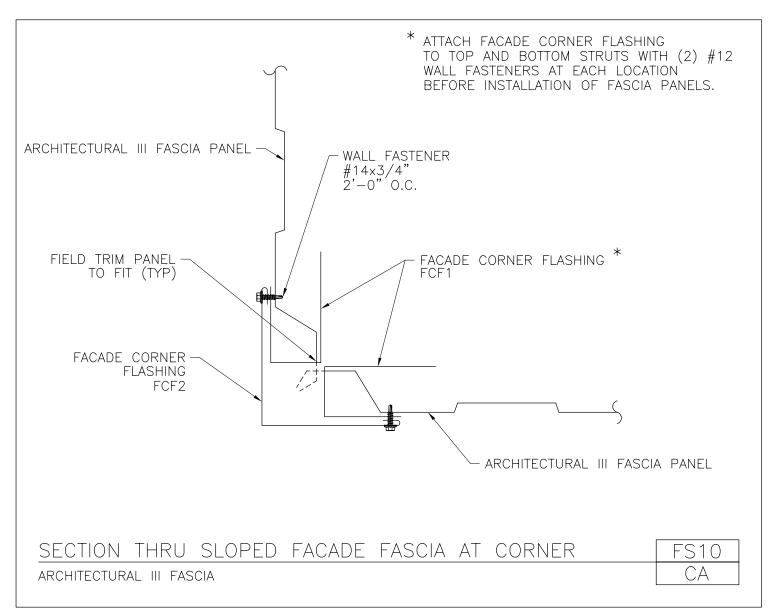
Download the DWG file by clicking here.



FACADE DETAILS

A NUCOR COMPANY

Section Thru Sloped Facade Fascia at Corner Architectural III Fascia FS10/CA



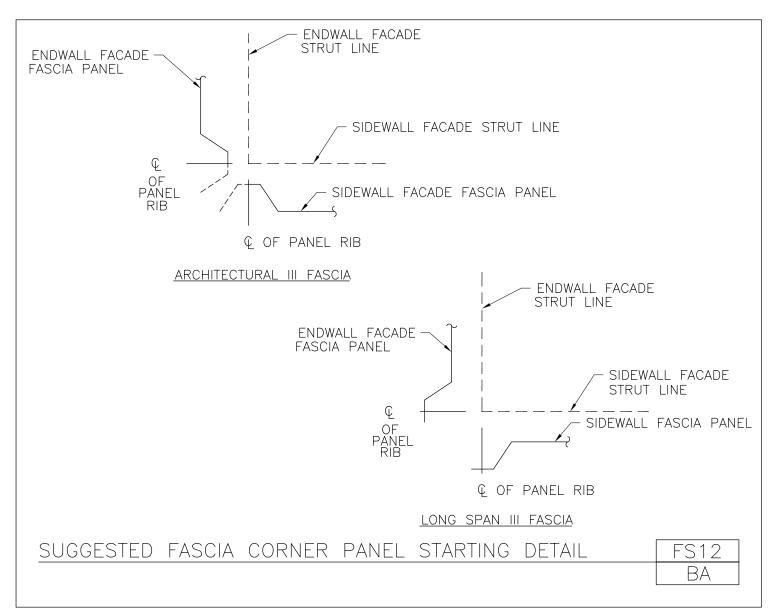
Download the DWG file by clicking here.



FACADE DETAILS

Suggested Fascia Corner Panel Starting Detail

FS12/BA



Download the DWG file by clicking here.



FACADE DETAILS

A MUCOR COMPANY

Facade General Notes

FS13/AA

- 1. ALL CONNECTIONS MADE WITH 1/2X1 1/4 A325T/ 1/2 HVHX NUT (UNLESS NOTED).
- 2. FOR PIECE MARKS OF FRAMING MEMBERS SEE SIDEWALL AND FRAMING ELEVATIONS.
- 3. FASCIA MAY BE ARCHITECTURAL III PANELS, LONG SPAN III PANELS, PLYWOOD WITH SHINGLES OR OTHER FACING, VARIOUS PLASTIC FACINGS, OR ANY OTHER SUITABLE ARRANGEMENT. BACK PANELS TO BE LONGSPAN.
- 4. TO ALIGN STRUTS, TEMPORARILY SHORE DURING ERECTION UNTIL FASCIA IS PERMANENTLY FASTENED TO STRUTS.
- 5. ALL FLASHING LAPS ARE MADE WITH BLIND RIVETS 2" O.C. CAULK LAPS AT CAP FLASHING AND ROOF TO WALL FLASHING WITH 1/4" CONTINUOUS BEAD OF CAULK.

FACADE GENERAL NOTES

FS13

ДД

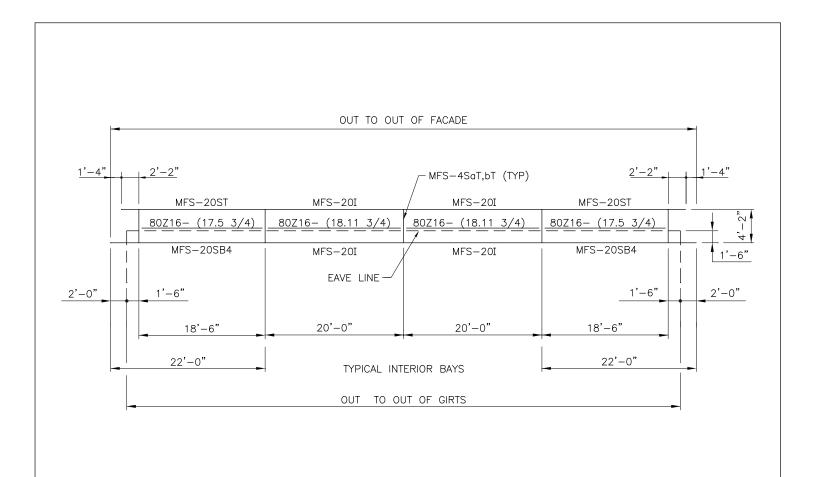
Download the DWG file by clicking here.



FACADE DETAILS

A NUCOR COMPANY

Typical Sidewall Framing Elevation for 4' Sloped Facade 20' S.W. Bays / 1'-6" Overhangs FS20/AA



TYP. SIDEWALL FRAMING ELEVATION FOR 4' SLOPED FACADE 20' S.W. BAYS / 1'-6" OVERHANGS

FS20 AA

Download the DWG file by clicking here.

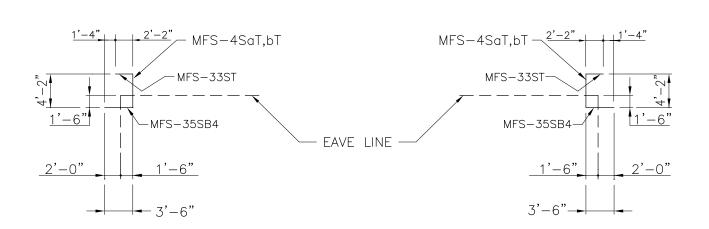
AMERICAN BUILDINGS

PRODUCT MANUAL

FACADE DETAILS

A NUCOR COMPANY

Sidewall Framing Return Elevations for 4' Sloped Facade 1'-6" Overhang FS23/AA



SIDEWALL FRAMING RETURN ELEVATIONS FOR 4' SLOPED FACADE

FS23 AA

1'-6" OVERHANG

Download the DWG file by clicking here.

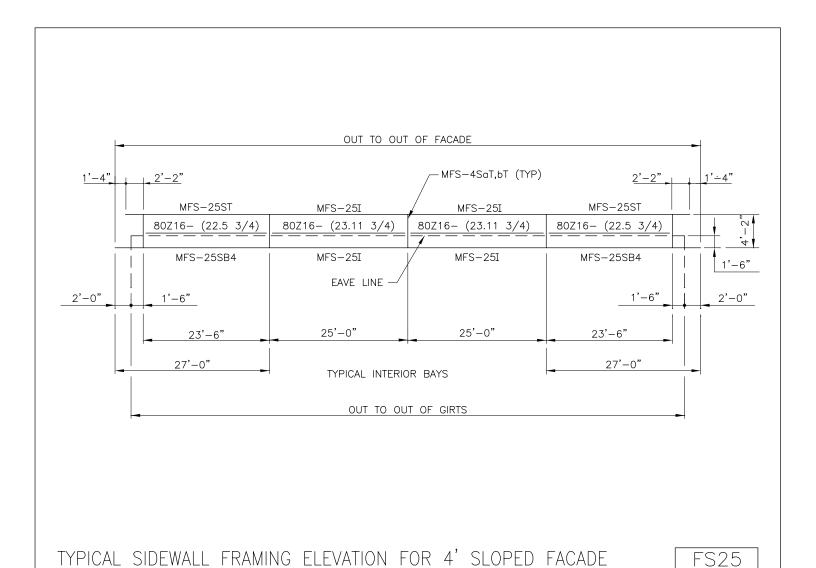


FACADE DETAILS

AA

A NUCOR COMPANY

Typical Sidewall Framing Elevation for 4' Sloped Facade 25' S.W. Bays / 1'-6" Overhangs FS25/AA



Download the DWG file by clicking here.

To Section Index

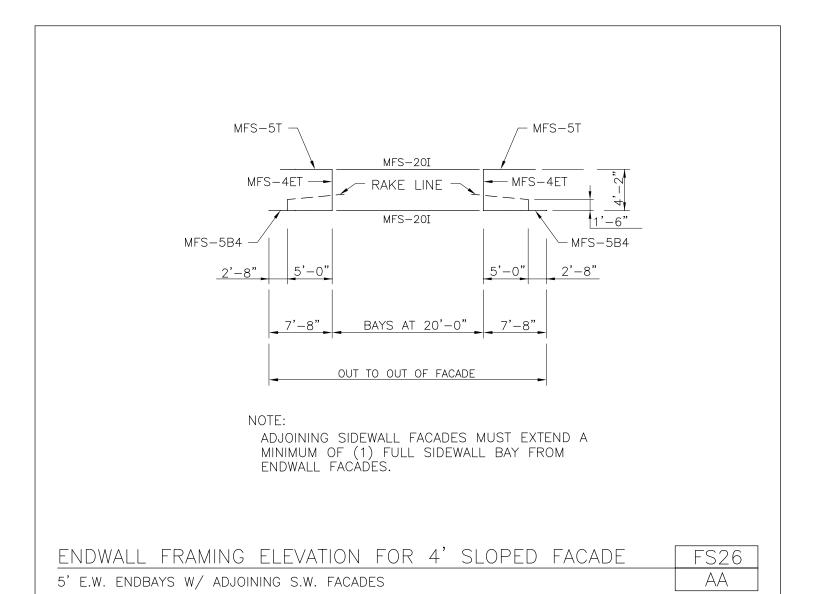
25' S.W. BAYS / 1'-6" OVERHANGS



FACADE DETAILS

A NUCOR COMPANY

Endwall Framing Elevation for 4' Sloped Facade 5' E.W. Endbays w/ Adjoining S.W. Facades FS26/AA



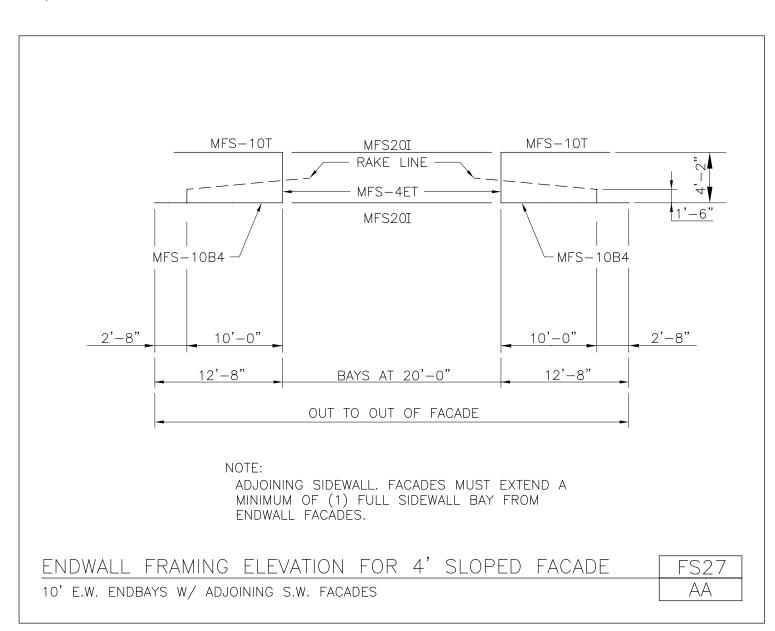
Download the DWG file by clicking here.



FACADE DETAILS

A NUCOR COMPANY

Endwall Framing Elevation for 4' Sloped Facade 10' E.W. Endbays w/ Adjoining S.W. Facades FS27/AA



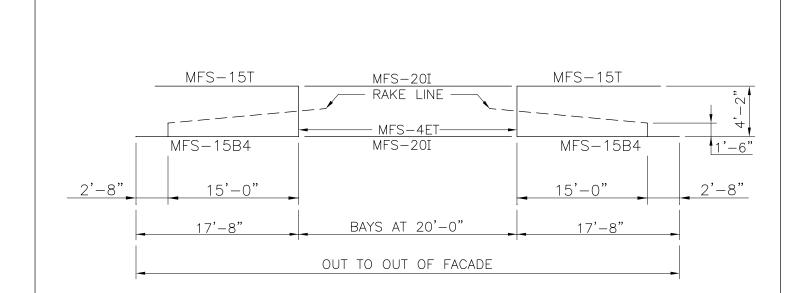
Download the DWG file by clicking here.



FACADE DETAILS

A NUCOR COMPANY

Endwall Framing Elevation for 4' Sloped Facade 15' End Bay w/ Adjoining S.W. Facades FS28/AA



NOTE:

ADJOINING SIDEWALL FACADES MUST EXTEND A MINIMUM OF (1) FULL SIDEWALL BAY FROM ENDWALL FACADES.

ENDWALL FRAMING ELE	EVATION FOR 4'	SLOPED FACADE	FS28
15' END BAY W/ADJOINING S.W	. FACADES		AA

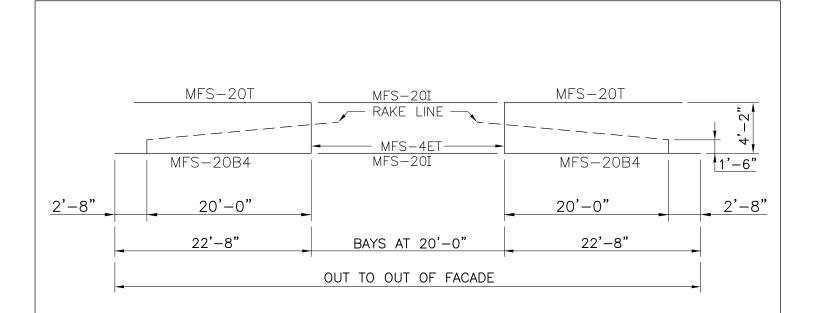
Download the DWG file by clicking here.



FACADE DETAILS

A NUCOR COMPANY

Endwall Framing Elevation for 4' Sloped Facade 20' E.W. Endbays w/ Adjoining S.W. Facades FS29/AA



NOTE:

ADJOINING S.W. FACADES MUST EXTEND A MINIMUM OF 1 FULL S.W. BAY FROM E.W. FACADES.

ENDWALL FRAMING	ELEVATION FOR	4' SLOPED	FACADE	FS29
20' E.W. ENDBAYS W/ ADJ	DINING S.W. FACADES			AA

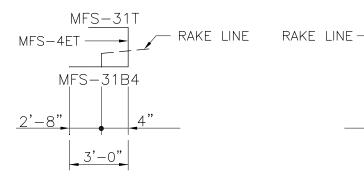
Download the DWG file by clicking here.

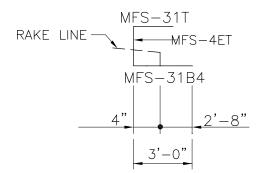


FACADE DETAILS

A NUCOR COMPANY

Endwall Corner Returns for 4' Sloped Facade Flush S.W. Girts FS30P/AA





ENDWALL CORNER RETURNS FOR 4' SLOPED FACADE

FS30P

FLUSH S.W. GIRTS

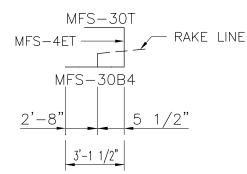
Download the DWG file by clicking here.

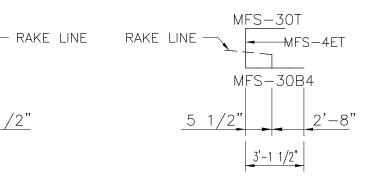


FACADE DETAILS

A NUCOR COMPANY

Endwall Corner Returns for 4' Sloped Facade Inset S.W. Girts FS31Q/AA





ENDWALL CORNER RETURNS FOR 4' SLOPED FACADE

FS31Q AA

INSET S.W. GIRTS

Download the DWG file by clicking here.

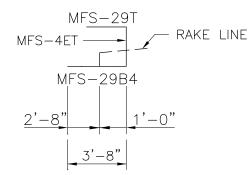
AMERICAN BUILDINGS

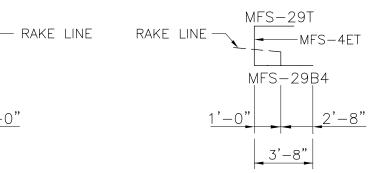
PRODUCT MANUAL

FACADE DETAILS

A NUCOR COMPANY

Endwall Corner Returns for 4' Sloped Facade 8" By-Pass S.W. Girts FS32M/AA





ENDWALL CORNER RETURNS FOR 4' SLOPED FACADE 8" BY-PASS S.W. GIRTS

FS32M AA

Download the DWG file by clicking here.

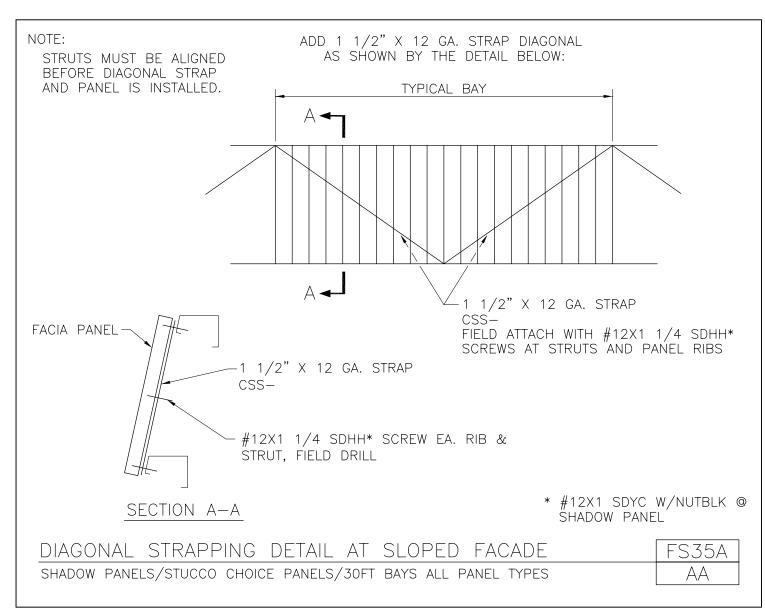
AMERICAN BUILDINGS

PRODUCT MANUAL

FACADE DETAILS

A NUCOR COMPANY

Diagonal Strapping Detail at Sloped Facade Shadow Panels/Stucco Choice Panels/ 30FT Bays All Panel Types FS35A/AA



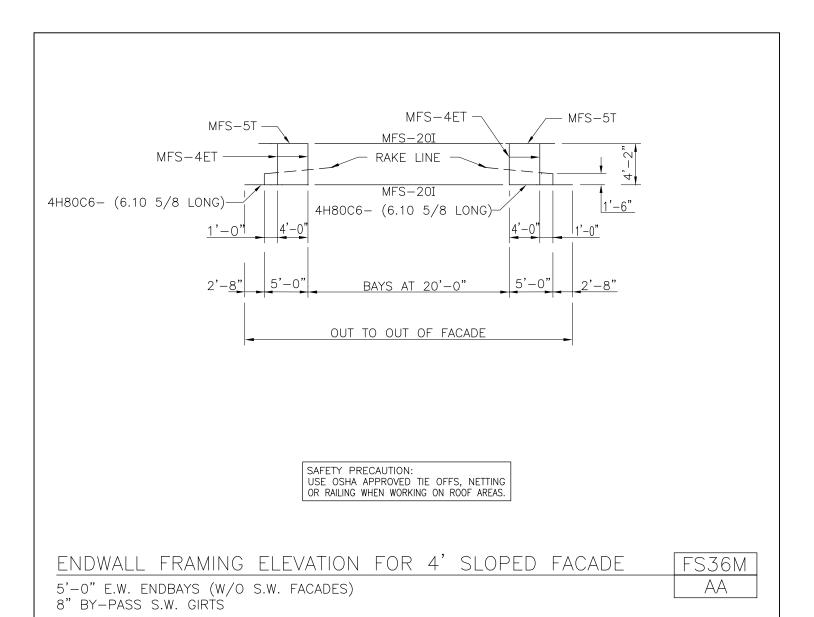
Download the DWG file by clicking here.



FACADE DETAILS

A NUCOR COMPANY

Endwall Framing Elevation For 4' Sloped Facade 5'-0" E.W. Endbays (w/o S.W. Facades) 8" By-pass S.W. Girts FS36M/AA



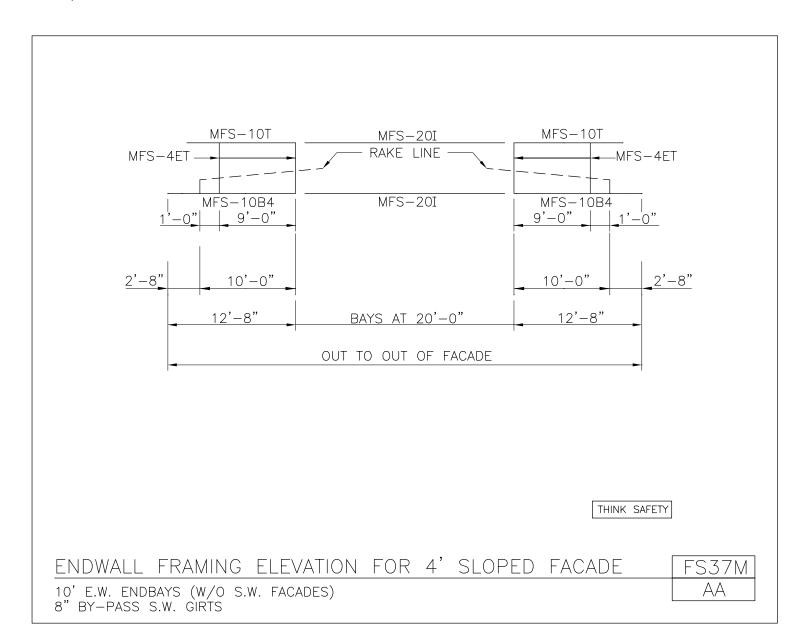
Download the DWG file by clicking here.



FACADE DETAILS

A NUCOR COMPANY

Endwall Framing Elevation for 4' Sloped Facade 10' E.W. Endbays (w/o S.W. Facades) 8" By-pass S.W. Girts FS37M/AA



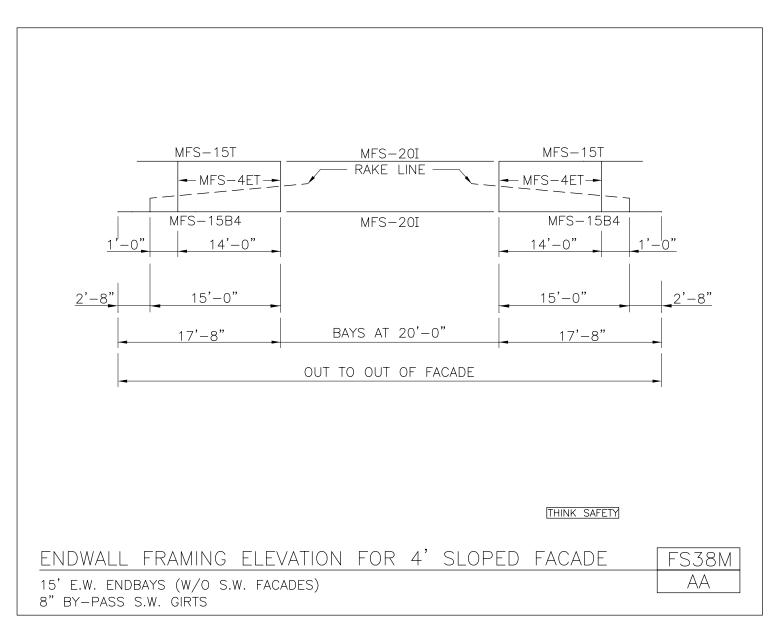
Download the DWG file by clicking here.



FACADE DETAILS

A NUCOR COMPANY

Endwall Framing Elevation For 4' Sloped Facade 15' E.W. Endbays (w/o S.W. Facades) 8" By-pass S.W. Girts FS38M/AA

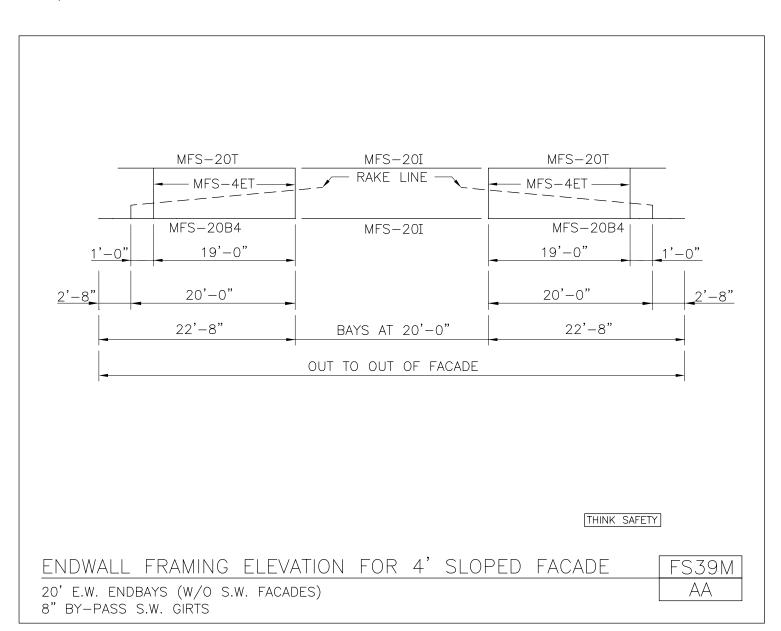


Download the DWG file by clicking here.



FACADE DETAILS

Endwall Framing Elevation For 4' Sloped Facade 20' E.W. Endbays (w/o S.W. Facades) 8" By-pass S.W. Girts) FS39M/AA



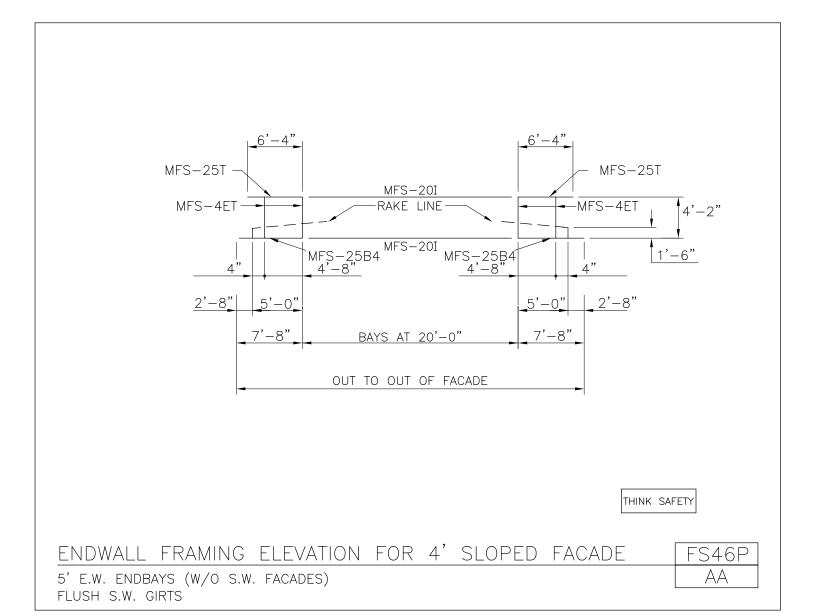
Download the DWG file by clicking here.



FACADE DETAILS

A NUCOR COMPANY

Endwall Framing Elevation For 4' Sloped Facade 5' E.W. Endbays (w/o S.W.Facades) Flush S.W. Girts FS46P/AA



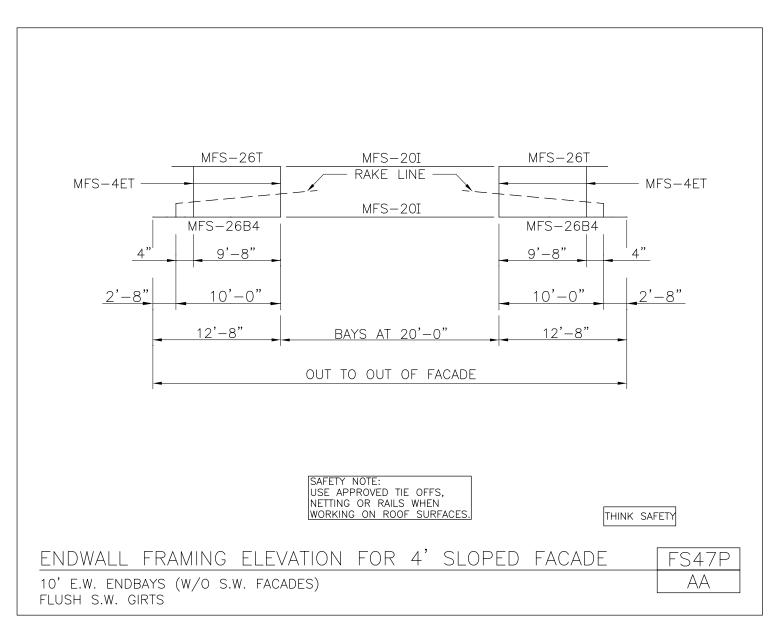
Download the DWG file by clicking here.



FACADE DETAILS

A NUCOR COMPANY

Endwall Framing Elevation For 4' Sloped Facade 10' E.W. Endbays (w/o S.W. Facades) Flush S.W. Girts FS47P/AA



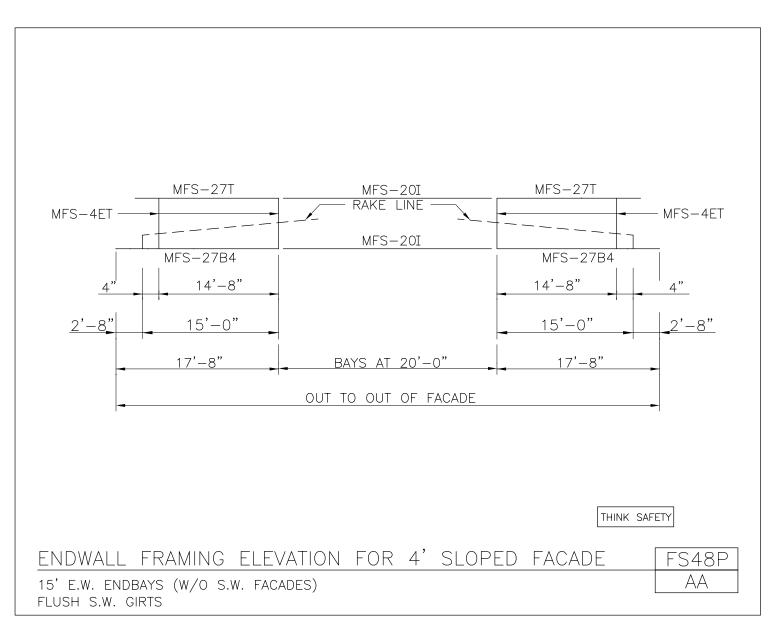
Download the DWG file by clicking here.



FACADE DETAILS

A NUCOR COMPANY

Endwall Framing Elevation For 4' Sloped Facade 15' E.W. Endbays (w/o S.W. Facades) Flush S.W. Girts FS48P/AA



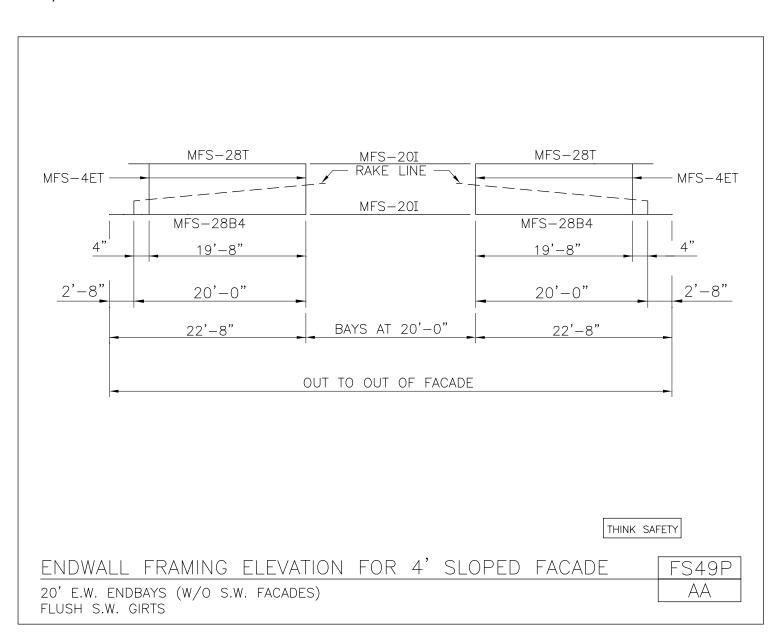
Download the DWG file by clicking here.



FACADE DETAILS

A NUCOR COMPANY

Endwall Framing Elevation For 4' Sloped Facade 20' E.W. Endbays (w/o S.W. Facades) Flush S.W. Girts FS49P/AA



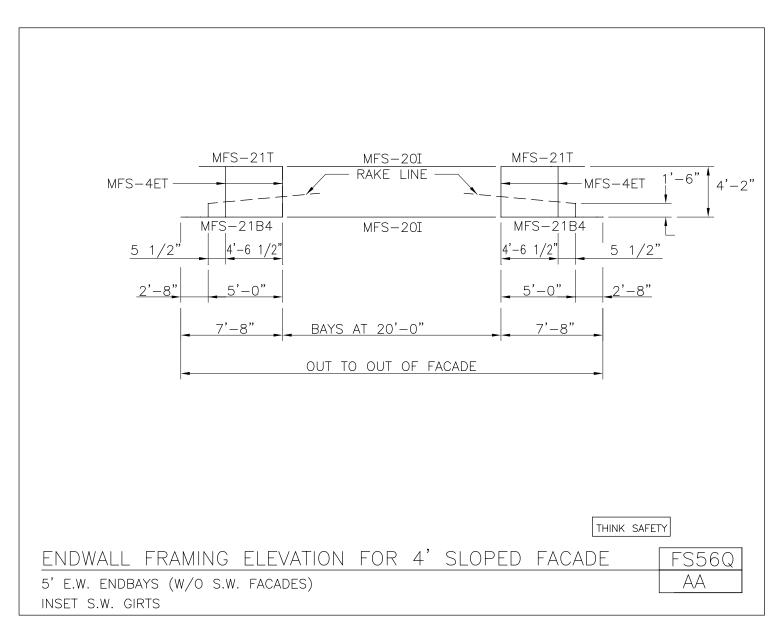
Download the DWG file by clicking here.



FACADE DETAILS

A NUCOR COMPANY

Endwall Framing Elevation For 4' Sloped Facade 5' E.W. Endbays (w/o S.W. Facades) Inset S.W. Girts FS56Q/AA



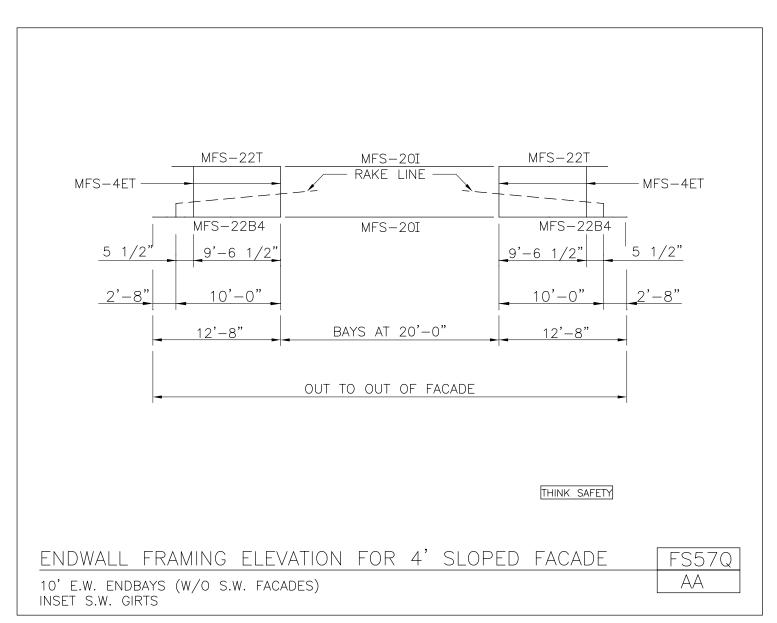
Download the DWG file by clicking here.



FACADE DETAILS

A NUCOR COMPANY

Endwall Framing Elevation For 4' Sloped Facade 10' E.W. Endbays (w/o S.W. Facades) Inset S.W. Girts FS57Q/AA



Download the DWG file by clicking here.

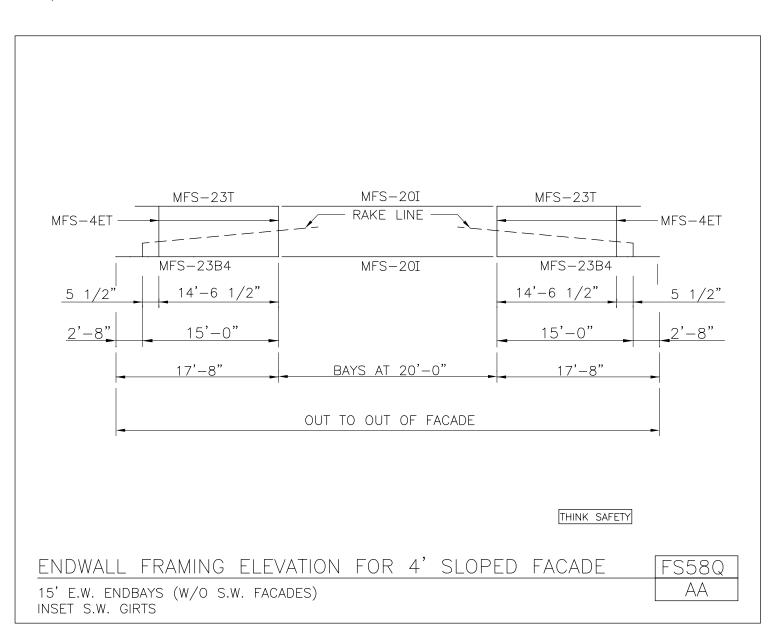


FACADE DETAILS

Endwall Framing Elevation For 4' Sloped Facade

15' E.W. Endbays (w/o S.W. Facades) Inset S.W. Girts

FS58Q/AA



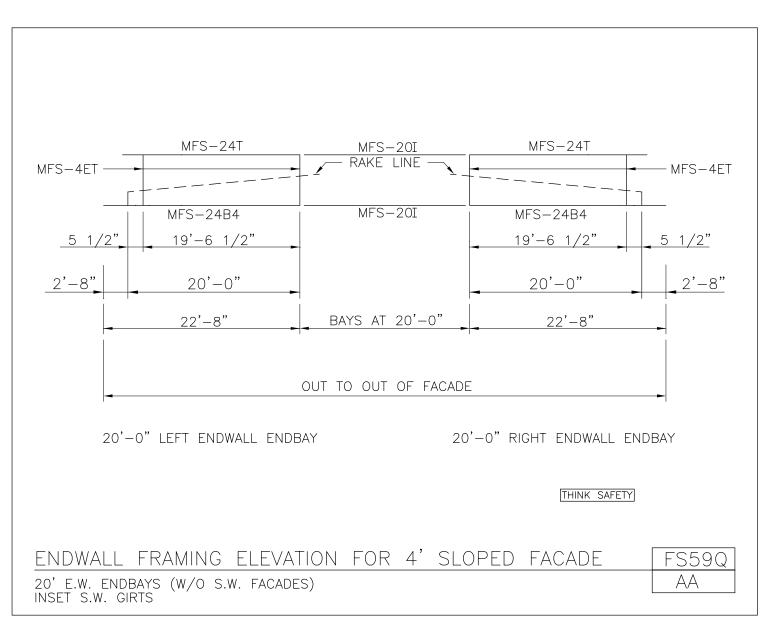
Download the DWG file by clicking here.



FACADE DETAILS

ATTOCOMPANY

Endwall Framing Elevation For 4' Sloped Facade 20' E.W. Endbays (w/o S.W. Facades) Inset S.W. Girts FS59Q/AA



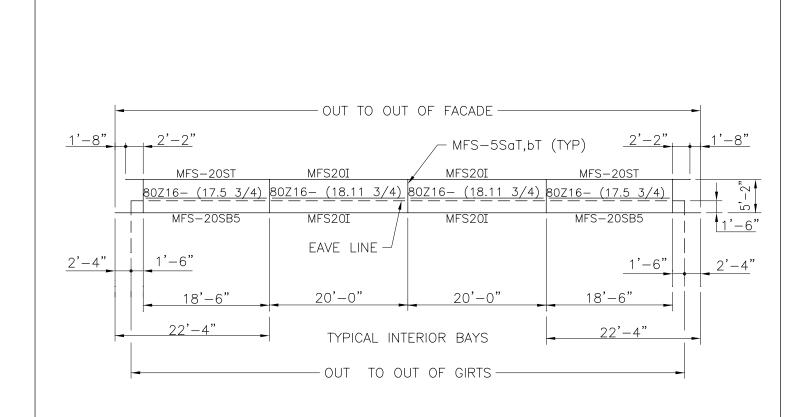
Download the DWG file by clicking here.

PRODUCT MANUAL

FACADE DETAILS

A NUCOR COMPANY

Typical Sidewall Framing Elevation for 5' Sloped Facade 20' S.W. Bays / 1'-6" Overhangs FS60/AA



TYP. SIDEWALL FRAMING ELEVATION FOR 5' SLOPED FACADE FS60
20' S.W. BAYS / 1'-6" OVERHANGS AA

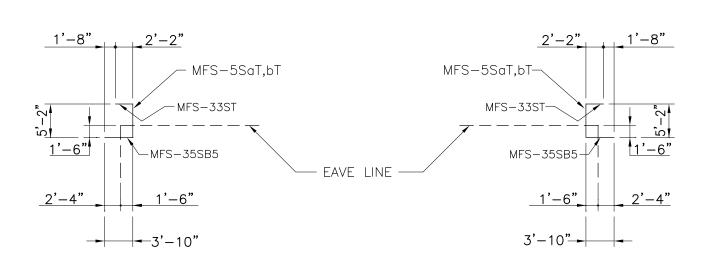
Download the DWG file by clicking here.

PRODUCT MANUAL

FACADE DETAILS

A NUCOR COMPANY

Sidewall Framing Return Elevations for 5' Sloped Facade 1'-6" Overhangs FS63/AA



SIDEWALL FRAMING RETURN ELEVATIONS FOR 5' SLOPED FACADE

1'-6" OVERHANG

FS63 AA

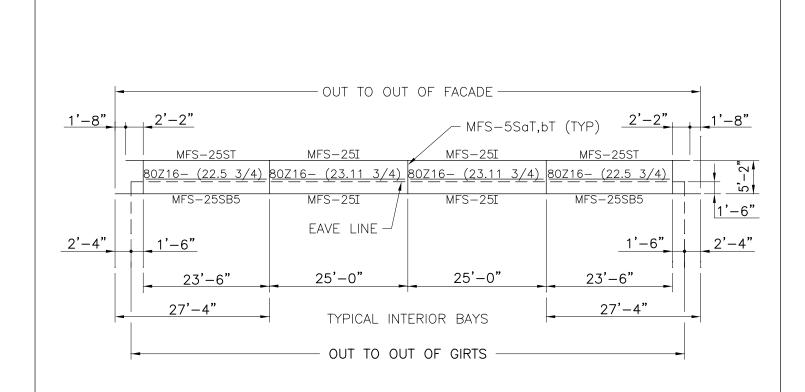
Download the DWG file by clicking here.



FACADE DETAILS

A NUCOR COMPANY

Typical Sidewall Framing Elevation for 5' Sloped Facade 25' S.W. Bays / 1'-6" Overhangs FS65/AA



TYPICAL SIDEWALL FRAMING ELEVATION FOR 5' SLOPED FACADE

25' S.W. BAYS / 1'-6" OVERHANGS

AA

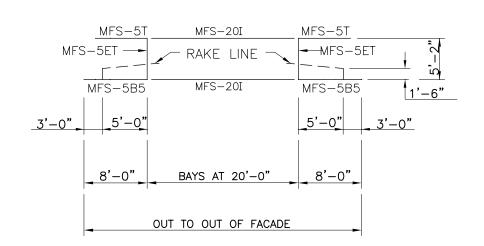
Download the DWG file by clicking here.



FACADE DETAILS

A NUCOR COMPANY

Endwall Framing Elevation for 5' Sloped Facade 5' E.W. Endbays w/ Adjoining S.W. Facades FS66/AA



NOTE:

ADJOINING IDEWALL FACADES MUST EXTEND A MINIMUM OF (1) FULL SIDEWALL BAY FROM ENDWALL FACADES.

ENDWALL FRAMING ELEVATION FOR 5' SLOPED FACADE 5' E.W. ENDBAYS W/ ADJOINING S.W. FACADES

FS66

TIS WY ADDON'THOU S.W. TACADES

AA

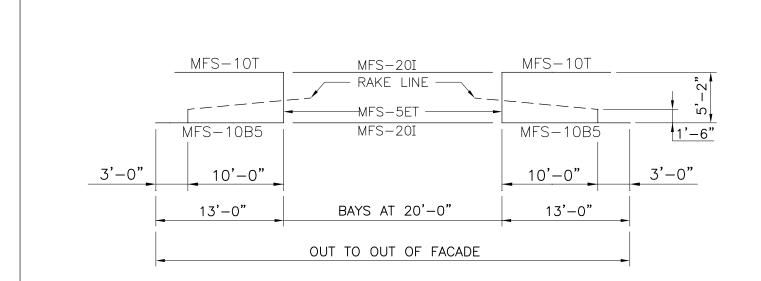
Download the DWG file by clicking here.



FACADE DETAILS

A NUCOR COMPANY

Endwall Framing Elevation for 5' Sloped Facade 10' E.W. Endbays w/ Adjoining S.W. Facades FS67/AA



NOTE:

ADJOINING S.W. FACADES MUST EXTEND A MINIMUM OF 1 FULL S.W. BAY FROM E.W. FACADES.

ENDWALL FRAMING ELEVATION FOR 5' SLOPED FACADE

FS67

10' E.W. ENDBAYS W/ ADJOINING S.W. FACADES

ДД

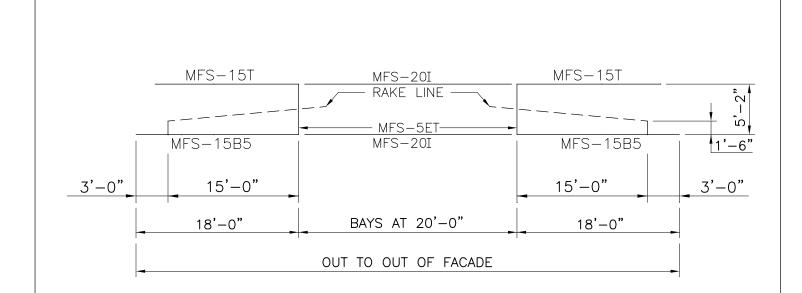
Download the DWG file by clicking here.



FACADE DETAILS

A NUCOR COMPANY

Endwall Framing Elevation for 5' Sloped Facade 15' Endbay w/ Adjoining S.W. Facades FS68/AA



NOTE:

ADJOINING SIDEWALL. FACADES MUST EXTEND A MINIMUM OF (1) FULL SIDEWALL BAY FROM ENDWALL FACADES.

ENDWALL FRAMING ELEVATION F	FOR 5' SLOPED FACADE	FS68
15' END BAY W/ADJOINING S.W. FACADES		AA

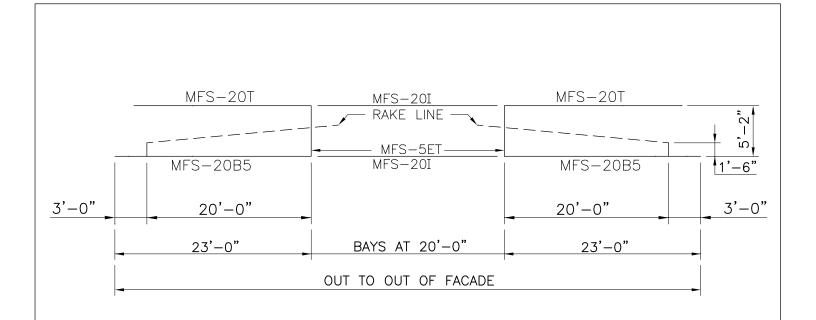
Download the DWG file by clicking here.



FACADE DETAILS

A NUCOR COMPANY

Endwall Framing Elevation for 5' Sloped Facade 20' E.W. Endbays w/ Adjoining S.W. Facades FS69/AA



NOTE:

ADJOINING SIDEWALL. FACADES MUST EXTEND A MINIMUM OF (1) FULL SIDEWALL BAY FROM ENDWALL FACADES.

ENDWALL FRAMING ELEVATION FOR 5' SLOPED FACADE FS69
20' E.W. ENDBAYS W/ ADJOINING S.W. FACADES AA

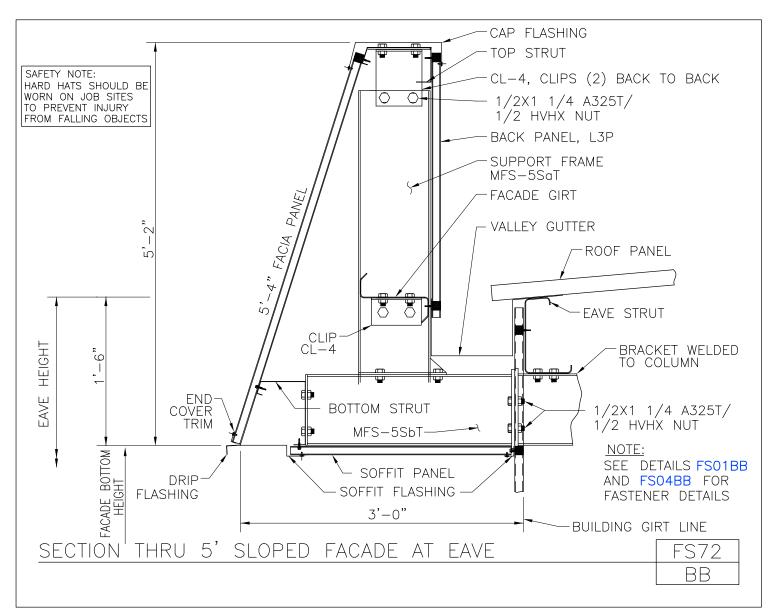
Download the DWG file by clicking here.



FACADE DETAILS

Section Thru 5' Sloped Facade at Eave

FS72/BB



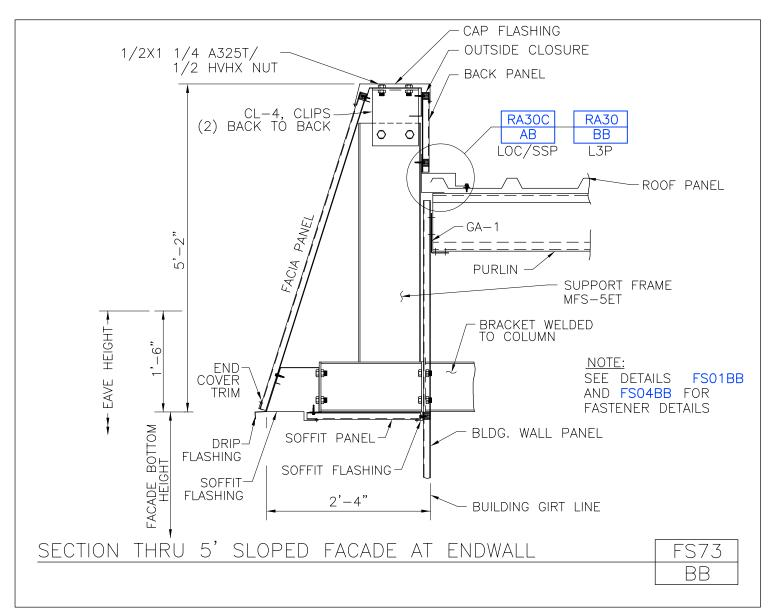
Download the DWG file by clicking here.



FACADE DETAILS

Section Thru 5' Sloped Facade at Endwall

FS73/BB



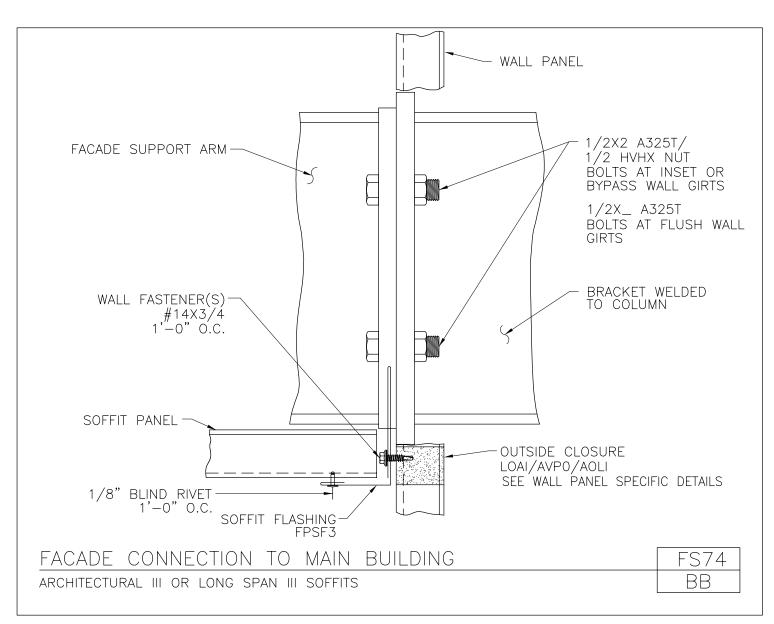
Download the DWG file by clicking here.



FACADE DETAILS

A NUCOR COMPANY

Facade Connection to Main Building Architectural III or Long Span III Soffits FS74/BB



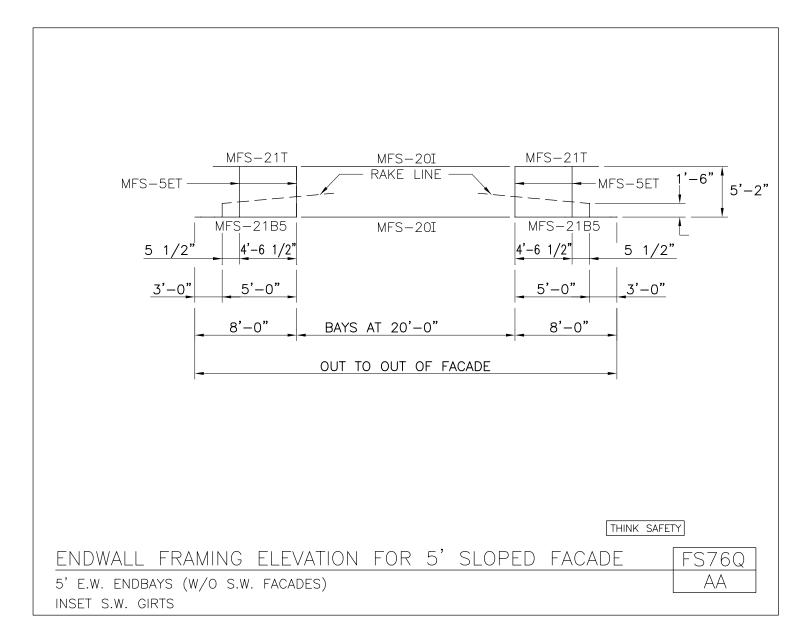
Download the DWG file by clicking here.



FACADE DETAILS

A NUCOR COMPANY

Endwall Framing Elevation for 5' Sloped Facade 5' E.W. Endbays (w/o S.W. Facades) Inset S.W. Girts FS76Q/AA



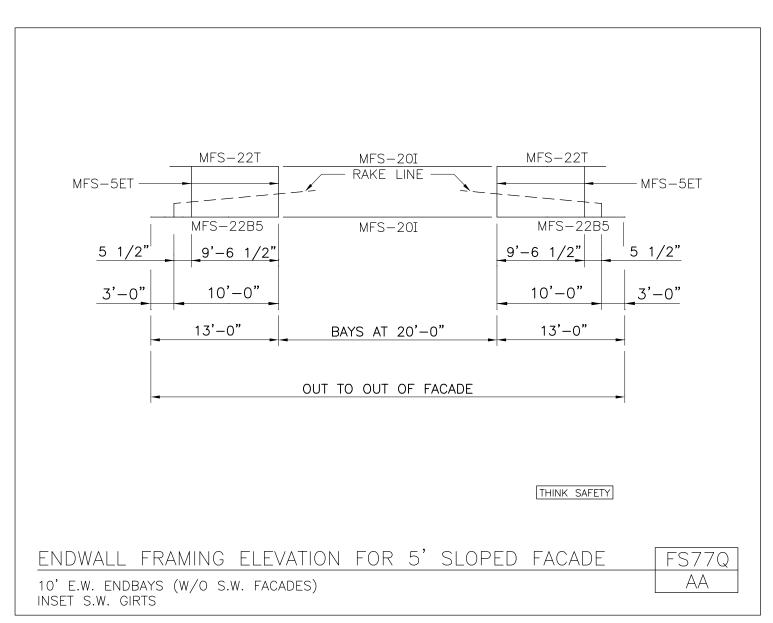
Download the DWG file by clicking here.



FACADE DETAILS

A NUCOR COMPANY

Endwall Framing Elevation for 5' Sloped Facade 10' E.W. Endbays (w/o S.W. Facades) Inset S.W. Girts FS77Q/AA



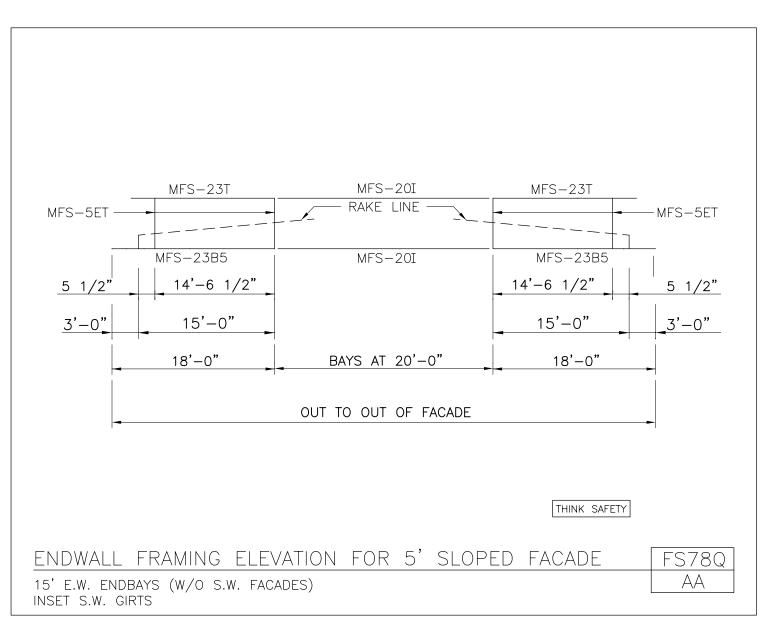
Download the DWG file by clicking here.



FACADE DETAILS

A NUCOR COMPANY

Endwall Framing Elevation for 5' Sloped Facade 15' E.W. Endbays (w/o S.W. Facades) Inset S.W. Girts FS78Q/AA



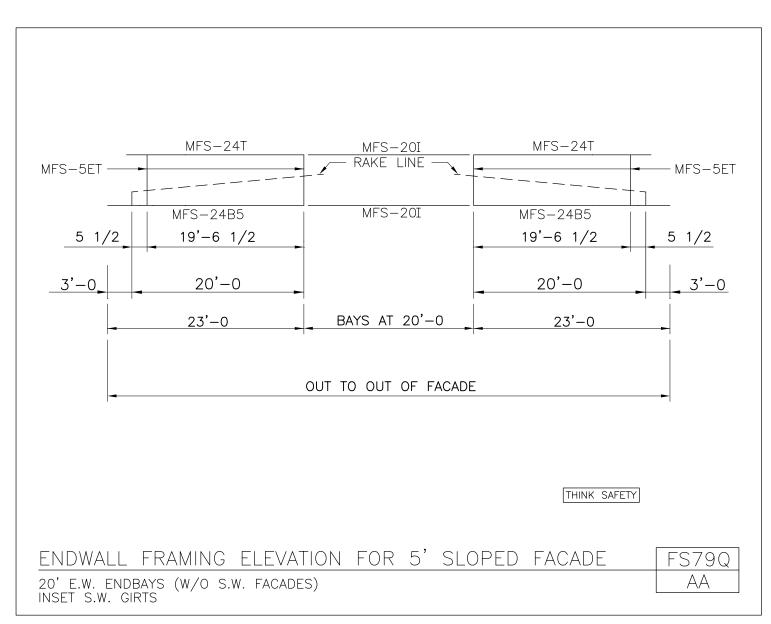
Download the DWG file by clicking here.



FACADE DETAILS

A NUCOR COMPANY

Endwall Framing Elevation for 5' Sloped Facade 20' E.W. Endbays (w/o S.W. Facades) Inset S.W. Girts FS79Q/AA



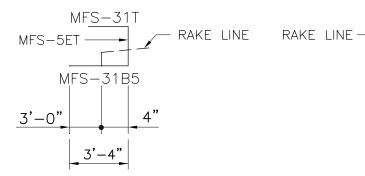
Download the DWG file by clicking here.

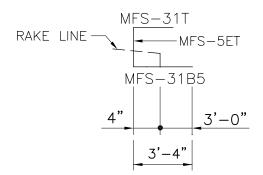
PRODUCT MANUAL

FACADE DETAILS

A NUCOR COMPANY

Endwall Corner Returns for 5' Sloped Facade Flush S.W. Girts FS80P/AA





ENDWALL CORNER RETURNS FOR 5' SLOPED FACADE

FS80P AA

FLUSH S.W. GIRTS

Download the DWG file by clicking here.



FACADE DETAILS

A NUCOR COMPANY

Endwall Corner Returns for 5' Sloped Facade Inset S.W. Girts FS81Q/AA



ENDWALL CORNER RETURNS FOR 5' SLOPED FACADE

FS81Q AA

INSET S.W. GIRTS

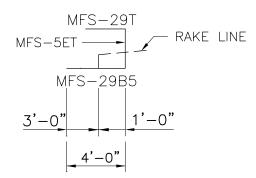
Download the DWG file by clicking here.

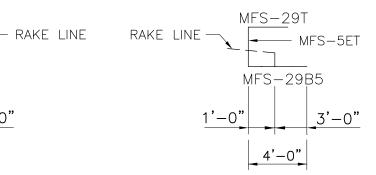
PRODUCT MANUAL

FACADE DETAILS

A NUCOR COMPANY

Endwall Corner Returns for 5' Sloped Facade 8" Bypass S.W. Girts FS82M/AA





ENDWALL CORNER RETURNS FOR 5' SLOPED FACADE 8" BY-PASS S.W. GIRTS

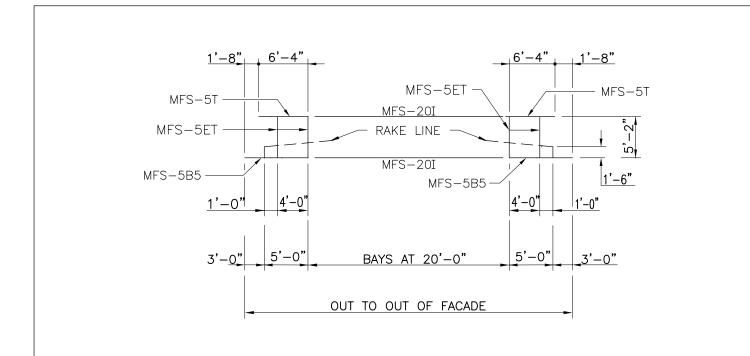
FS82M AA

Download the DWG file by clicking here.



FACADE DETAILS

Endwall Framing Elevation for 5' Sloped Facade 5'-0" E.W. Endbays (w/o S.W. Facades) 8" By-pass S.W. Girts FS86M/AA



SAFETY NOTE: USE APPROVED TIE OFFS, NETTING OR RAILS WHEN WORKING ON ROOF SURFACES

THINK SAFETY

ENDWALL FRAMING ELEVATION FOR 5' SLOPED FACADE

FS86M AA

5'-0" E.W. ENDBAYS (W/O S.W. FACADES) 8" BY-PASS S.W. GIRTS

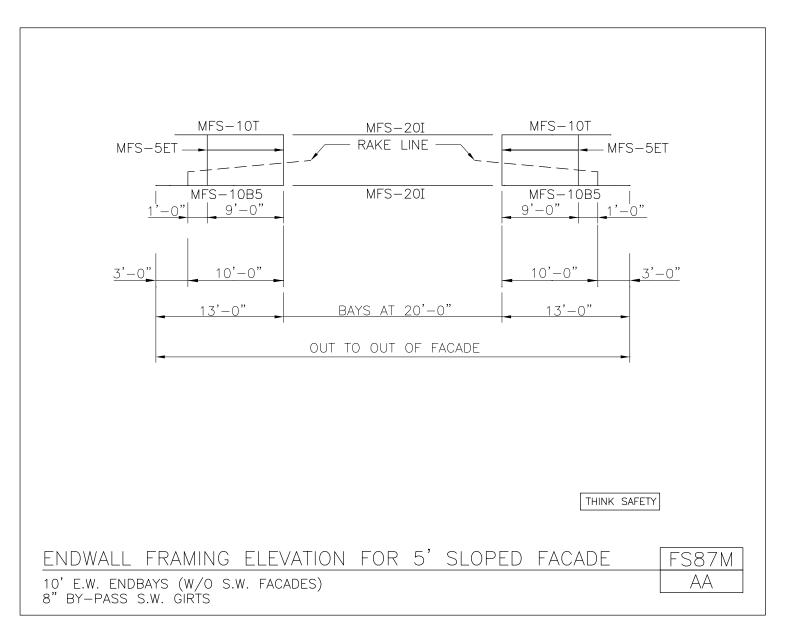
Download the DWG file by clicking here.



FACADE DETAILS

A NUCOR COMPANY

Endwall Framing Elevation for 5' Sloped Facade 10' E.W. Endbays (w/o S.W. Facades) 8" By-Pass S.W. Girts FS87M/AA



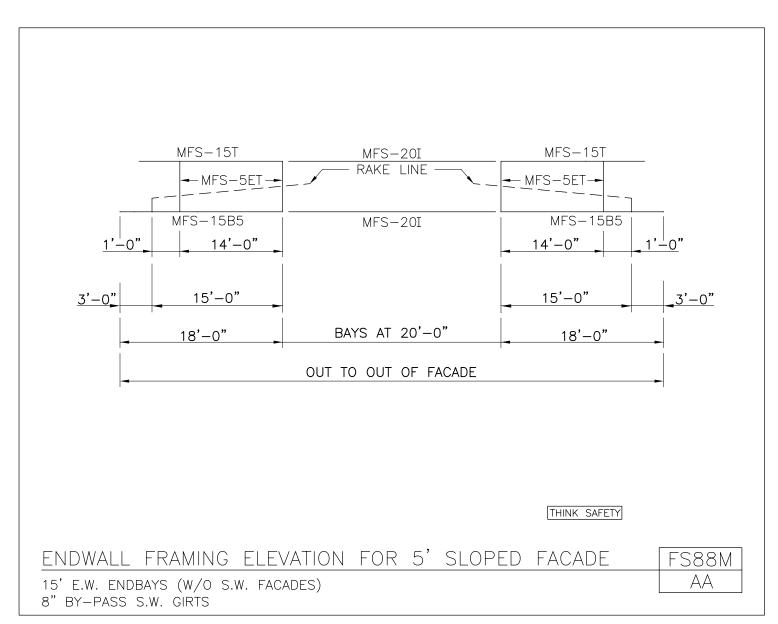
Download the DWG file by clicking here.



FACADE DETAILS

A NUCOR COMPANY

Endwall Framing Elevation for 5' Sloped Facade 15' E.W. Endbays (w/o S.W. Facades) 8" By-Pass S.W. Girts FS88M/AA



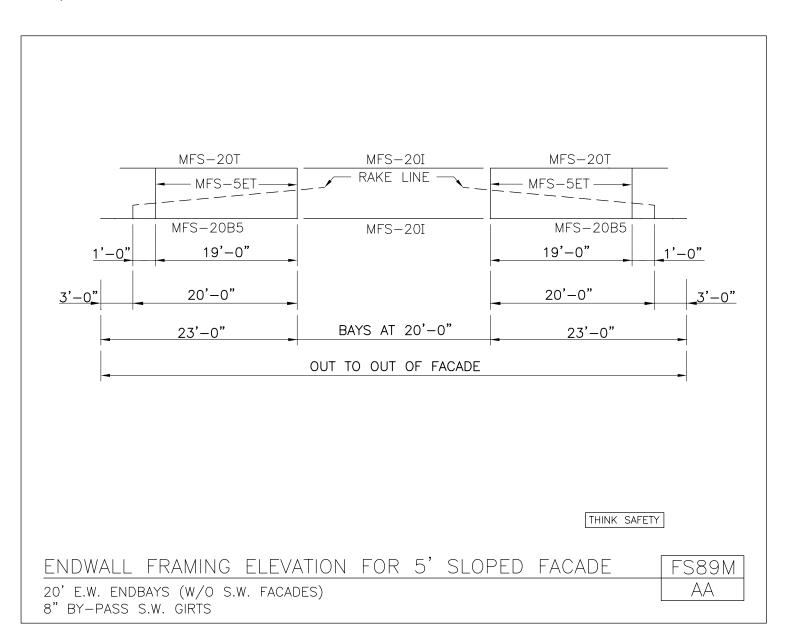
Download the DWG file by clicking here.



FACADE DETAILS

A NUCOR COMPANY

Endwall Framing Elevation for 5' Sloped Facade 20' E.W. Endbays (w/o S.W. Facades) 8" By-Pass S.W. Girts FS89M/AA



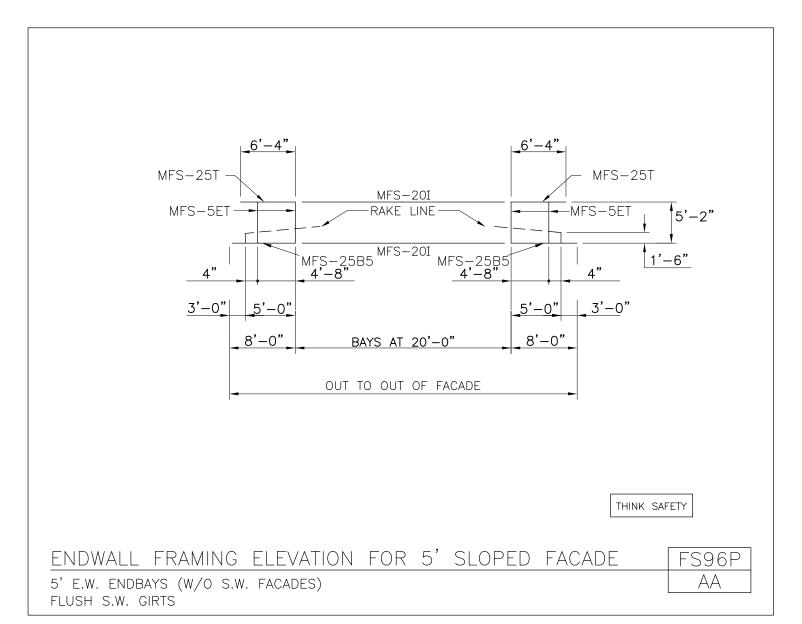
Download the DWG file by clicking here.



FACADE DETAILS

A NUCOR COMPANY

Endwall Framing Elevation for 5' Sloped Facade 5' E.W. Endbays (w/o S.W. Facades) Flush S.W. Girts FS96P/AA



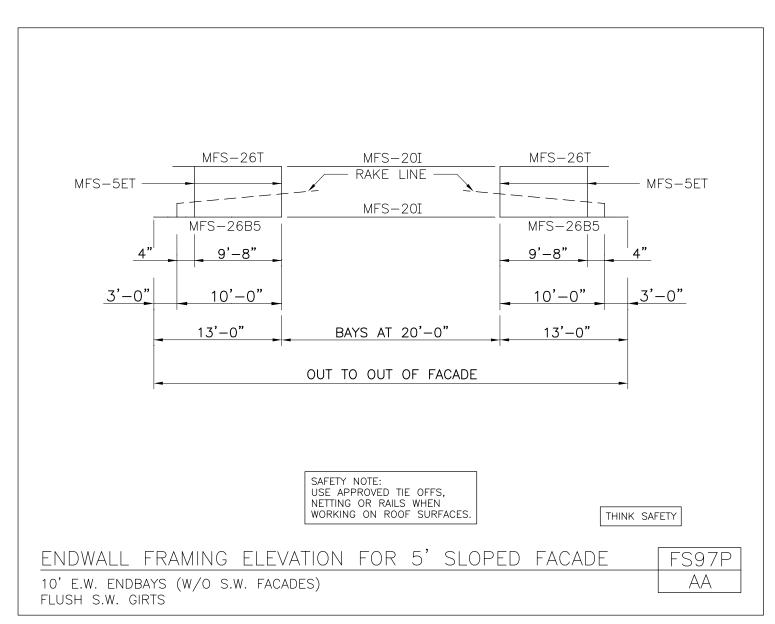
Download the DWG file by clicking here.



FACADE DETAILS

A NUCOR COMPANY

Endwall Framing Elevation for 5' Sloped Facade 10' E.W. Endbays (w/o S.W. Facades) Flush S.W. Girts FS97P/AA



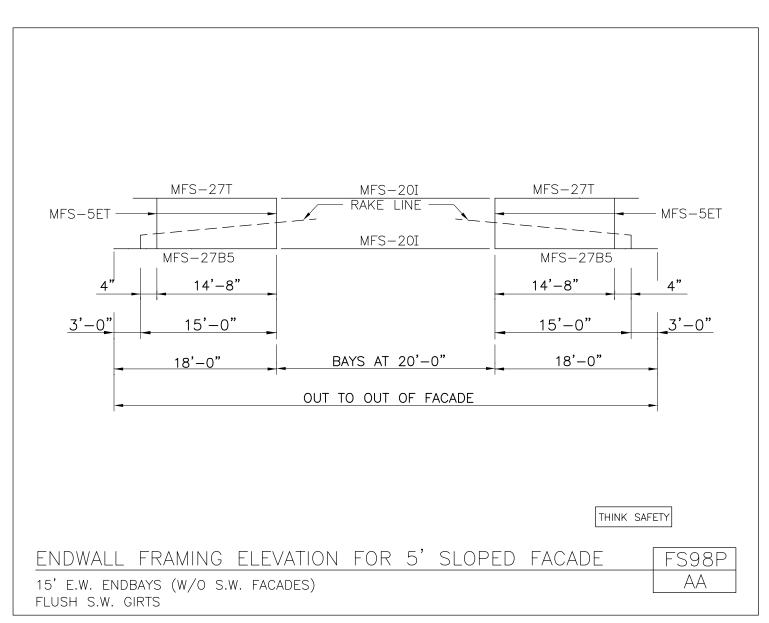
Download the DWG file by clicking here.



FACADE DETAILS

A NUCOR COMPANY

Endwall Framing Elevation for 5' Sloped Facade 15' E.W. Endbays (w/o S.W. Facades) Flush S.W. Girts FS98P/AA



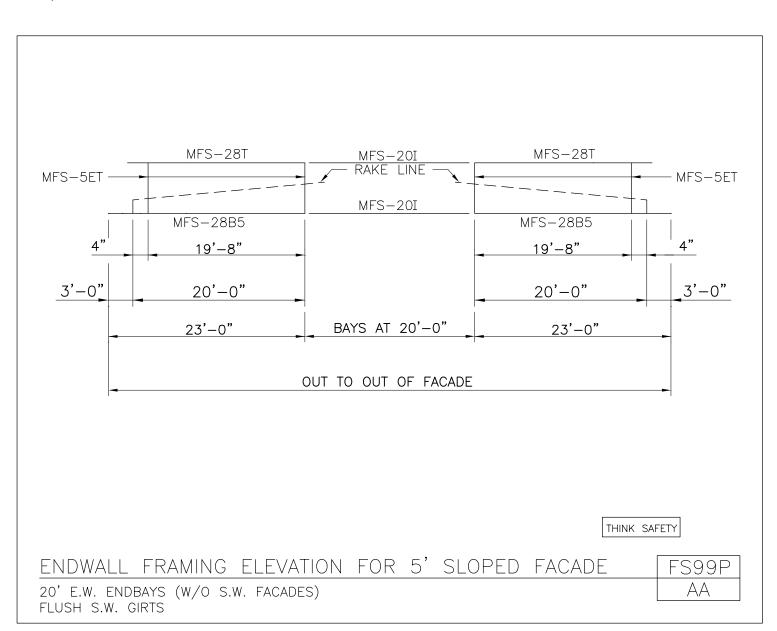
Download the DWG file by clicking here.



FACADE DETAILS

A NUCOR COMPANY

Endwall Framing Elevation for 5' Sloped Facade 20' E.W. Endbays (w/o S.W. Facades) Flush S.W. Girts FS99P/AA



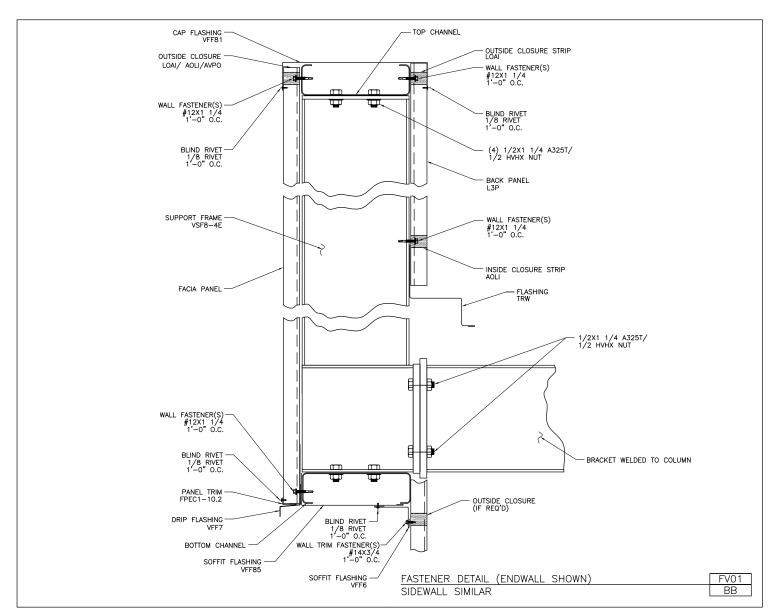
Download the DWG file by clicking here.



FACADE DETAILS

A NUCOR COMPANY

Fastener Detail (Endwall Shown) Sidewall Similar FV01/BB



Download the DWG file by clicking here.

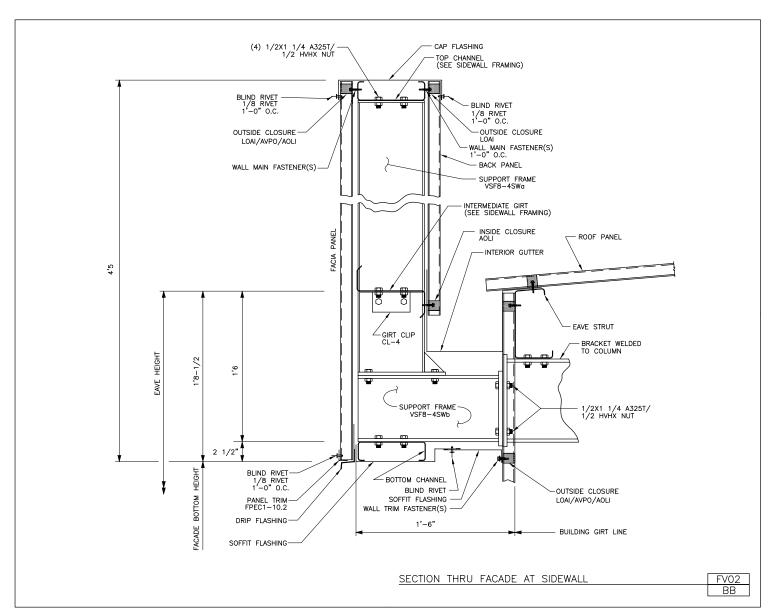


FACADE DETAILS

A NUCOR COMPANY

Section Thru Facade at Sidewall

FV02/BB



Download the DWG file by clicking here.

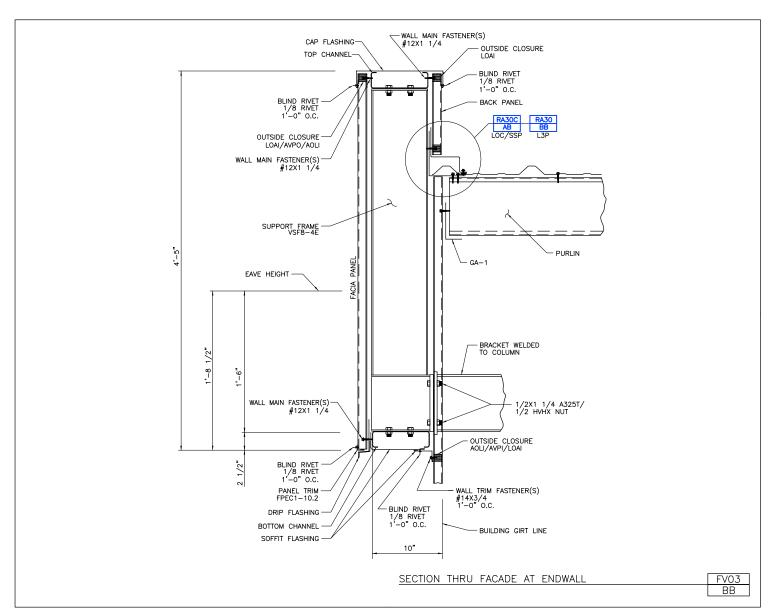


FACADE DETAILS

A NUCOR COMPANY

Section Thru Facade at Endwall

FV03/BB



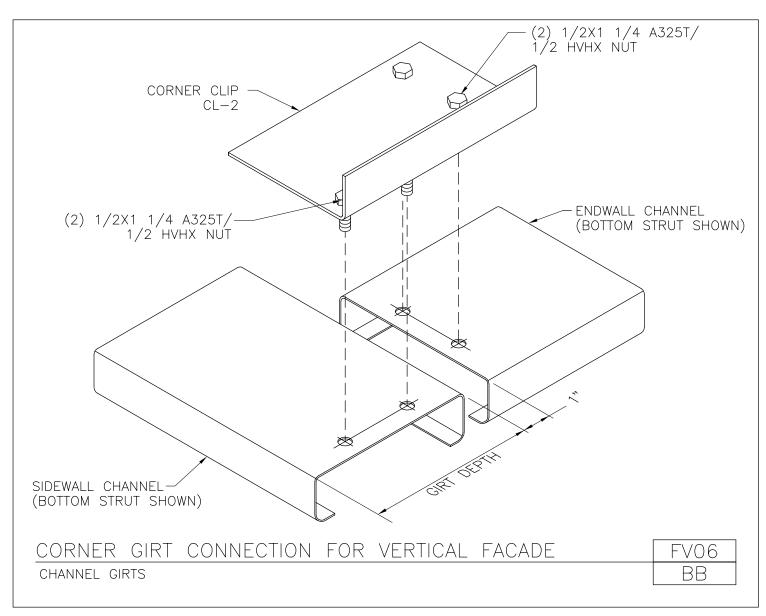
Download the DWG file by clicking here.

PRODUCT MANUAL

FACADE DETAILS

A NUCOR COMPANY

Corner Girt Connection for Vertical Facade Channel Girts FV06/BB



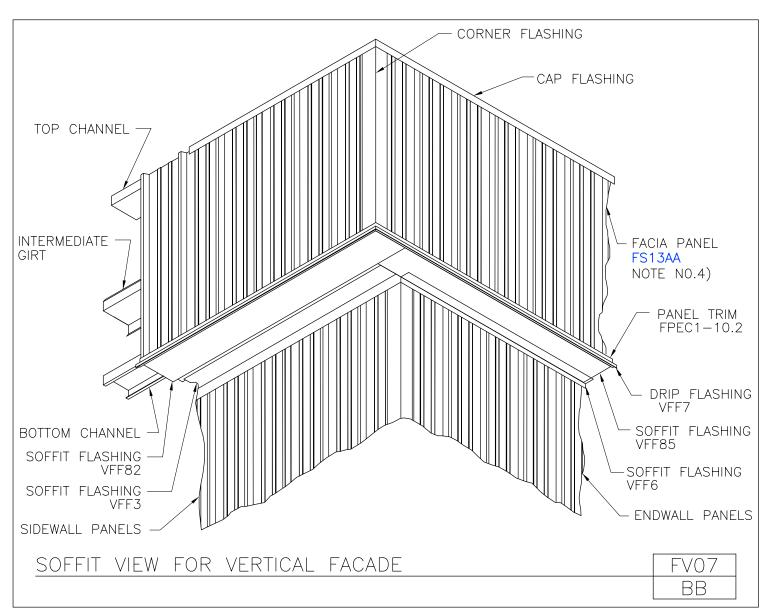
Download the DWG file by clicking here.



FACADE DETAILS

Soffit View For Vertical Facade

FV07/BB



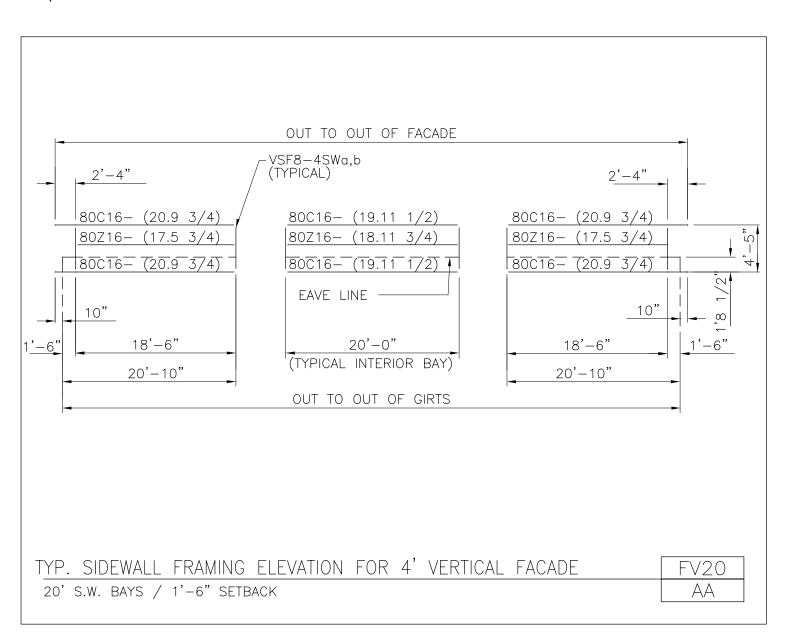
Download the DWG file by clicking here.

PRODUCT MANUAL

FACADE DETAILS

A NUCOR COMPANY

Typical Sidewall Framing Elevation for 4' Vertical Facade 20' S.W. Bays / 1'-6" Setback FV20/AA



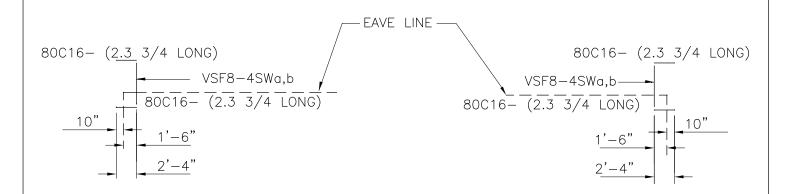
Download the DWG file by clicking here.

PRODUCT MANUAL

FACADE DETAILS

A NUCOR COMPANY

S.W. Framing Return Elevations for Vertical Frame 1'-6" Setback FV23/AA



S.W. FRAMING RETURN ELEVATIONS FOR 4' VERTICAL FRAME FV23
1'-6" SETBACK

AA

Download the DWG file by clicking here.

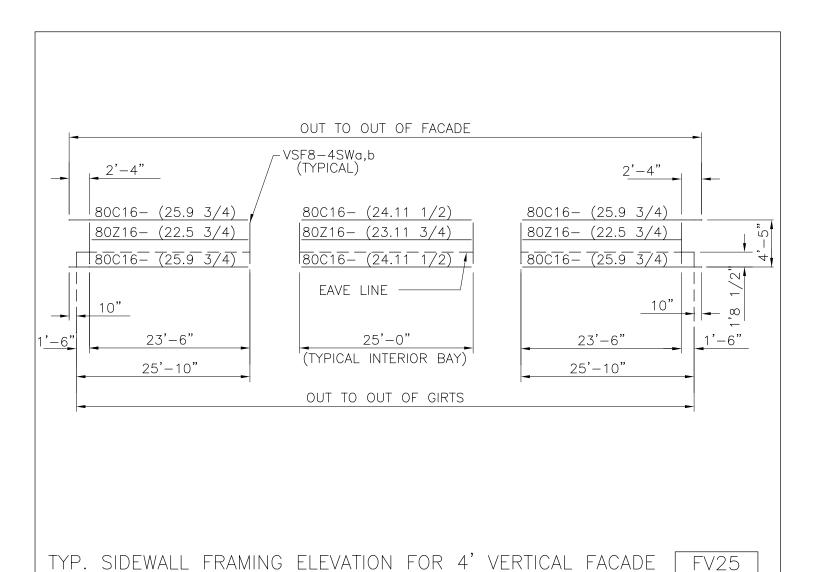
PRODUCT MANUAL

FACADE DETAILS

ДД

A NUCOR COMPANY

Typical Sidewall Framing Elevation for 4' Vertical Facade 25' S.W. Bays / 1'-6" Setback FV25/AA



Download the DWG file by clicking here.

To Section Index

25' S.W. BAYS / 1'-6" SETBACK

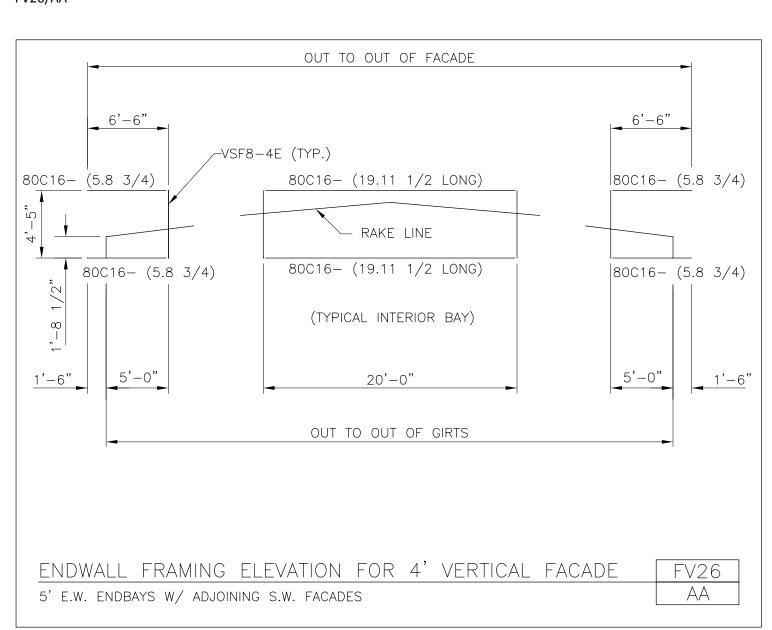


FACADE DETAILS

Endwall Framing Elevation for 4' Vertical Facade

5' E.W. Endbays w/ Adjoining S.W. Facades

FV26/AA



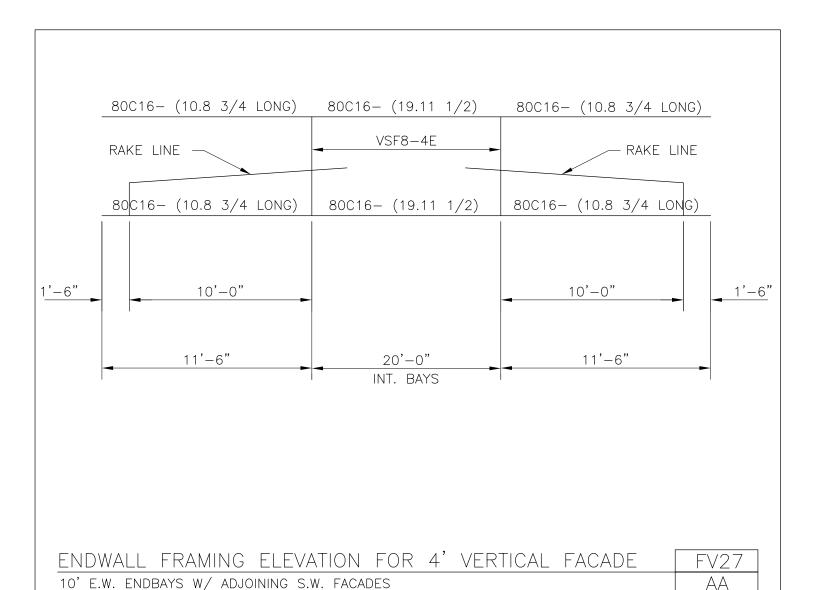
Download the DWG file by clicking here.



PRODUCT MANUAL FACADE DETAILS

A NUCOR COMPANY

Endwall Framing Elevation for 4' Vertical Facade 10' E.W. Endbays w/ Adjoining S.W. Facades FV27/AA



Download the DWG file by clicking here.

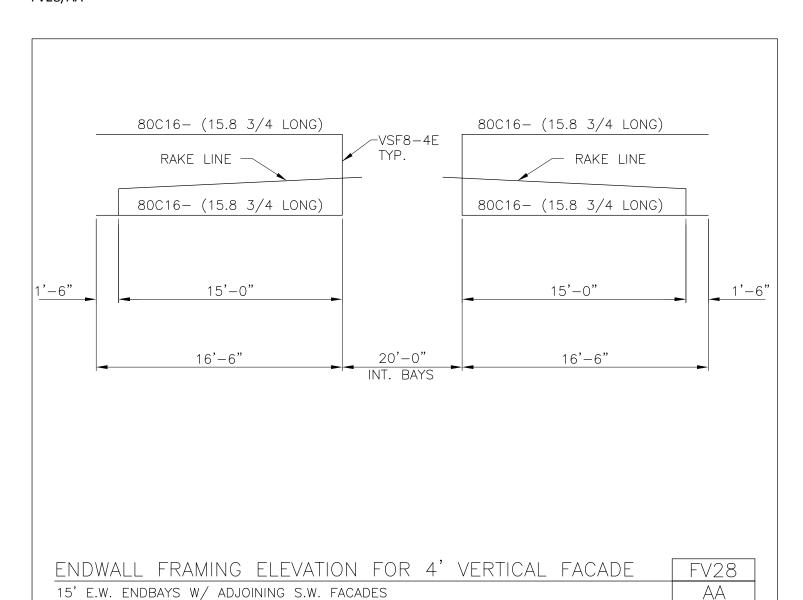


FACADE DETAILS

Endwall Framing Elevation for 4' Vertical Facade

15' E.W. Endbays w/ Adjoining S.W. Facades

FV28/AA



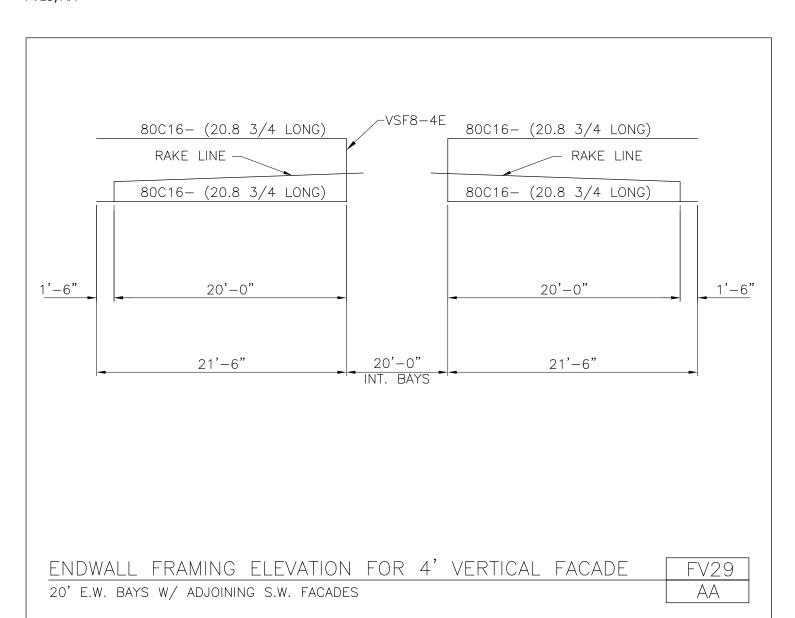
Download the DWG file by clicking here.



FACADE DETAILS

A NUCOR COMPANY

Endwall Framing Elevation for 4' Vertical Facade 20' E.W. Bays w/ Adjoining S.W. Facades FV29/AA



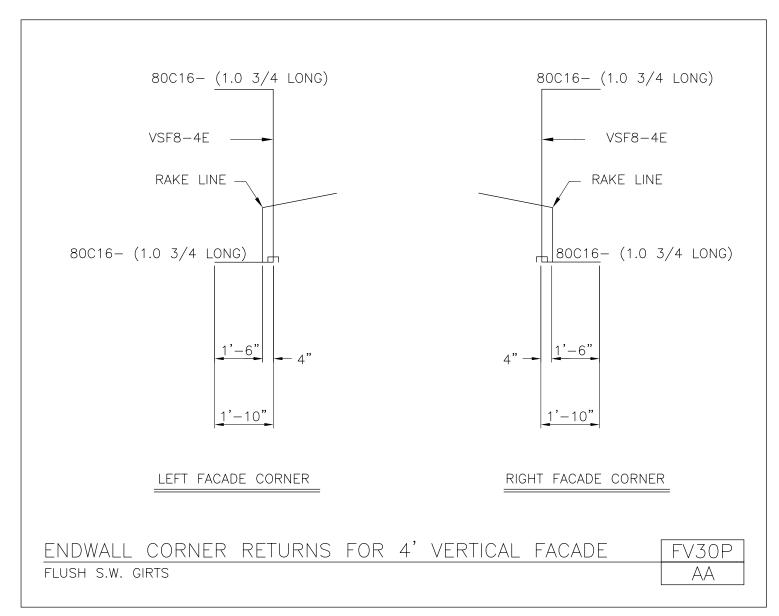
Download the DWG file by clicking here.



FACADE DETAILS

A NUCOR COMPANY

Endwall Corner Returns For 4' Vertical Facade Flush S.W. Girts FV30P/AA



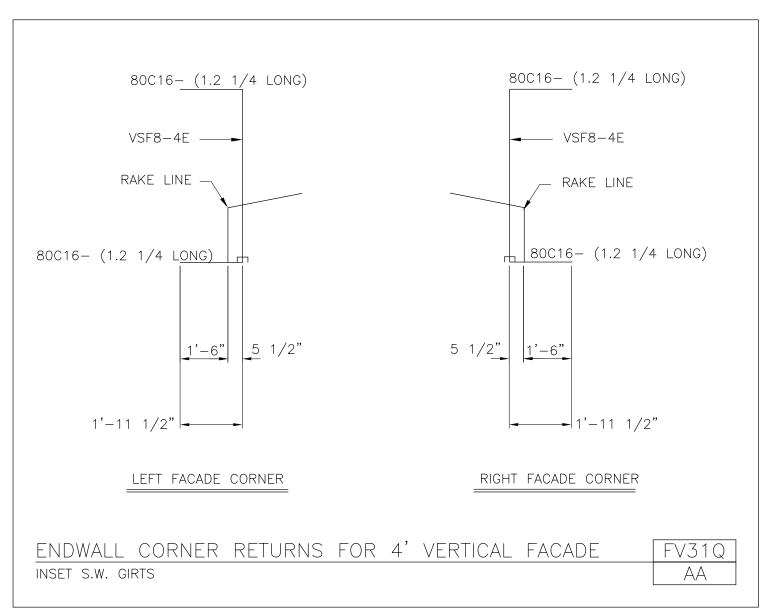
Download the DWG file by clicking here.



PRODUCT MANUAL FACADE DETAILS

A NUCOR COMPANY

Endwall Corner Returns for 4' Vertical Facade Inset S.W. Girts FV31Q/AA



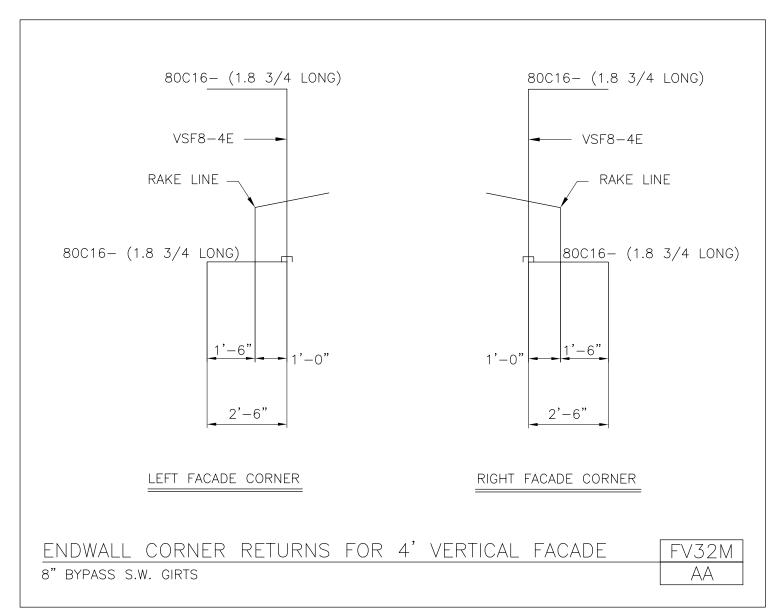
Download the DWG file by clicking here.



FACADE DETAILS

A NUCOR COMPANY

Endwall Corner Returns for 4" Vertical Facade 8" Bypass S.W. Girts FV32M/AA



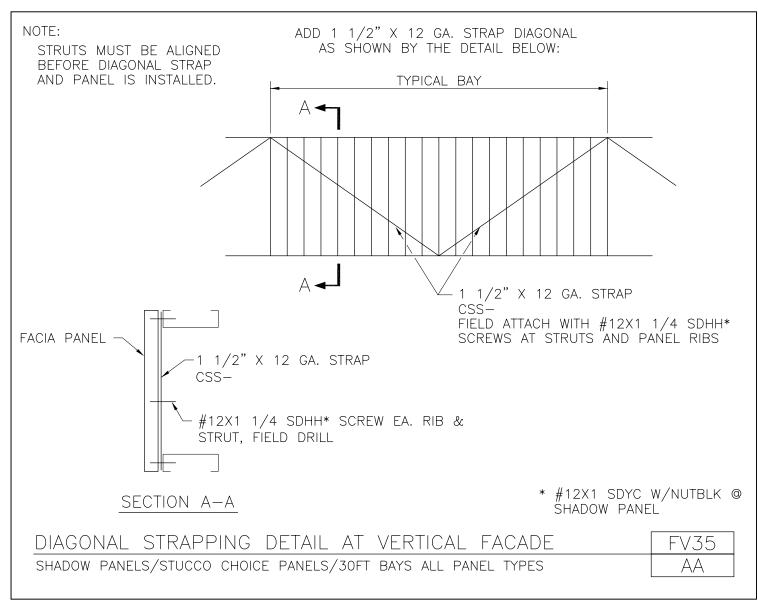
Download the DWG file by clicking here.

PRODUCT MANUAL

FACADE DETAILS

A NUCOR COMPANY

Diagonal Strapping Detail at Vertical Facade Shadow Panels/Stucco Choice Panels/30FT Bays All Panel Types FV35/AA



Download the DWG file by clicking here.

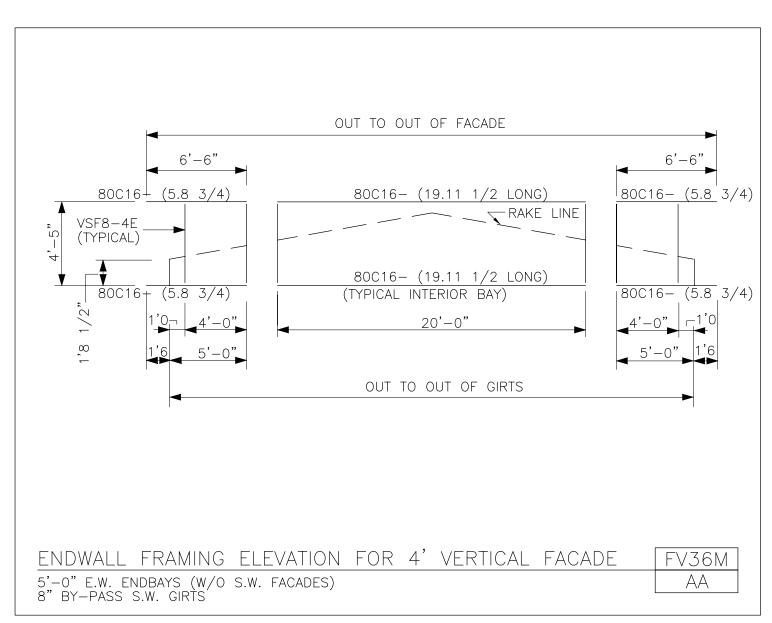
A NUCOR COMPANY

PRODUCT MANUAL

FACADE DETAILS

Endwall Framing Elevation for 4' Vertical Facade 5'-0" E.W. Endbays (w/o S.W. Facades) 8" Bypass S.W. Girts

FV36M/AA

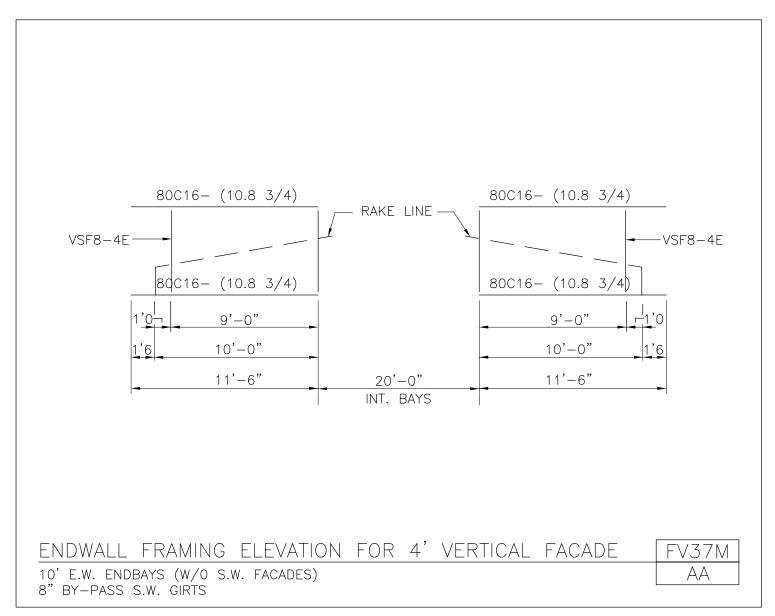


Download the DWG file by clicking here.

PRODUCT MANUAL FACADE DETAILS

A NUCOR COMPANY

Endwall Framing Elevation for 4' Vertical Facade 10' E.W. Endbays (w/o S.W. Facades) 8" Bypass S.W. Girts FV37M/AA



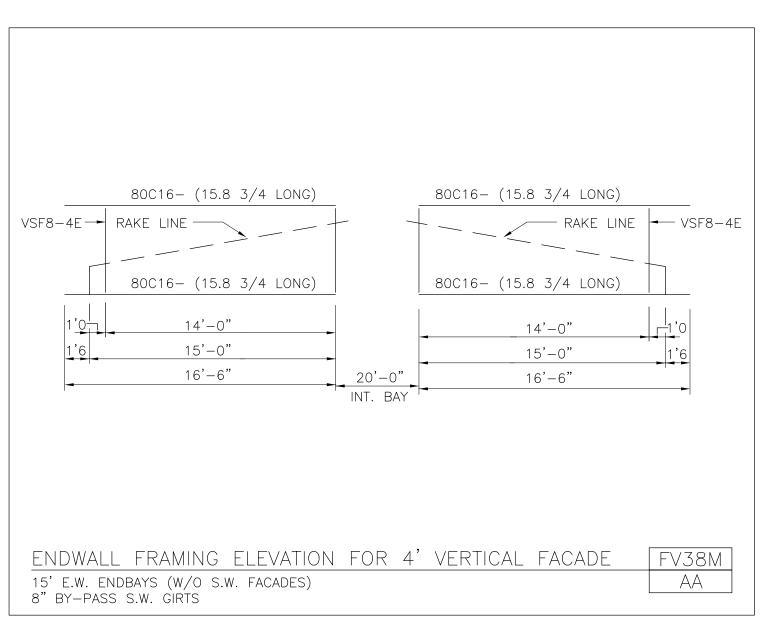
Download the DWG file by clicking here.

PRODUCT MANUAL

FACADE DETAILS

A NUCOR COMPANY

Endwall Framing Elevation for 4' Vertical Facade 15' E.W. Endbays (w/o Facades) 8" Bypass S.W. Girts FV38M/AA



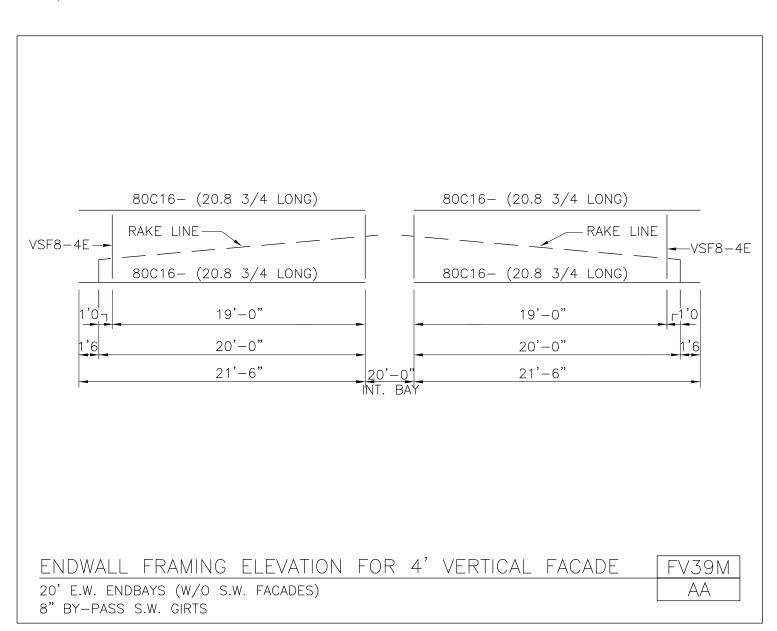
Download the DWG file by clicking here.

PRODUCT MANUAL

FACADE DETAILS

A NUCOR COMPANY

Endwall Framing Elevation for 4' Vertical Facade 20' E.W. Endbays (w/o S.W. Facades) 8" Bypass S.W. Girts FV39M/AA



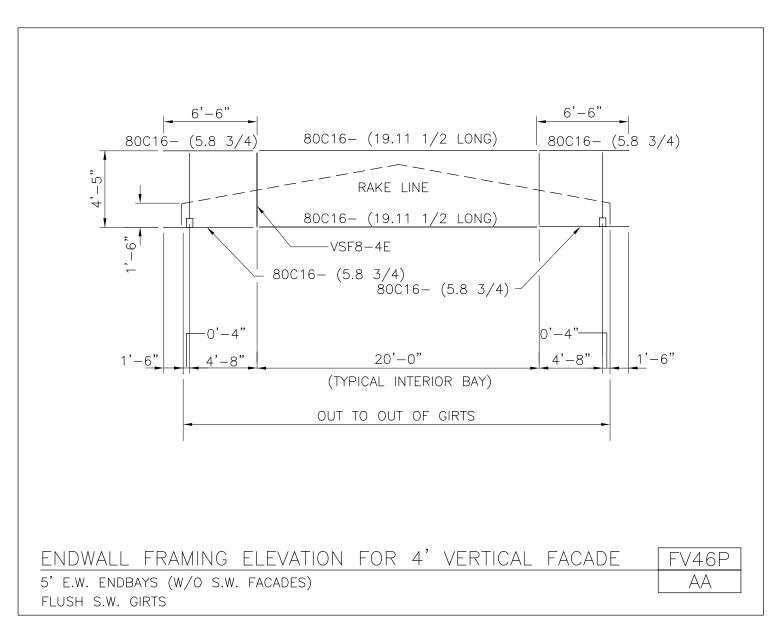
Download the DWG file by clicking here.



FACADE DETAILS

A NUCOR COMPANY

Endwall Framing Elevation for 4' Vertical Facade 5' E.W. Endbays (w/o S.W. Facades) Flush S.W. Girts FV46P/AA



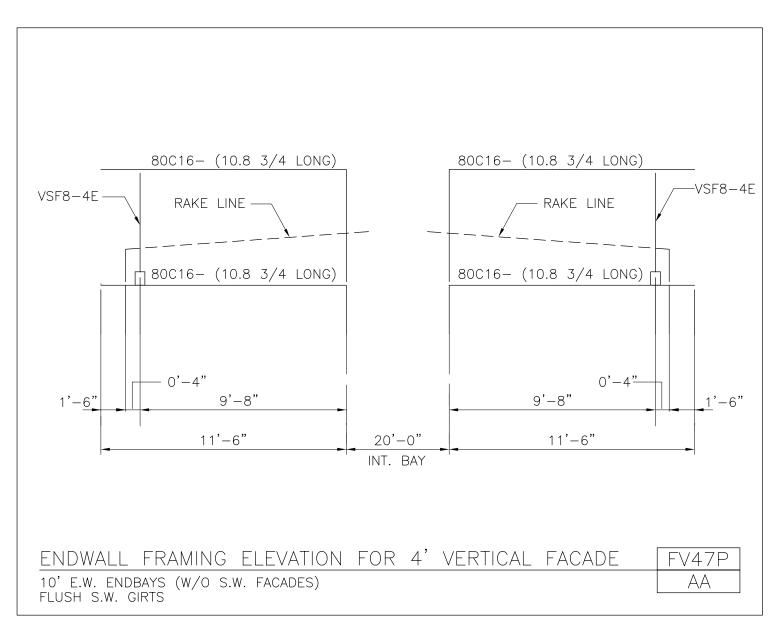
Download the DWG file by clicking here.

PRODUCT MANUAL

FACADE DETAILS

A NUCOR COMPANY

Endwall Framing Elevation for 4' Vertical Facade 10' E.W. Endbays (w/o S.W. Facades) Flush S.W. Girts FV47P/AA



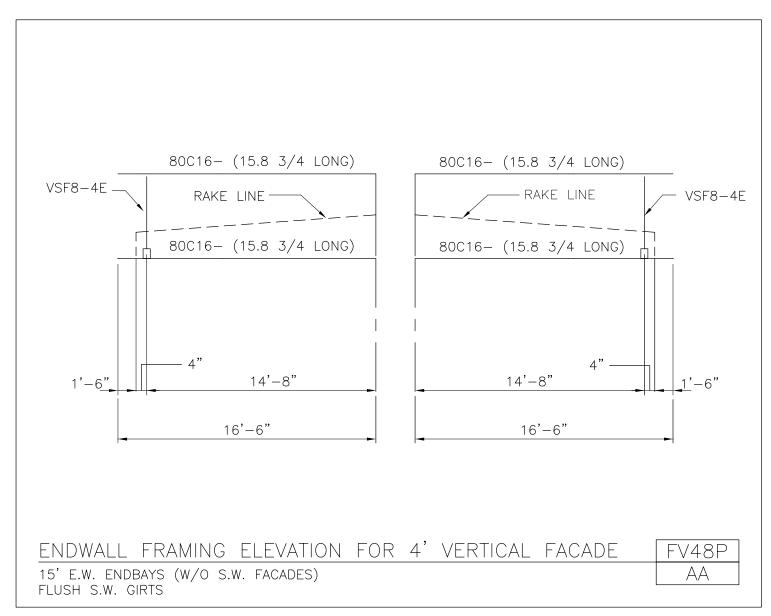
Download the DWG file by clicking here.



FACADE DETAILS

A NUCOR COMPANY

Endwall Framing Elevation for 4' Vertical Facade 15' E.W. Endbays (w/o S.W. Facades) Flush S.W. Girts FV48P/AA



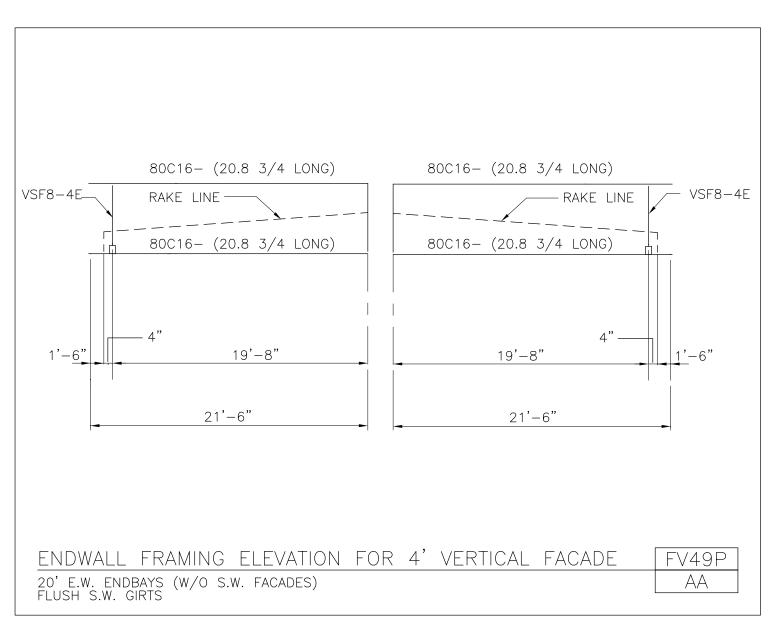
Download the DWG file by clicking here.

PRODUCT MANUAL

FACADE DETAILS

A NUCOR COMPANY

Endwall Framing Elevation for 4' Vertical Facade 20' E.W. Endbays (w/o S.W. Facades) Flush S.W. Girts FV49P/AA

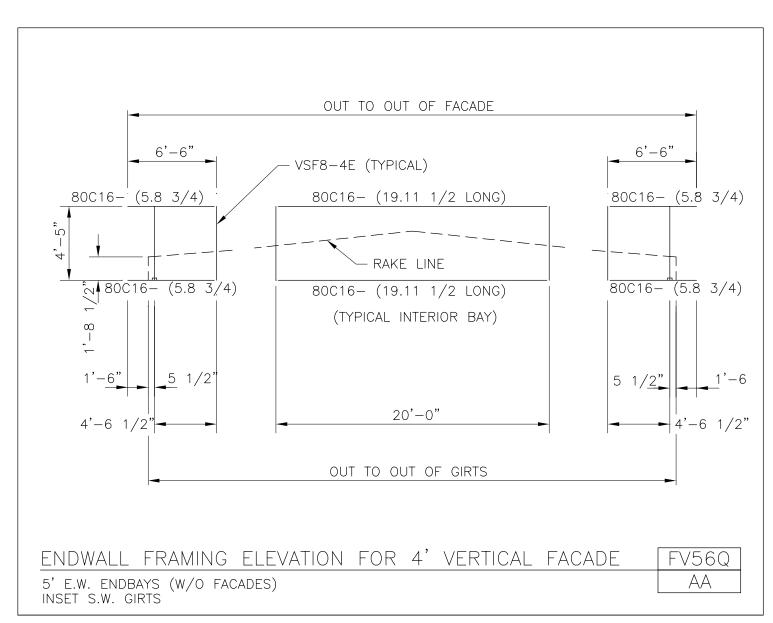


Download the DWG file by clicking here.



FACADE DETAILS

Endwall Framing Elevation for 4' Vertical Facade 5' E.W. Endbays (w/o Facades) Inset S.W. Girts FV56Q/AA

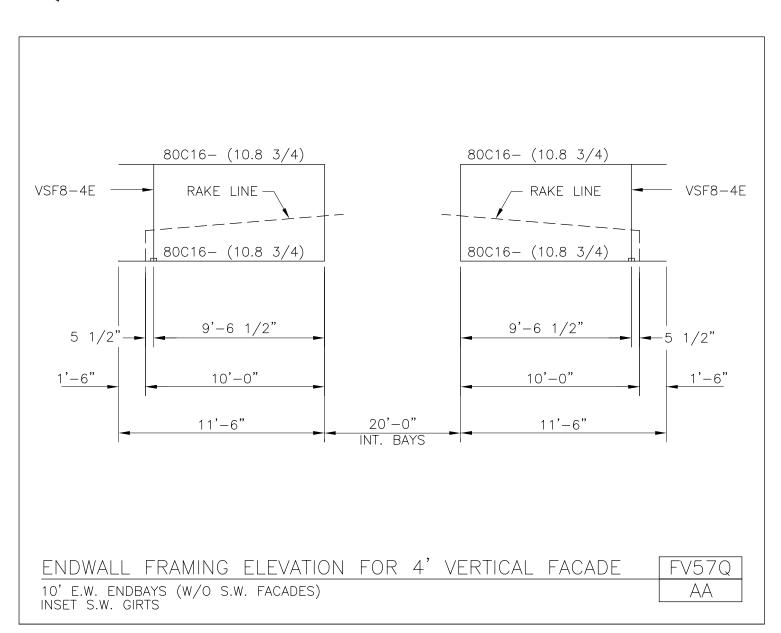


Download the DWG file by clicking here.

PRODUCT MANUAL FACADE DETAILS

A NUCOR COMPANY

Endwall Framing Elevation for 4' Vertical Facade 10' E.W. Endbays (w/o S.W. Facades) Inset S.W. Girts FV57Q/AA



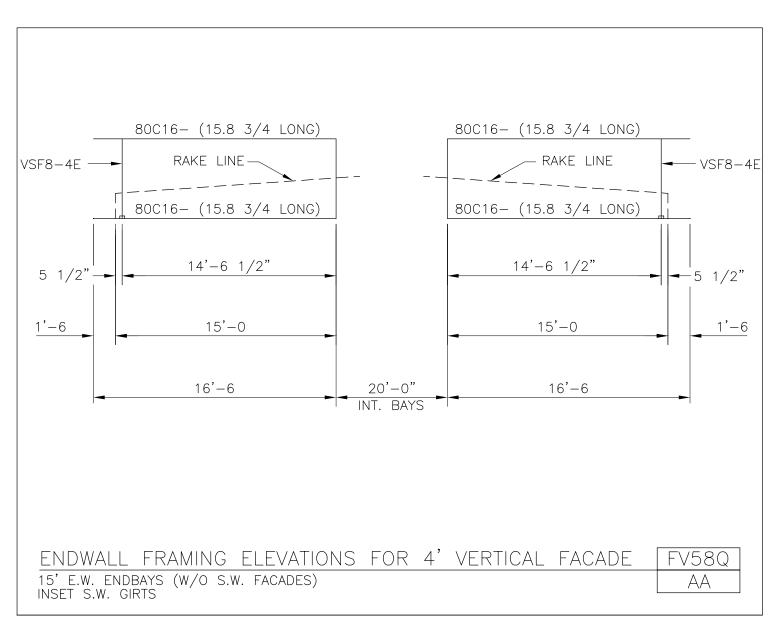
Download the DWG file by clicking here.

PRODUCT MANUAL

FACADE DETAILS

A NUCOR COMPANY

Endwall Framing Elevation for 4' Vertical Facade 15' E.W. Endbays (w/o S.W. Facades) Inset S.W. Girts FV58Q/AA



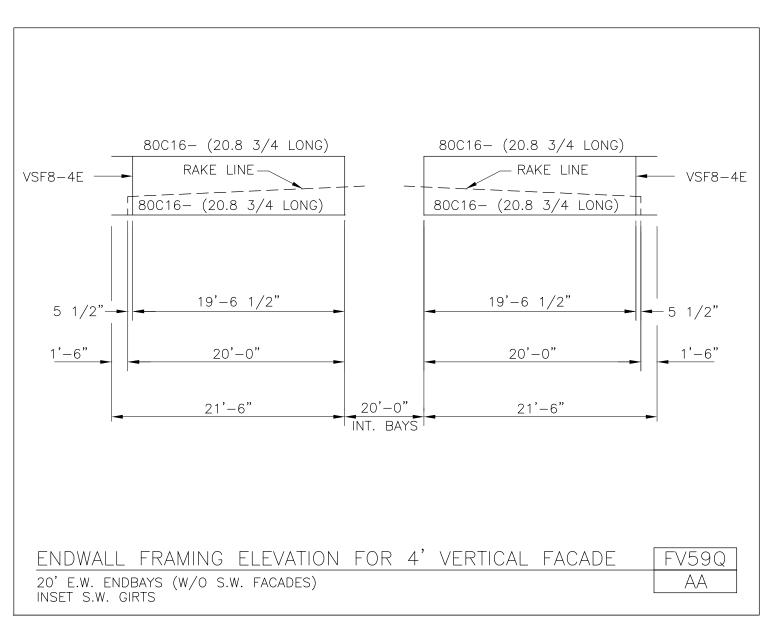
Download the DWG file by clicking here.

PRODUCT MANUAL

FACADE DETAILS

A NUCOR COMPANY

Endwall Framing Elevation for 4' Vertical Facade 20' E.W. Endbays (w/o S.W. Facades) Inset S.W. Girts FV59Q/AA



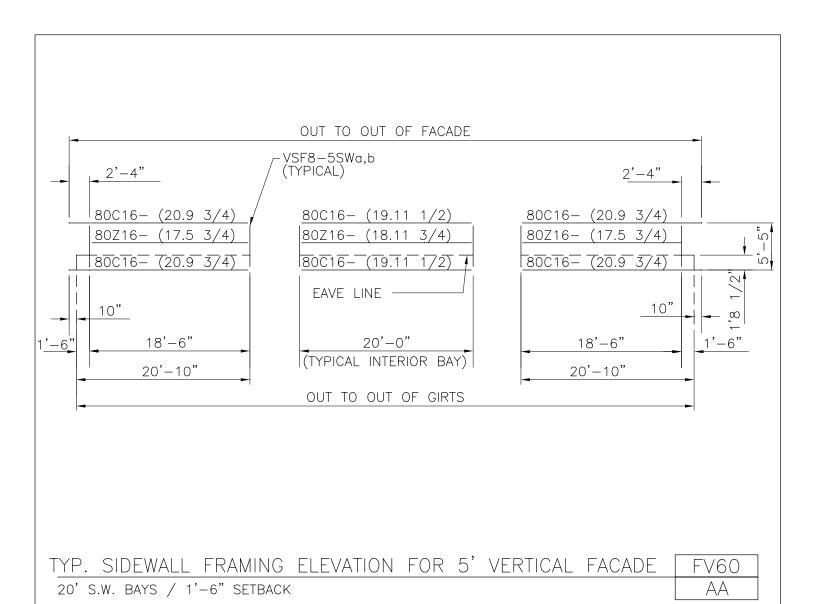
Download the DWG file by clicking here.

PRODUCT MANUAL

FACADE DETAILS

A NUCOR COMPANY

Typical Sidewall Framing Elevation For 5' Vertical Facade 20' S.W. Bays / 1'-6" Setback FV60/AA



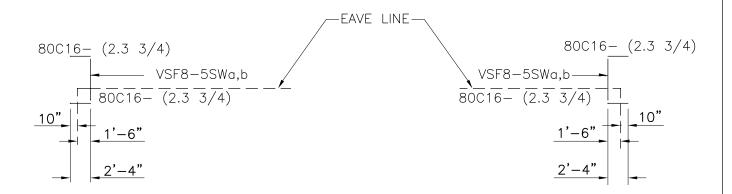
Download the DWG file by clicking here.

PRODUCT MANUAL

FACADE DETAILS

A NUCOR COMPANY

S.W. Framing Return Elevations For 5' Vertical Frame 1'-6" Setback FV63/AA



S.W. FRAMING RETURN ELEVATIONS FOR 5' VERTICAL FRAME FV63
1'-6" SETBACK

AA

Download the DWG file by clicking here.

PRODUCT MANUAL

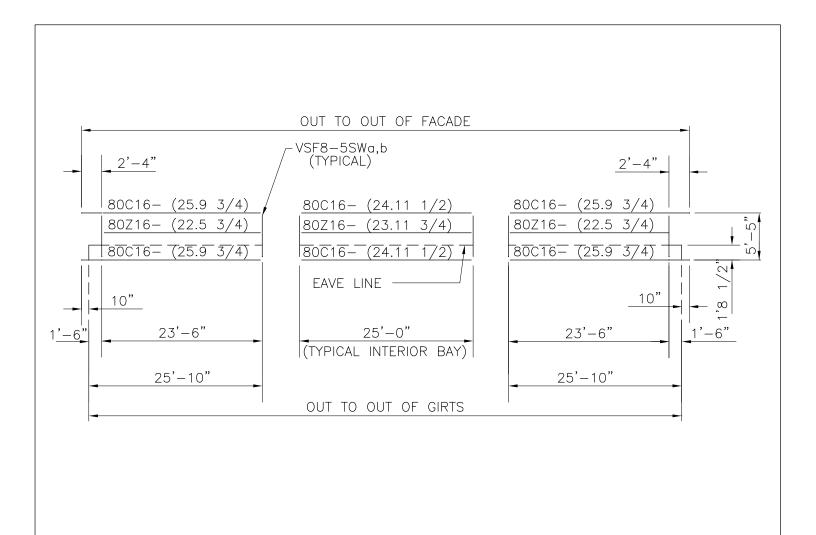
FACADE DETAILS

FV65

AA

A NUCOR COMPANY

Typical Sidewall Framing Elevation for 5' Sloped Facade 25' S.W. Bays / 1'-6" Setback FV65/AA



Download the DWG file by clicking here.

TYP. SIDEWALL FRAMING ELEVATION FOR 5' VERTICAL FACADE

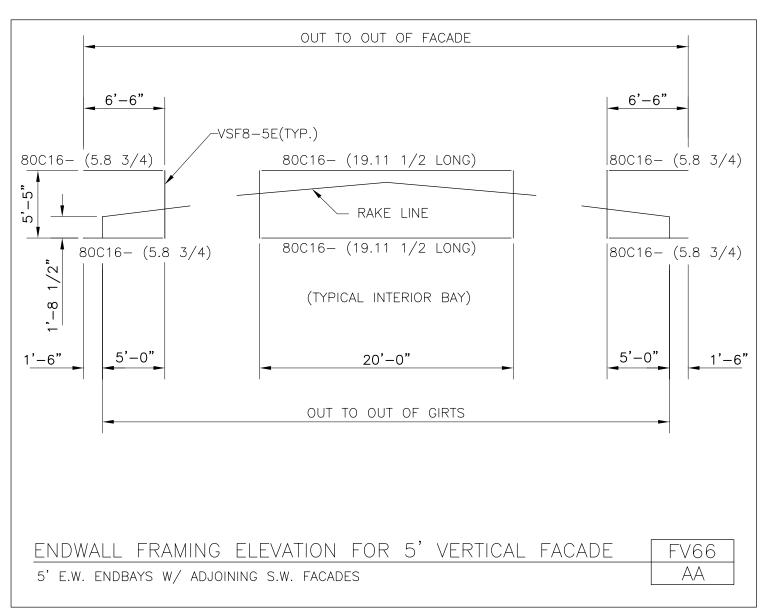
To Section Index

25' S.W. BAYS / 1'-6" SETBACK



FACADE DETAILS

Endwall Framing Elevation For 5' Vertical Facade 5' E.W. Endbays w/ Adjoining S.W. Facades FV66/AA

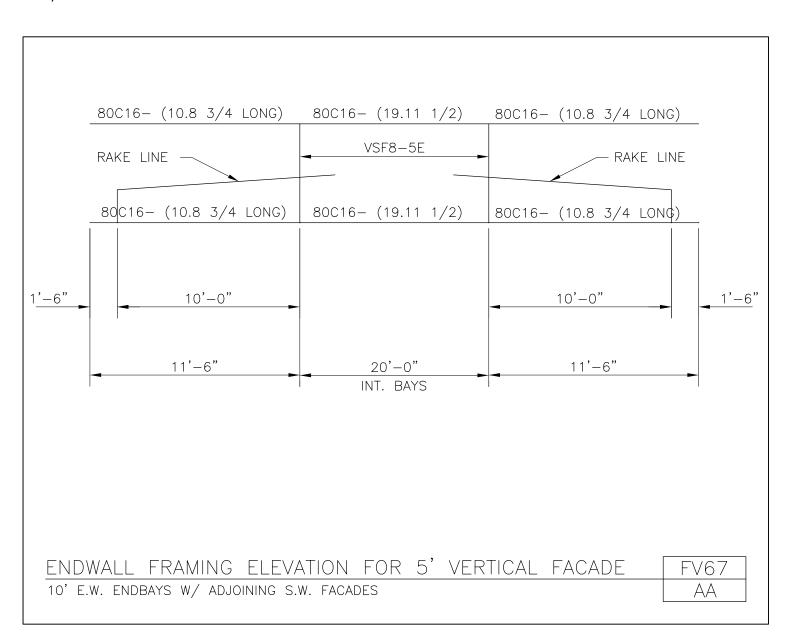


Download the DWG file by clicking here.

PRODUCT MANUAL FACADE DETAILS

A NUCOR COMPANY

Endwall Framing Elevation For 5' Vertical Facade 10' E.W. Endbays w/ Adjoining S.W. Facades FV67/AA



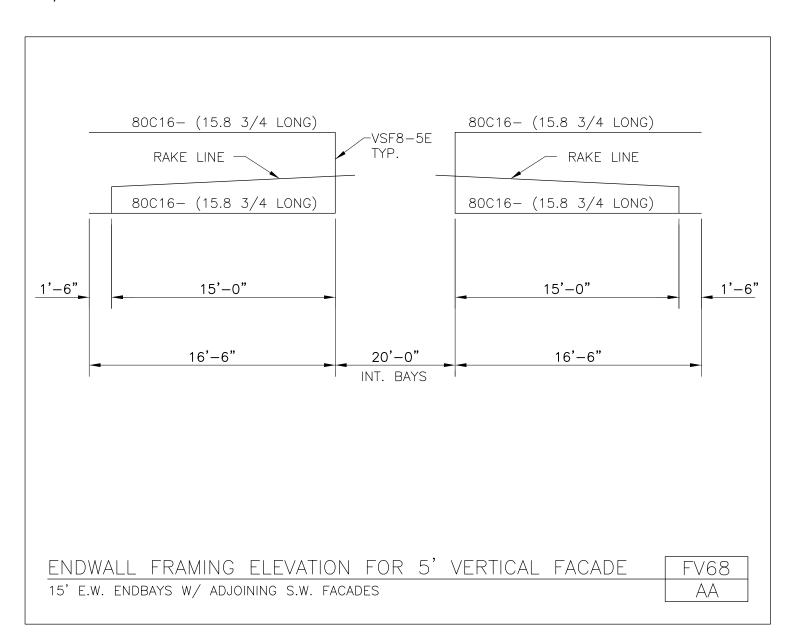
Download the DWG file by clicking here.



PRODUCT MANUAL FACADE DETAILS

A NUCOR COMPANY

Endwall Framing Elevation For 5' Vertical Facade 15' E.W. Endbays w/ Adjoining S.W. Facades FV68/AA



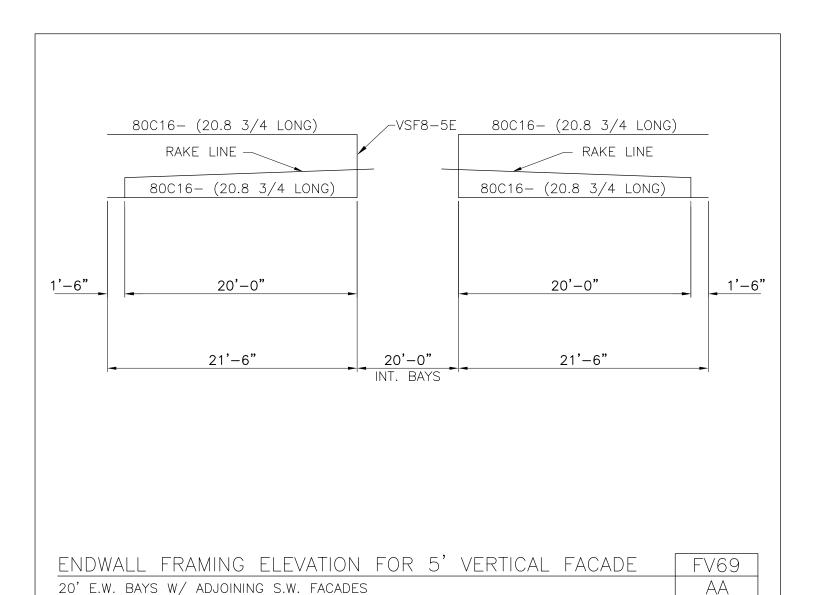
Download the DWG file by clicking here.



FACADE DETAILS

A NUCOR COMPANY

Endwall Framing Elevation For 5' Vertical Facade 20' E.W. Bays w/ Adjoining S.W. Facades FV69/AA



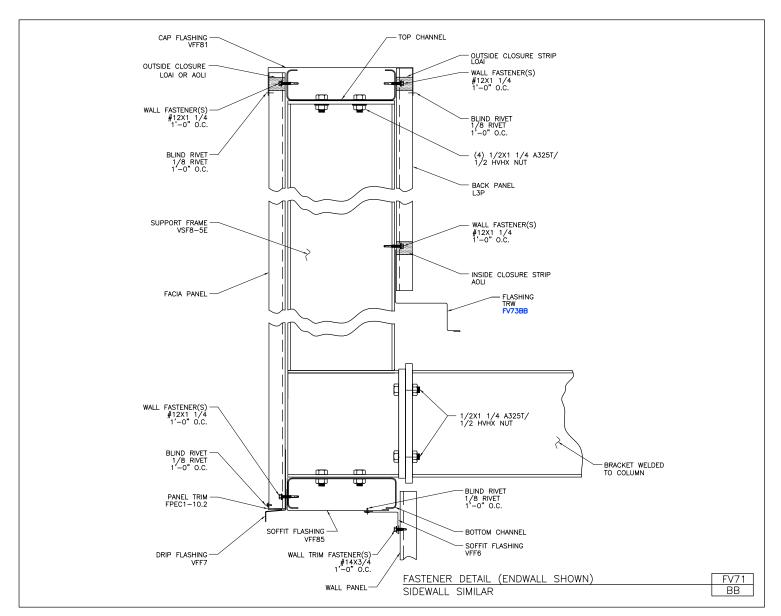
Download the DWG file by clicking here.



FACADE DETAILS

A NUCOR COMPANY

Fastener Detail (Endwall Shown) Sidewall Similar FV71/BB



Download the DWG file by clicking here.

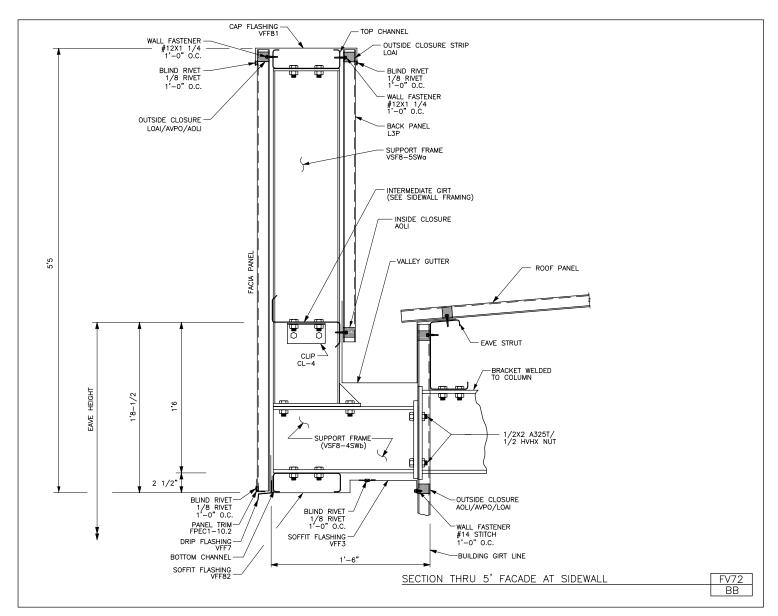


FACADE DETAILS

A NUCOR COMPANY

Section Thru 5' Facade at Sidewall

FV72/BB



Download the DWG file by clicking here.

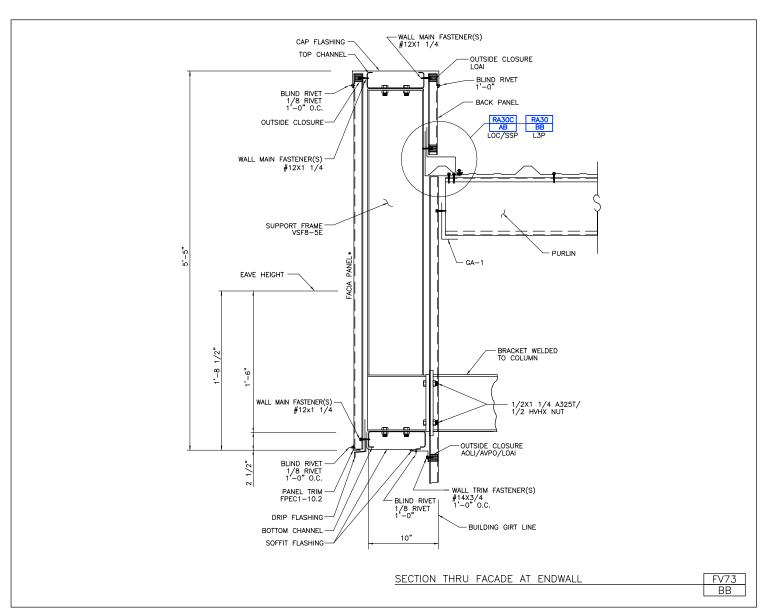


FACADE DETAILS

A NUCOR COMPANY

Section Thru Facade at Endwall

FV73/BB

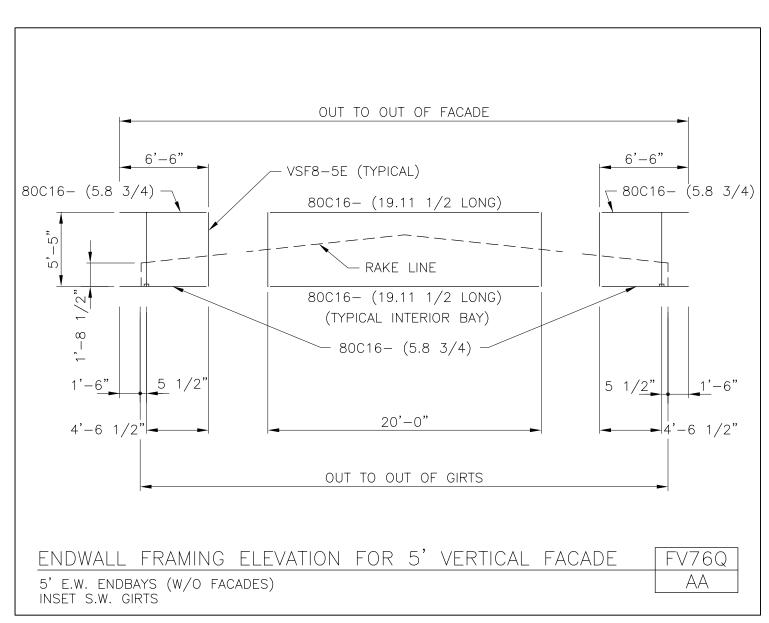


Download the DWG file by clicking here.



FACADE DETAILS

Endwall Framing Elevation For 5' Vertical Facade 5' E.W. Endbays (w/o Facades) Inset S.W. Girts FV76Q/AA



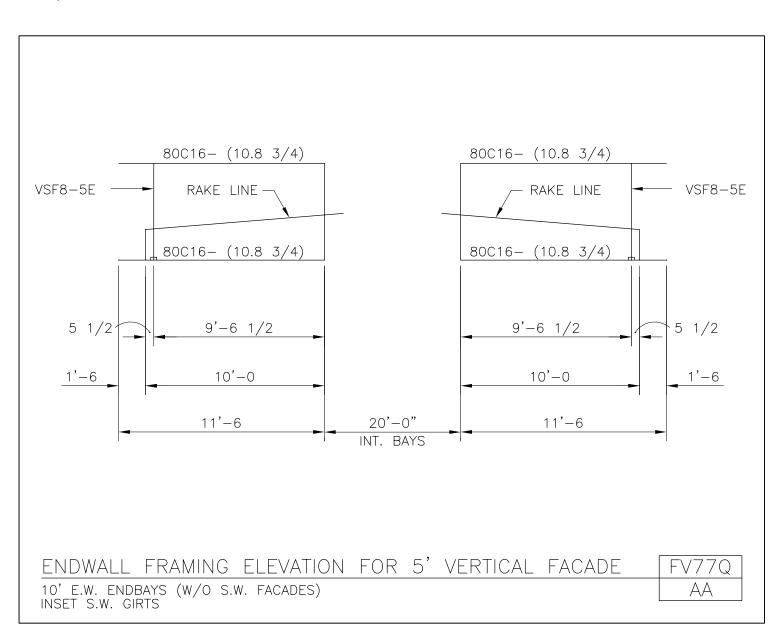
Download the DWG file by clicking here.

PRODUCT MANUAL

FACADE DETAILS

A NUCOR COMPANY

Endwall Framing Elevation For 5' Vertical Facade 10' E.W. Endbays (w/o S.W. Facades) Inset S.W. Girts FV77Q/AA

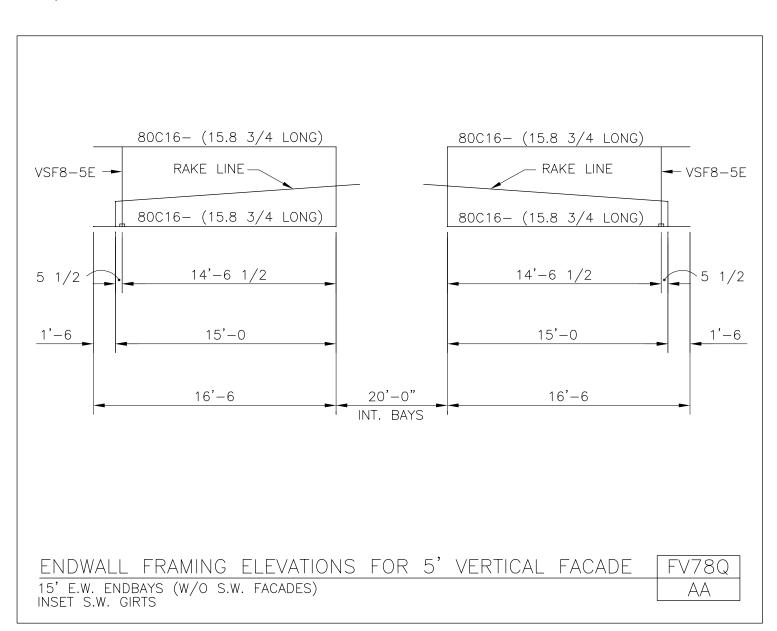


Download the DWG file by clicking here.

PRODUCT MANUAL FACADE DETAILS

A NUCOR COMPANY

Endwall Framing Elevation For 5' Vertical Facade 15' E.W. Endbays (w/o S.W. Facades) Inset S.W. Girts FV78Q/AA

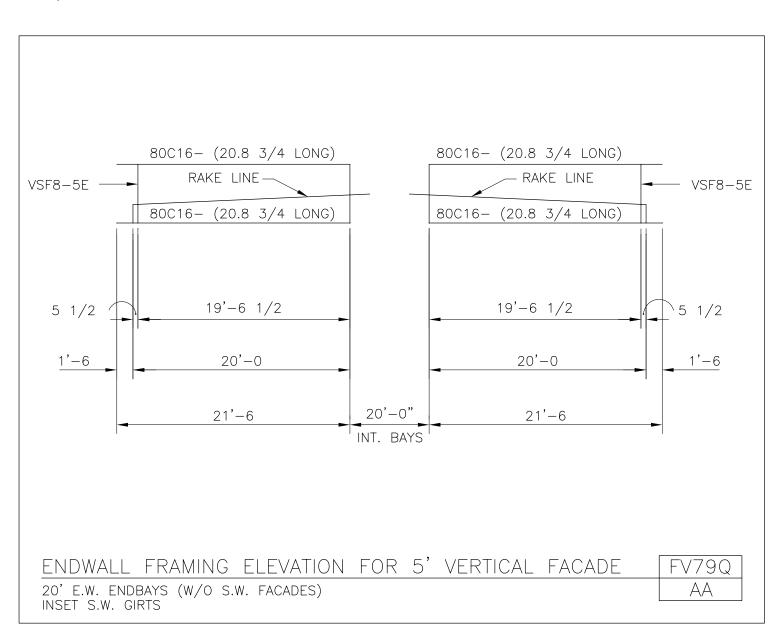


Download the DWG file by clicking here.

PRODUCT MANUAL FACADE DETAILS

A NUCOR COMPANY

Endwall Framing Elevation For 5' Vertical Facade 20' E.W. Endbays (w/o S.W. Facades) Inset S.W. Girts FV79Q/AA



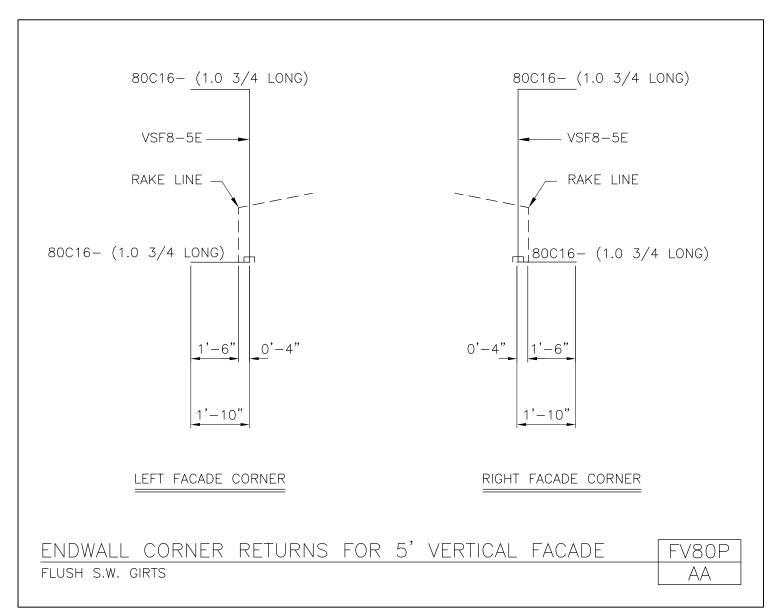
Download the DWG file by clicking here.



FACADE DETAILS

A NUCOR COMPANY

Endwall Corner Returns For 5' Vertical Facade Flush S.W. Girts FV80P/AA

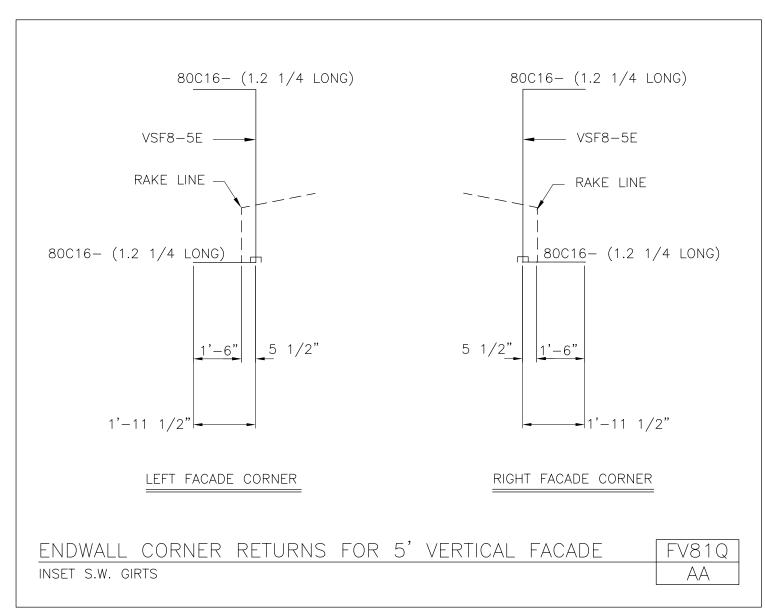


Download the DWG file by clicking here.



FACADE DETAILS

Endwall Corner Returns For 5' Vertical Facade Inset S.W. Girts FV81Q/AA



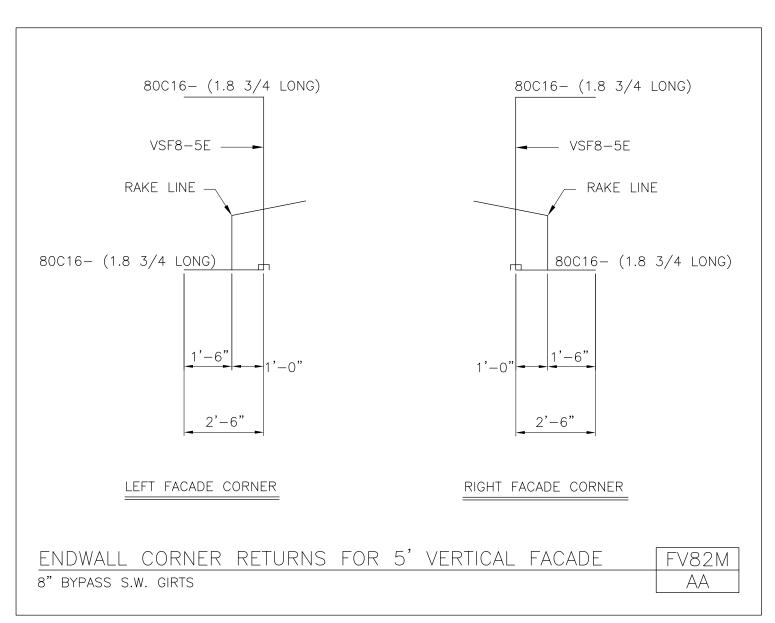
Download the DWG file by clicking here.



PRODUCT MANUAL FACADE DETAILS

A NUCOR COMPANY

Endwall Corner Returns For 5' Vertical Facade 8" Bypass S.W. Girts FV82M/AA



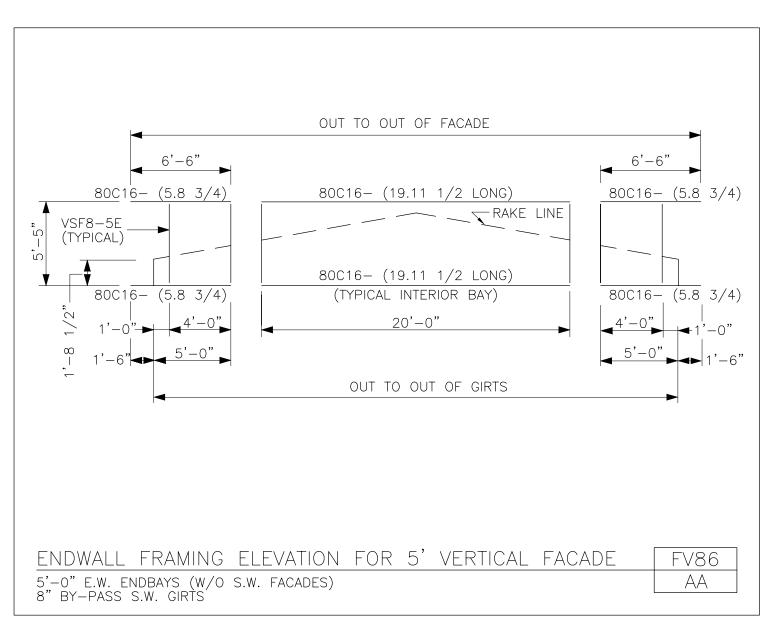
Download the DWG file by clicking here.

PRODUCT MANUAL

FACADE DETAILS

A NUCOR COMPANY

Endwall Framing Elevation For 5' Vertical Facade 5'-0" E.W. Endbays (w/o S.W. Facades) 8" Bypass S.W. Girts FV86/AA



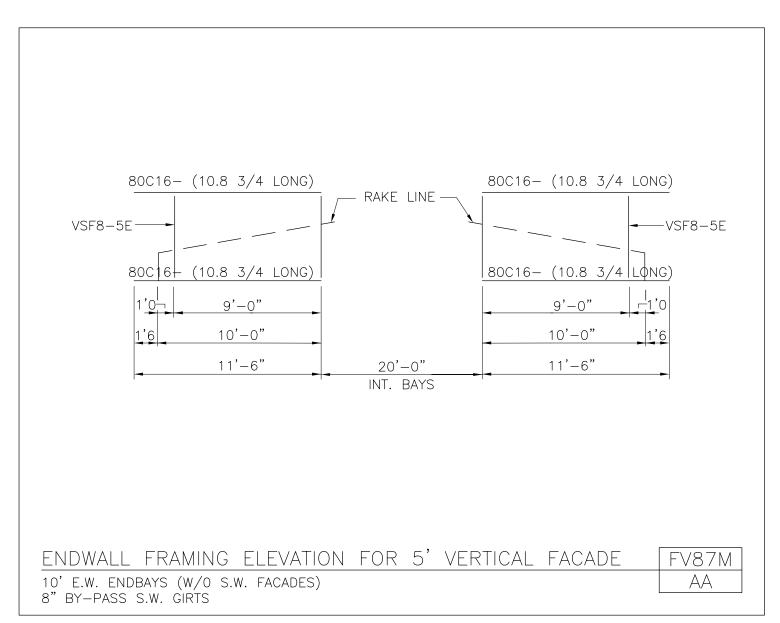
Download the DWG file by clicking here.

PRODUCT MANUAL

FACADE DETAILS

A NUCOR COMPANY

Endwall Framing Elevation For 5' Vertical Facade 10' E.W. Endbays (w/o S.W. Facades) 8" Bypass S.W. Girts FV87M/AA



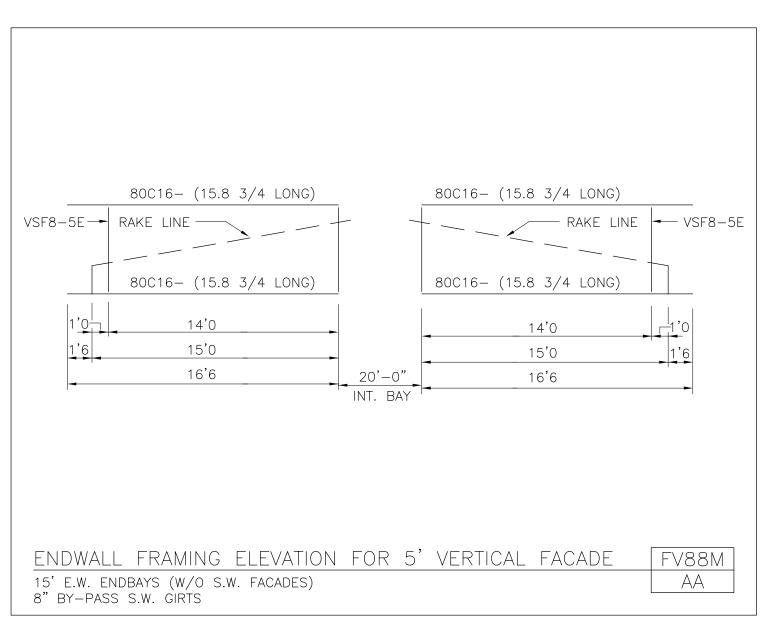
Download the DWG file by clicking here.

PRODUCT MANUAL

FACADE DETAILS

A NUCOR COMPANY

Endwall Framing Elevation For 5' Vertical Facade 15' E.W. Endbays (w/o S.W. Facades) 8" Bypass S.W. Girts FV88M/AA



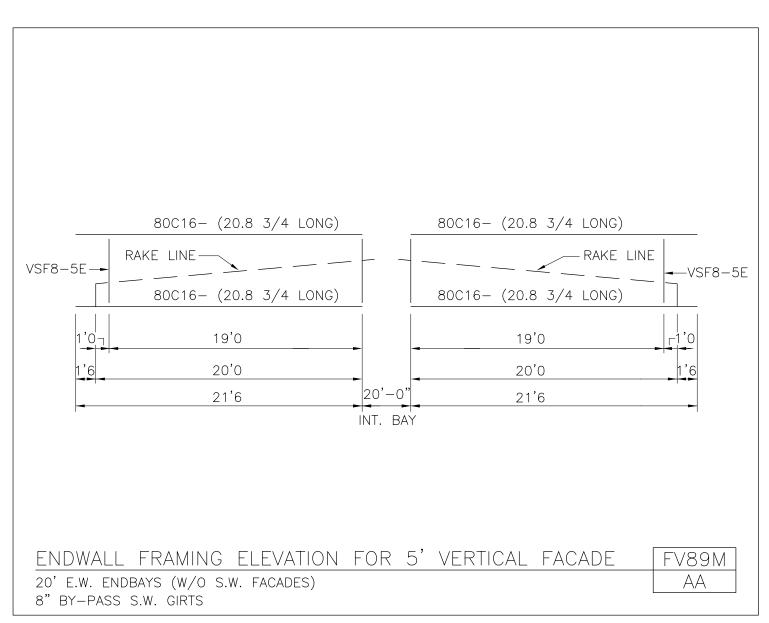
Download the DWG file by clicking here.

A NUCOR COMPANY

PRODUCT MANUAL FACADE DETAILS

DITTINICC

Endwall Framing Elevation For 5' Vertical Facade 20' E.W. Endbays (w/o S.W. Facades) 8" Bypass S.W. Girts FV89M/AA



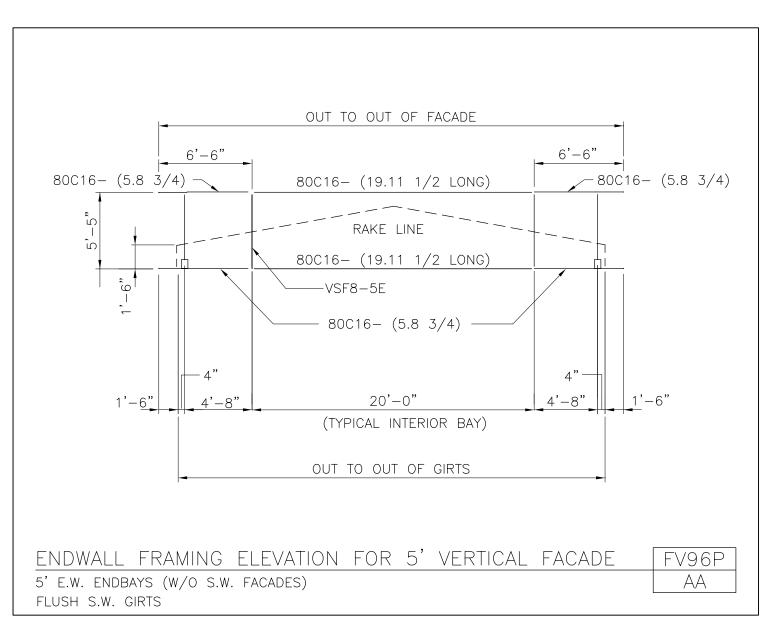
Download the DWG file by clicking here.



FACADE DETAILS

A NUCOR COMPANY

Endwall Framing Elevation For 5' Vertical Facade 5' E.W.Endbays (w/o S.W. Facades) Flush S.W. Girts FV96P/AA



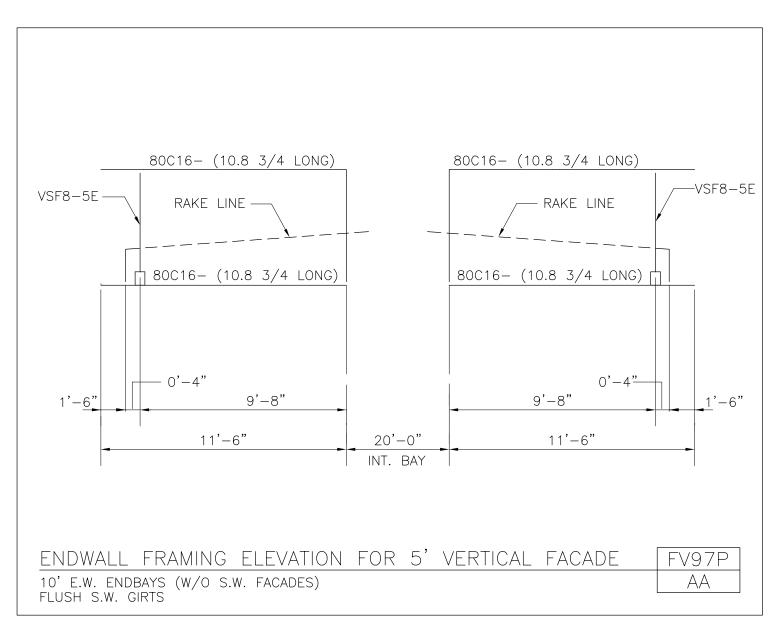
Download the DWG file by clicking here.

PRODUCT MANUAL

FACADE DETAILS

A NUCOR COMPANY

Endwall Framing Elevation For 5' Vertical Facade 10' E.W. Endbays (w/o S.W. Facades) Flush S.W. Girts FV97P/AA



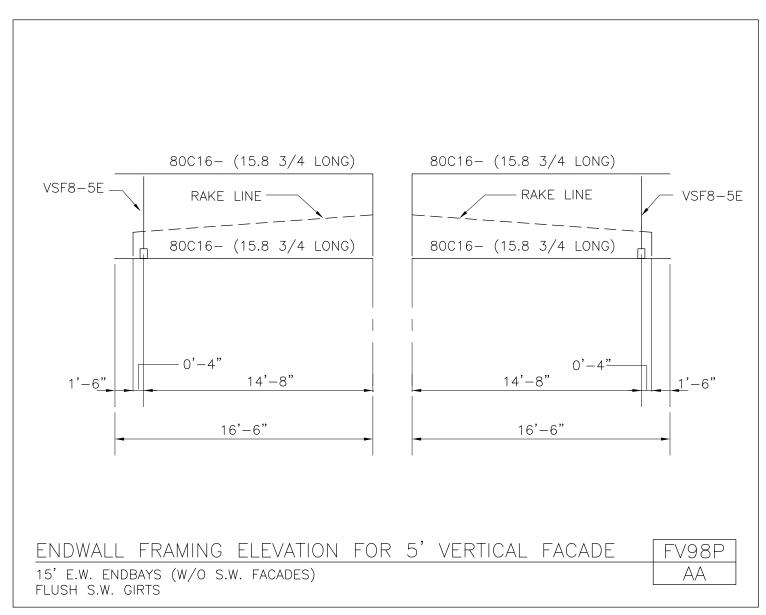
Download the DWG file by clicking here.

PRODUCT MANUAL

FACADE DETAILS

A NUCOR COMPANY

Endwall Framing Elevation For 5' Vertical Facade 15' E.W. Endbays (w/o S.W. Facades) Flush S.W. Girts FV98P/AA



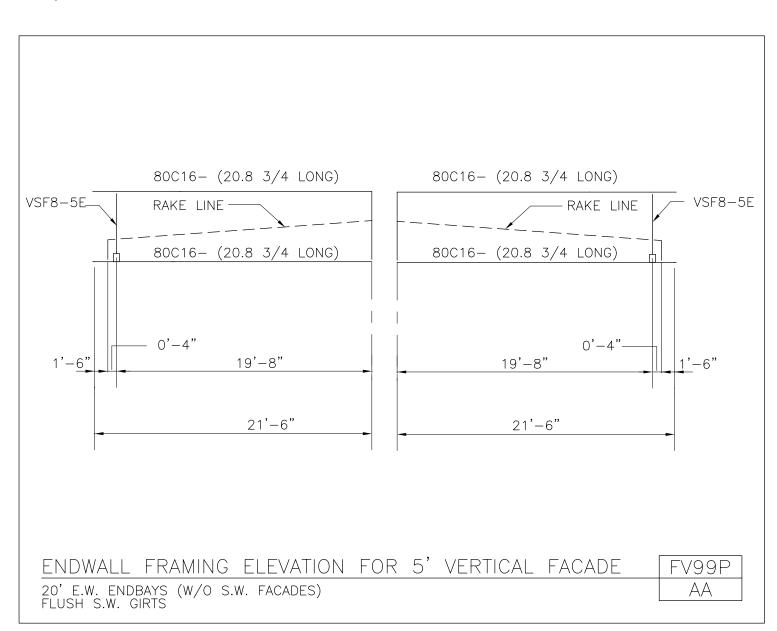
Download the DWG file by clicking here.

PRODUCT MANUAL

FACADE DETAILS

A NUCOR COMPANY

Endwall Framing Elevation For 5' Vertical Facade 20' E.W. Endbays (w/o S.W.Facades) Flush S.W. Girts FV99P/AA



Download the DWG file by clicking here.