#### **Product Manual - Liner Panels**

LP01/AB, Section Through Liner Base at Bldg. Perimeter LP06/AB, Section Through Liner Head at Girt Height LP07/AB, Section Through Liner Head Above Girt Height LP08A/BB, Section Through Liner Head With Roof Liner at High Side LP08/BB, Section Through Liner Head With Roof Liner LP08WA/BB, Liner Head With Roof Liner at Beveled Bottom High Side Eave Strut LP08W/BB, Liner Head With Roof Liner at Beveled Bottom Eave Strut LP09A/AB, Section Through Liner Head With Fabric Liner Insulation LP09/AB, Section Through Roof Liner Head Without Roof Liner LP09A/BA, Section Through Liner Head Without Roof Liner at High Side LP09WA/AB, Section Through Liner Head Without Roof Liner Beveled E.S. at High Side LP09W/AB, Section Through Liner Head Without Roof Liner Beveled E.S. LP09WY/AB, Section Through Liner Head With Fabric Liner Insulation and Beveled E.S. LP09WY/BA, Section Through Liner Head With Fabric Liner Insulation and Beveled E.S. at Hig h Side LP09Y/AB, Section Through Liner Head With Fabric Liner Insulation at High Side LP17/AB, Section Through Liner at Endwall Without Roof Liner LP18/AB, Section Through Liner at Endwall Without Roof Liner LP20/BB, Section Through Liner at Endwall With Roof Liner LP29R/AB. Liner Panel Corner Detail LP36/AJ, Detail at Outside Corner LP42Q/AB, Section Through Column w/ Liner LP42Q/AC, Section Through Column w/ Liner LP42QB/AB, Section Through Column w/ Liner LP42RA/AB, Section Through Bypass Purlin/Girt w/ Liner LP42R/AB, Section Through Bypass Purlin/Girt w/ Liner LP42RB/AB, Section Through Bypass Purlin/Girt w/ Liner LP44/AA, Installation Instructions for Frame Brace to CLFB Clip LP45/AA. Frame Brace Connection with CLFB LP51/AB, Section at Roll-Up or Overhead Door Jamb w/ Liner LP51B/AB, Section at Roll-Up or Overhead Door Jamb w/ Liner LP52/AB, Section Through Header & Sill With Liner LP53/AB, Section at Overhead Door Header w/ Liner

12/14/2018

LP54/AB, Section at Roll-Up Door Header w/ Liner

LP61/AB, Section at Personnel Door Jamb w/ Liner 8" Girts LP61B/AB, Section at Personnel Door Jamb w/ Liner 8" Girts

LP55/AB, Section Through Partially Open Wall at Girt with Flush Panel

LP61N/AB, Section at Personnel Door Jamb w/ Liner 9 1/2" Girts

LP61NB/AB, Section at Personnel Door Jamb w/ Liner 9 1/2" Girts

LP66/AB, Section at Personnel Door Header w/ Liner

LP66/AI, Section at Personnel Door Header w/ Liner

LP71/AB, Section at Window Jamb w/ Liner

LP71B/AB, Section at Window Jamb w/ Liner

LP72/AB, Section at Window Header and Sill w/ Liner

LP73/AB, Section at Thermal Window Jamb w/ Liner

LP73B/AB, Section at Thermal Window Jamb w/ Liner

LP74/AB, Section at Personnel Door Header w/ Liner

LP76/AB, Section at Louver Jamb w/ Liner

LP76B/AB, Section at Louver Jamb w/ Liner

LP77/AB, Section at Louver Head and Sill w/ Liner

LP81A/BA, Roof Liner Ridge Detail at Ridge Vent

LP81/BA, Roof Liner/Soffit Ridge Detail

LP82/BA, Roof Liner / Soffit Lap Detail

LP83A/BA, Skylight Liner Flashing Support Frame Layout

LP83A/SA, Skylight Liner Flashing Support Frame Layout

LP83/BA, Liner Panel Flashing Support Frame at Skylight

LP83/SA, Liner Panel Flashing Support Frame at Skylight

LP84A/BA, Skylight Liner Flashing

LP84A/SA, Liner Panel Flashing Section at Skylight

LP84/BA, Liner Panel Flashing at Skylight

LP84/SA, Liner Panel Flashing at Skylight

LP85/BA, Liner Panel at Skylight w/ Cap Trim Only

LP85/SA, Liner Panel at Skylight w/ Cap Trim

LP86A/JA, Soffit Liner Panel Joint

LP86/JA, Soffit Liner Panel Installation

LP87/JA, Detail at Panel Cut Edge

LP90/AA, Roof Liner Ridge Vent Detail

LP91/AA, Roof Liner / Ridge Vent Detail

SF11/JA, Detail Ridge Roof Liner/Soffit

SF12/JA, Roof Liner / Soffit Liner Transition at Purlin

WLP06/AB, Section Through Liner Head at Girt Height

WLP07/AB, Section Through Liner Head Above Girt Height

WLP09W A/AB, Section Through Liner Head Without Roof Liner Beveled E.S. at High Side

WLP09W/AB, Section Through Liner Head Without Roof Liner Beveled E.S.

WLP20/BB, Section Through Liner at Endwall With Roof Liner

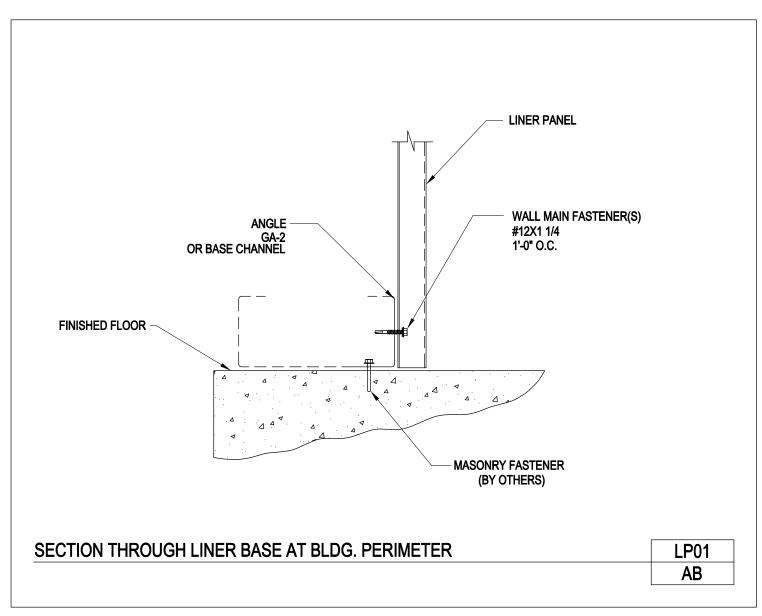
WLP42RA/AB, Section Through Bypass Purlin/Girt w/ Liner



LINER PANELS

Section Through Liner Base at Bldg. Perimeter

LP01/AB



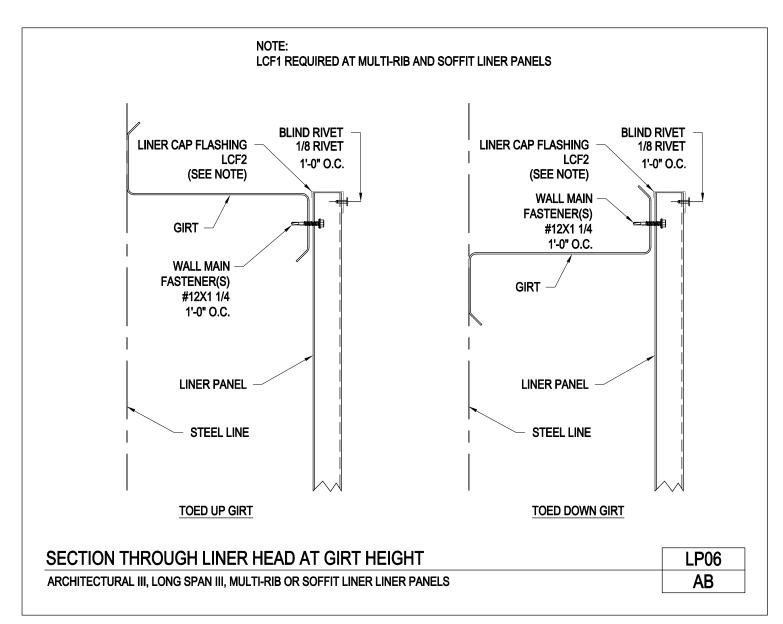
Download the DWG file by clicking here.



LINER PANELS

A NUCOR COMPANY

Section Through Liner Head at Girt Height Architectural III, Long Span III, Multi-Rib or Soffit Liner Panels LP06/AB



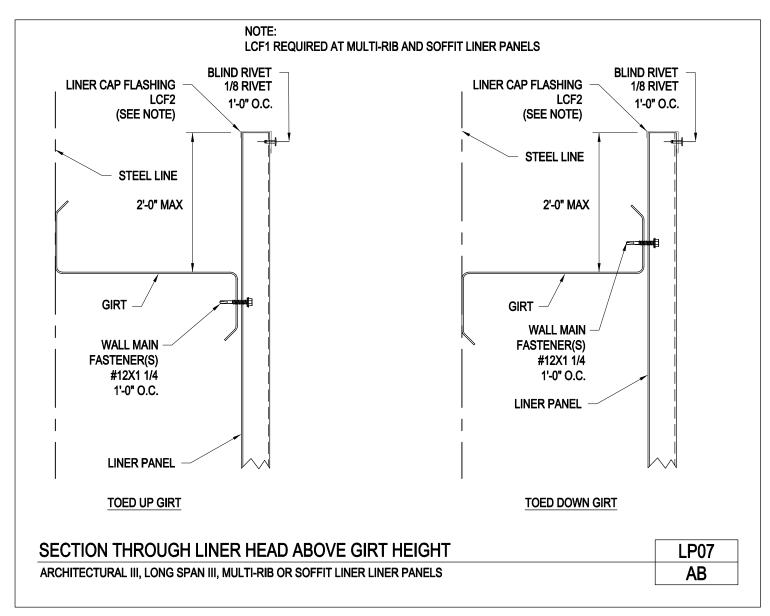
Download the DWG file by clicking here.



LINER PANELS

A NUCOR COMPANY

Section Through Liner Head Above Girt Height Architectural III, Long Span III, Multi-Rib or Soffit Liner Panels LP07/AB



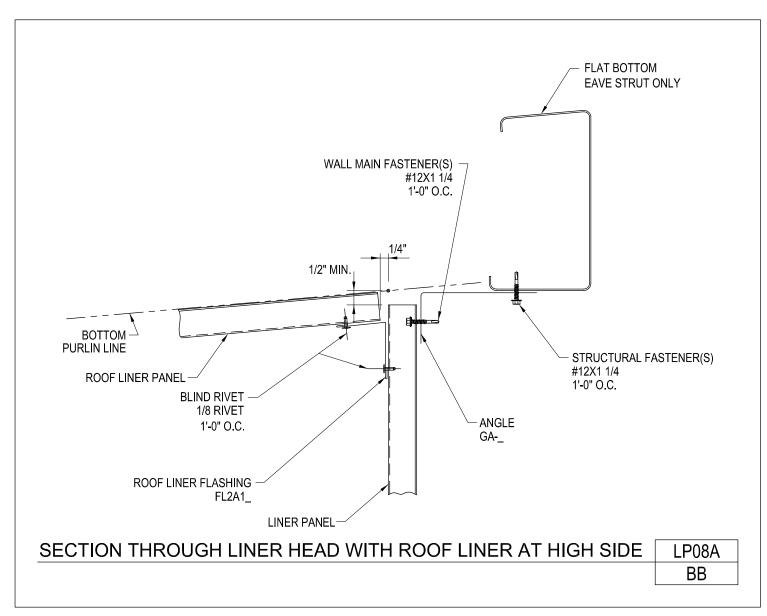
Download the DWG file by clicking here.



LINER PANELS

Section Through Liner Head With Roof Liner at High Side

LP08A/BB



Download the DWG file by clicking here.

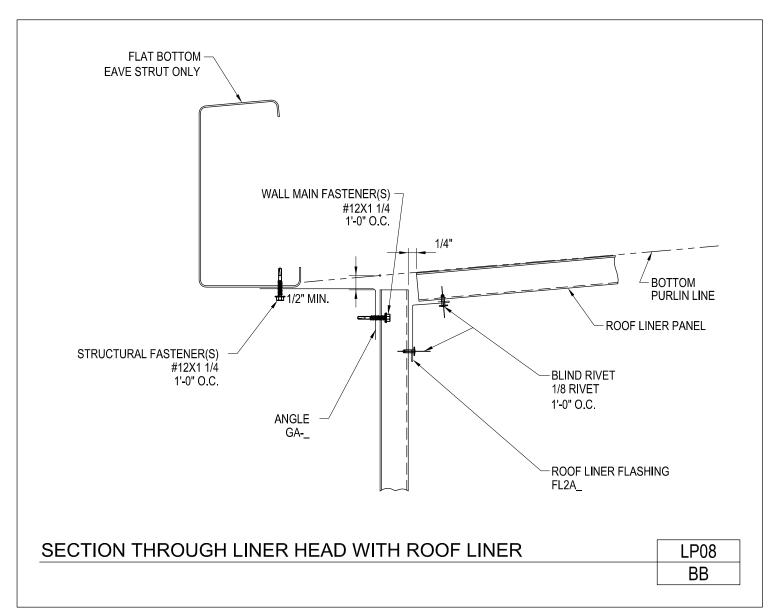


LINER PANELS

\_\_\_\_

Section Through Liner Head With Roof Liner

LP08/BB



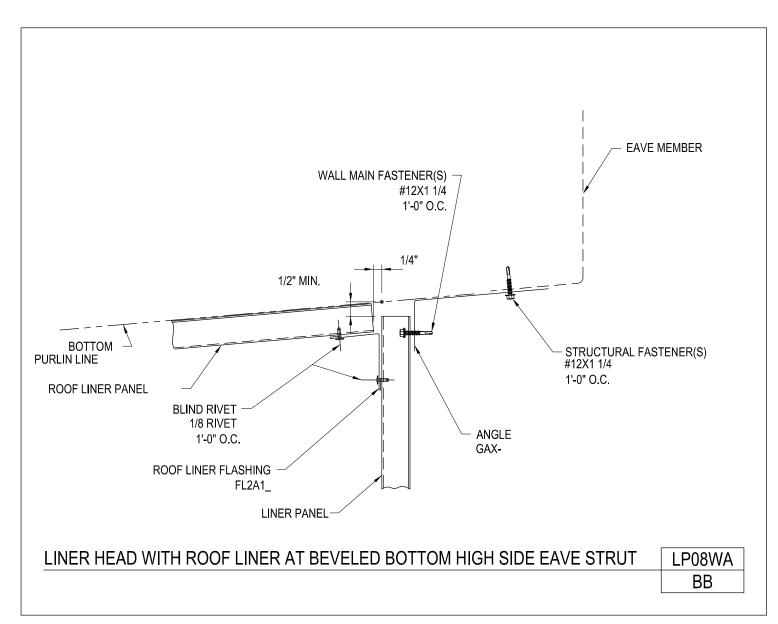
Download the DWG file by clicking here.



LINER PANELS

Liner Head With Roof Liner at Beveled Bottom High Side Eave Strut

LP08WA/BB



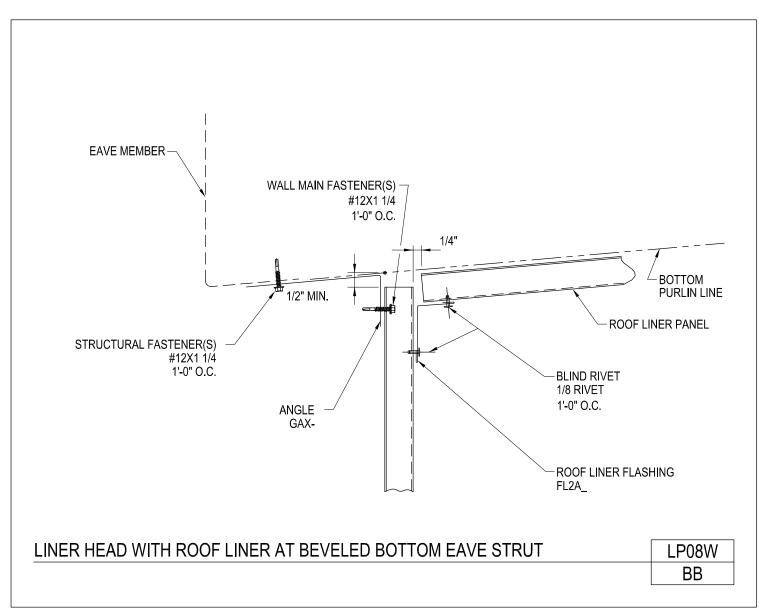
Download the DWG file by clicking here.



LINER PANELS

Liner Head With Roof Liner at Beveled Bottom Eave Strut

LP08W/BB



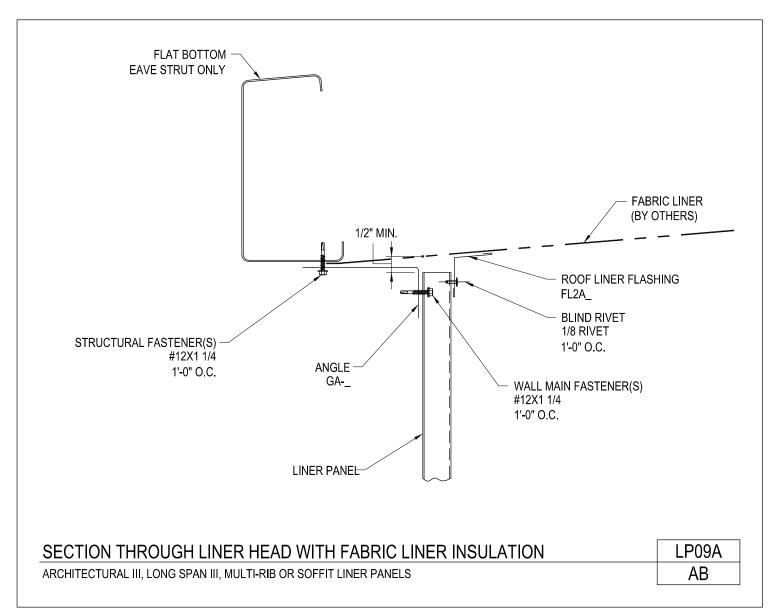
Download the DWG file by clicking here.



LINER PANELS

A NUCOR COMPANY

Section Through Liner Head With Fabric Liner Insulation Architectural III, Long Span III, Multi-Rib or Soffit Liner Panels LP09A/AB

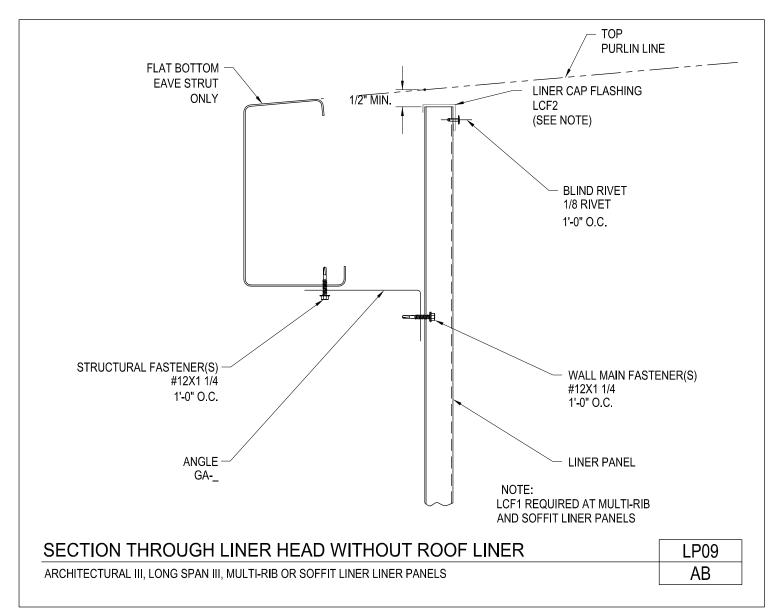


Download the DWG file by clicking here.



**LINER PANELS** 

Section Through Roof Liner Head Without Roof Liner Architectural III, Long Span III, Multi-Rib or Soffit Liner Panels LP09/AB



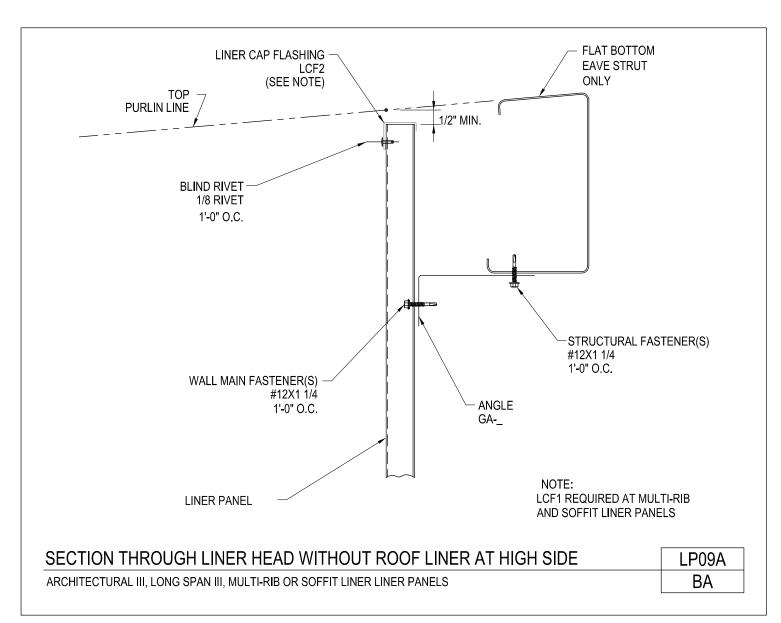
Download the DWG file by clicking here.



LINER PANELS

A NUCOR COMPANY

Section Through Liner Head Without Roof Liner at High Side Architectural III, Long Span III, Multi-Rib or Soffit Liner Panels LP09A/BA

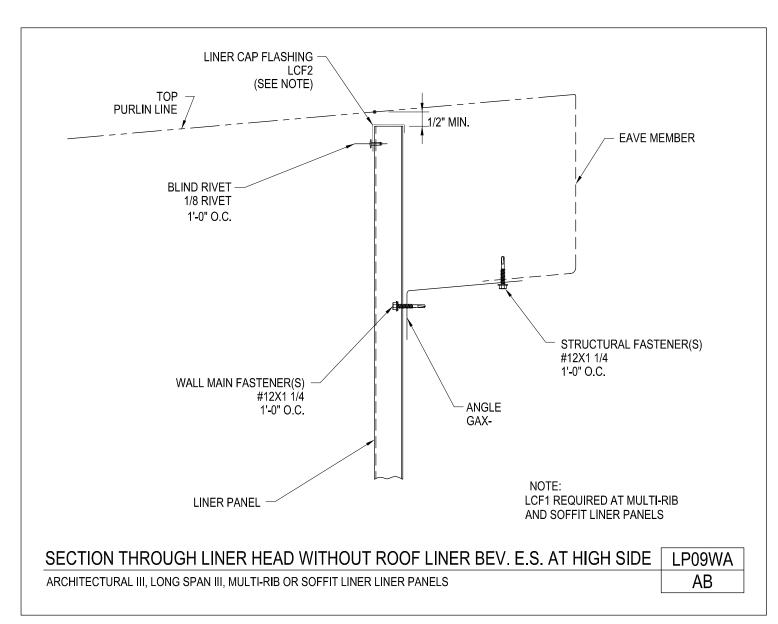


Download the DWG file by clicking here.



LINER PANELS

Section Through Liner Head Without Roof Liner Beveled E.S. at High Side Archtectural III, Long Span III, Multi-Rib or Soffity Liner Panels LP09WA/AB



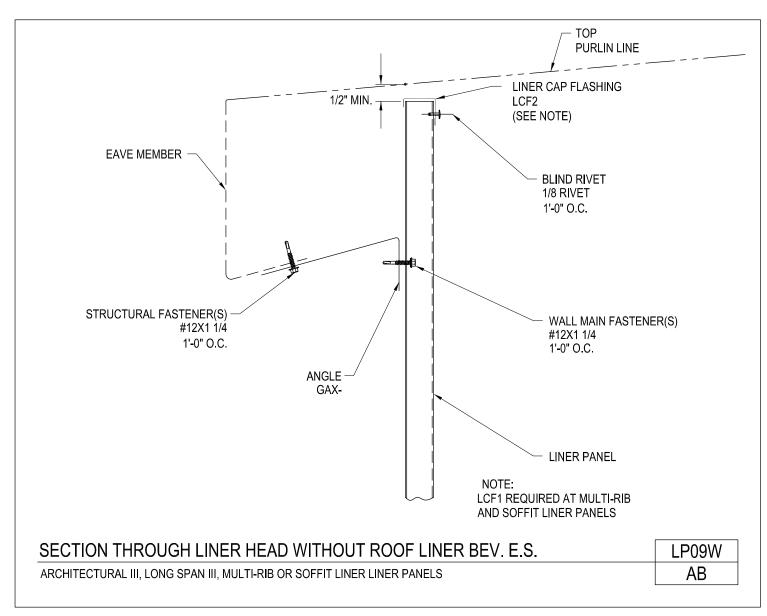
Download the DWG file by clicking here.



LINER PANELS

A NUCOR COMPANY

Section Through Liner Head Without Roof Liner Beveled E.S. Archtectural III, Long Span III, Multi-Rib or Soffit Liner Panels LP09W/AB



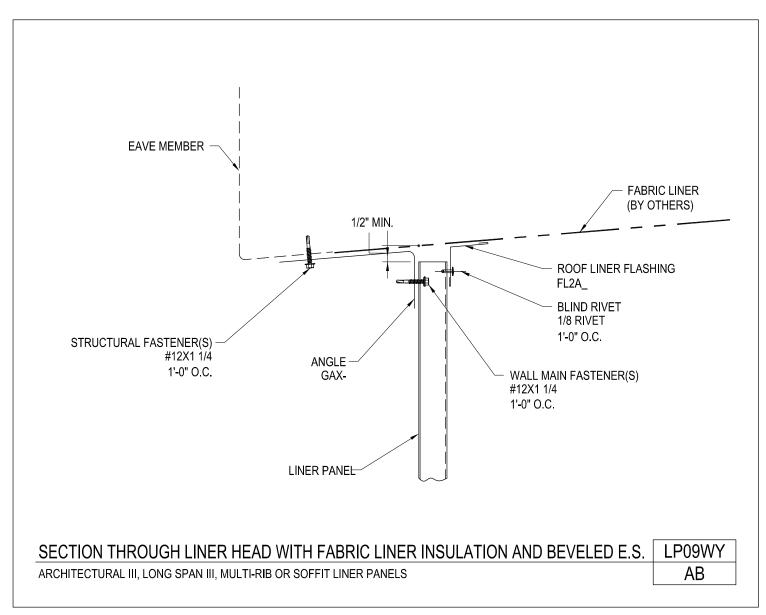
Download the DWG file by clicking here.



LINER PANELS

A NUCOR COMPANY

Section Through Liner Head With Fabric Liner Insulation and Beveled E.S. Archtectural III, Long Span III, Multi-Rib or Soffit Liner Panels LP09WY/AB

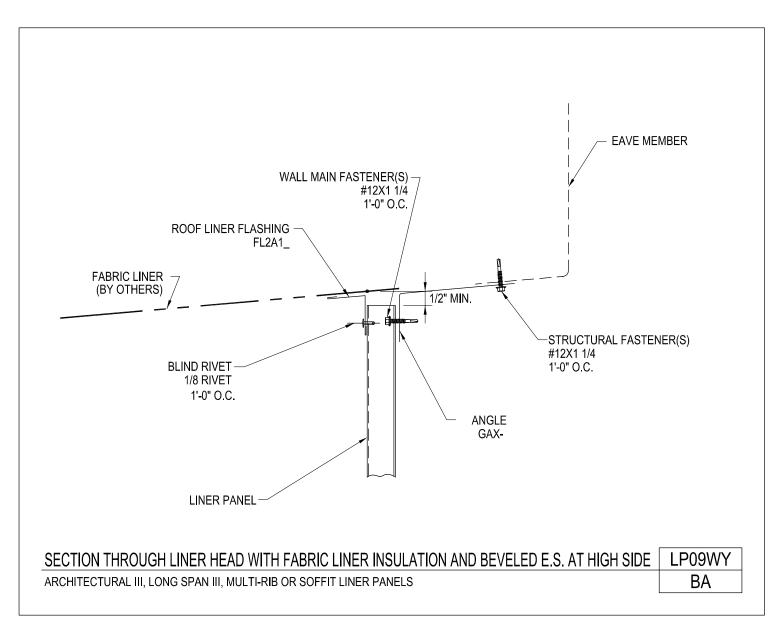


Download the DWG file by clicking here.



LINER PANELS

Section Through Liner Head With Fabric Liner Insulation and Beveled E.S. at High Side Archtectural III, Long Span III, Multi-Rib or Soffit Liner Panels LP09WY/BA



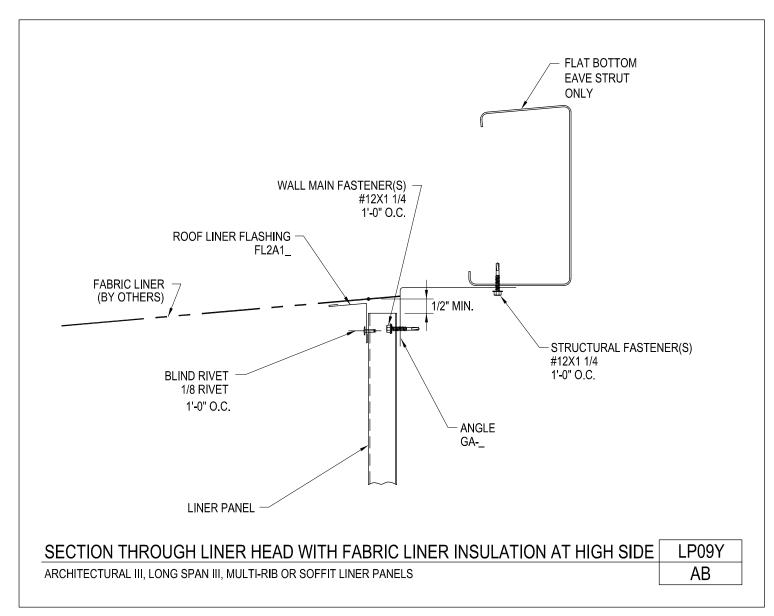
Download the DWG file by clicking here.



LINER PANELS

ATTOCOM ANT

Section Through Liner Head With Fabric Liner Insulation at High Side Architectural III, Long Span III, Multi-Rib or Soffit Liner Panels LP09Y/AB

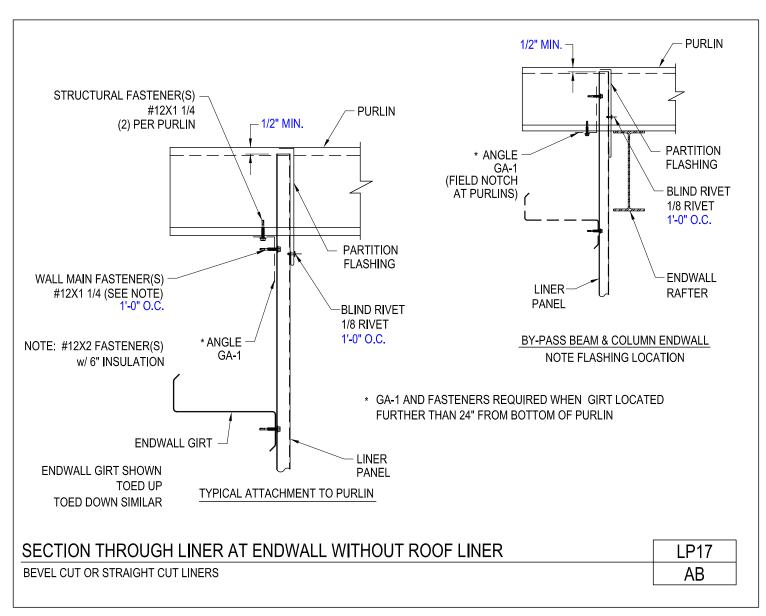


Download the DWG file by clicking here.



LINER PANELS

Section Through Liner at Endwall Without Roof Liner Bevel Cut or Straight Cut Liners LP17/AB



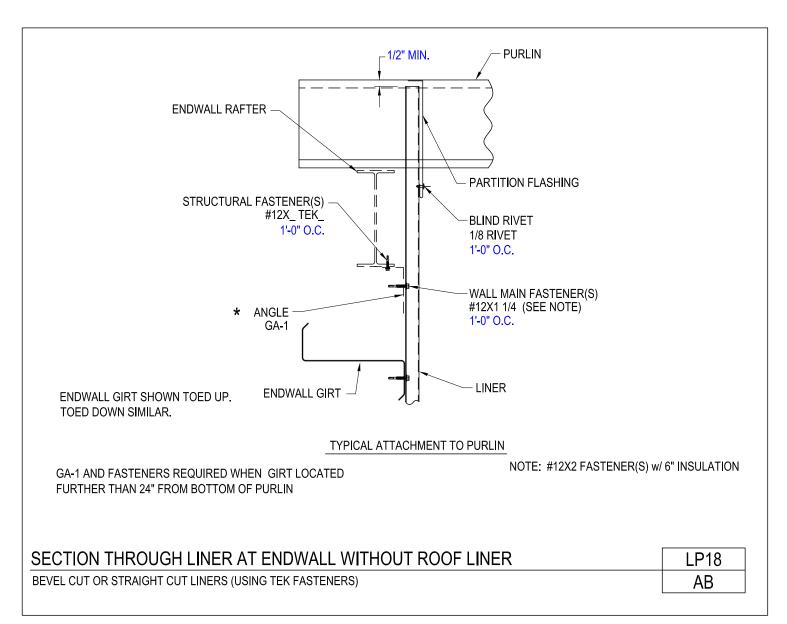
Download the DWG file by clicking here.



LINER PANELS

A NUCOR COMPANY

Section Through Liner at Endwall Without Roof Liner Bevel Cut or Straight Cut Liners (Using Tek Fasteners) LP18/AB

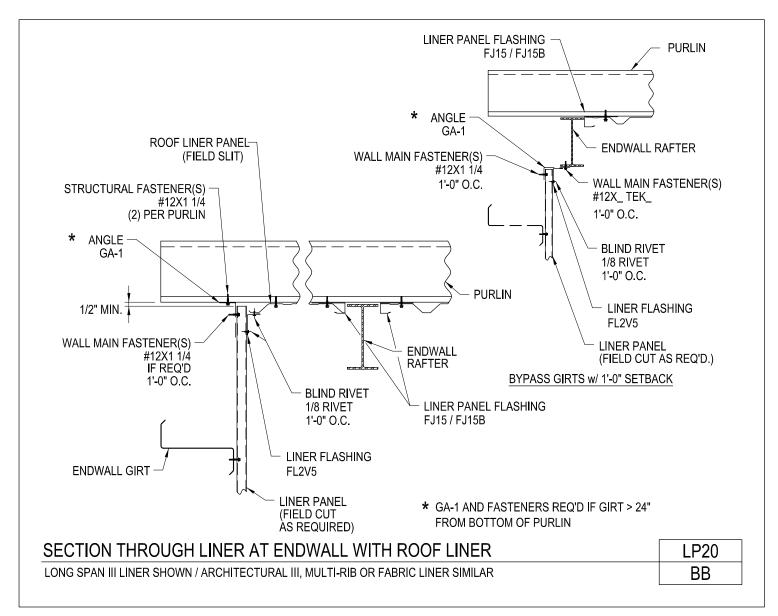


Download the DWG file by clicking here.



LINER PANELS

Section Through Liner at Endwall With Roof Liner Long Span III Liner Shown / Architectural III, Multi-Rib or Fabric Liner Similar LP20/BB



Download the DWG file by clicking here.

To Section Index

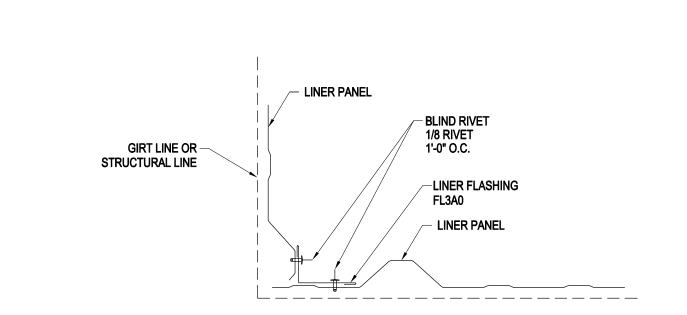
Revised: 6-30-2018



LINER PANELS

A NUCOR COMPANY

Liner Panel Corner Detail Long Span III Shown, Arhcitectural III or Multi-Rib Liner Similar LP29R/AB



LINER PANEL CORNER DETAIL
LONG SPAN III SHOWN. ARCHITECTURAL III OR MULTI-RIB LINER SIMILAR

LP29R

AB

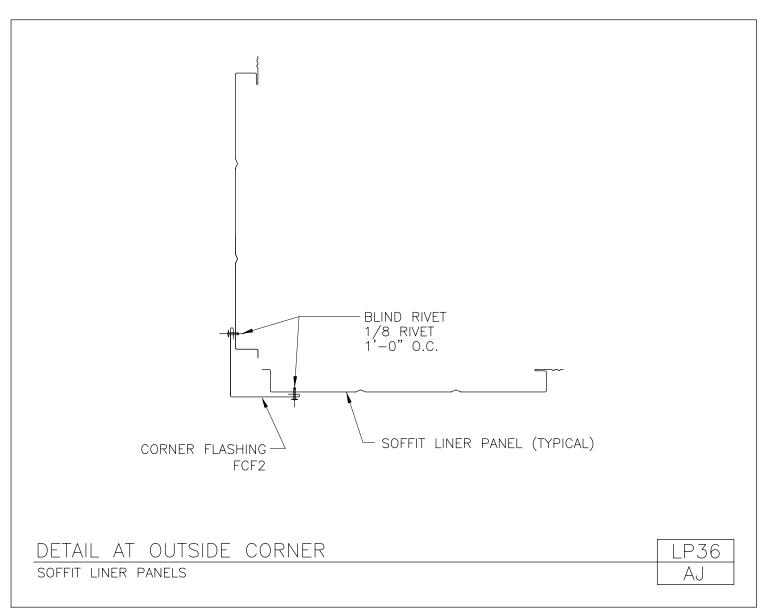
Download the DWG file by clicking here.



LINER PANELS

A NUCOR COMPANY

Detail at Outside Corner Soffit Liner Panels LP36/AJ



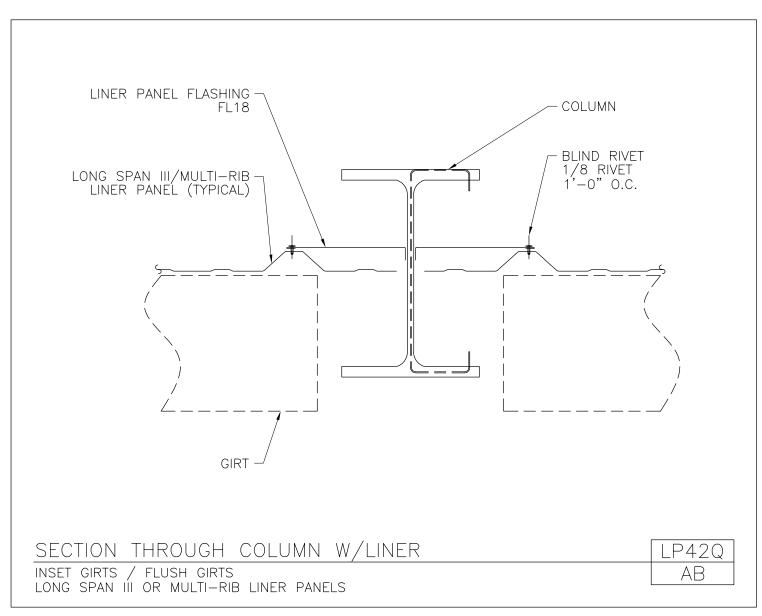
Download the DWG file by clicking here.



LINER PANELS

A NUCOR COMPANY

Section Through Column w/ Liner
Inset Girts / Flush Girts - Long Span III or Multi-Rib Liner Panels
LP42Q/AB



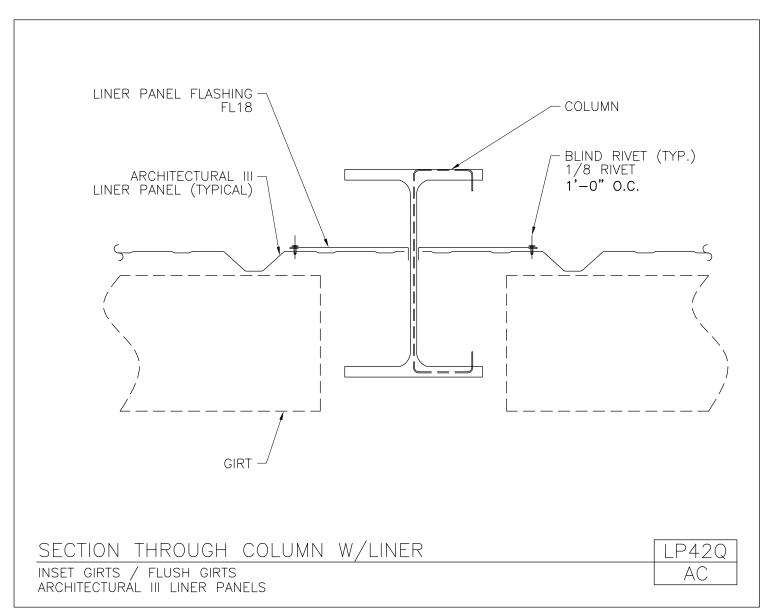
Download the DWG file by clicking here.



LINER PANELS

A NUCOR COMPANY

Section Through Column w/ Liner Inset Girts / Flush Girts - Architectural III Liner Panels LP42Q/AC



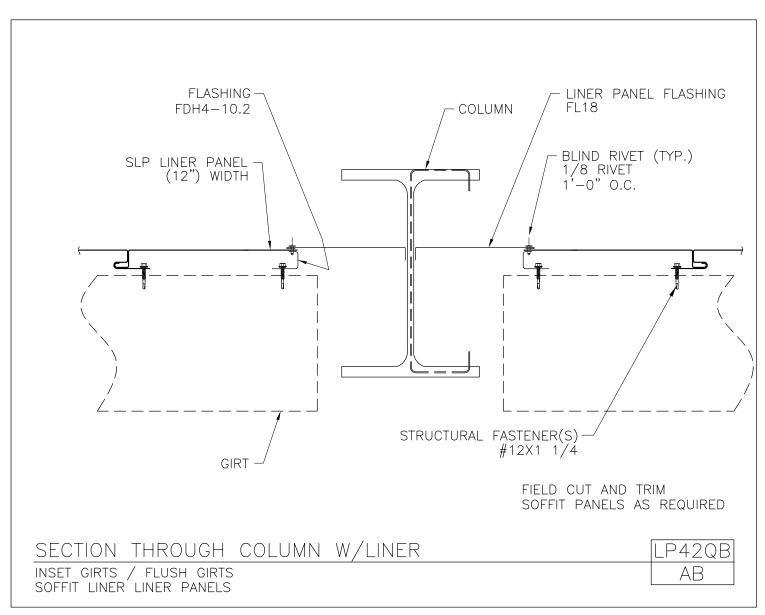
Download the DWG file by clicking here.



LINER PANELS

A NUCOR COMPANY

Section Through Column w/ Liner Inset Girts / Flush Girts - Soffit Liner Panels LP42QB/AB



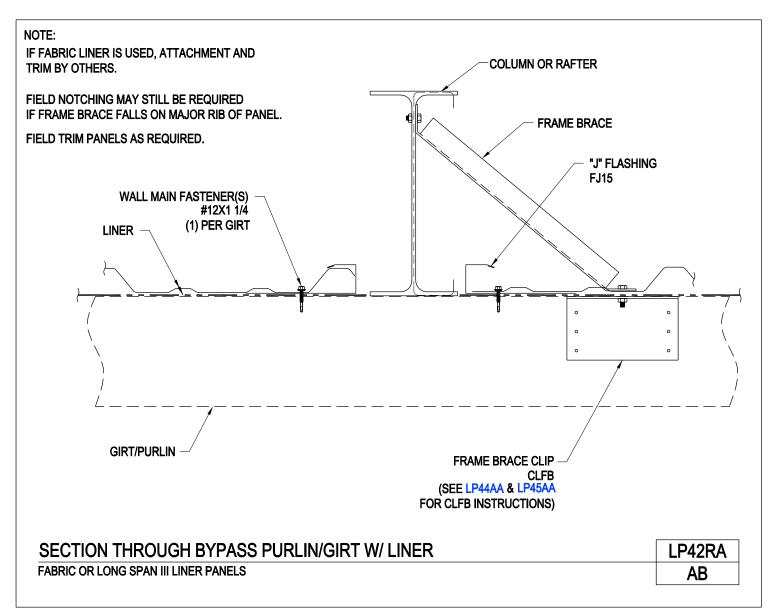
Download the DWG file by clicking here.



LINER PANELS

A NUCOR COMPANY

Section Through Bypass Purlin/Girt w/ Liner Fabric or Long Span III Liner Panels LP42RA/AB



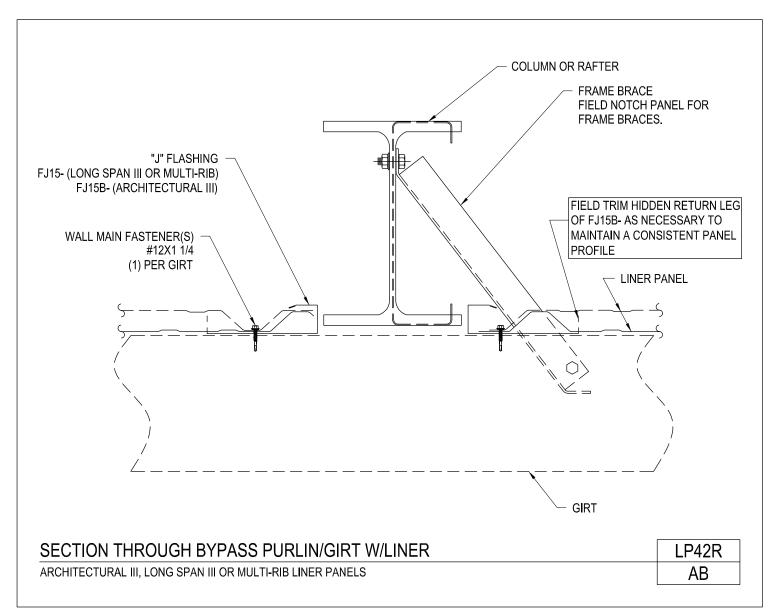
Download the DWG file by clicking here.



**LINER PANELS** 

A NUCOR COMPANY

Section Through Bypass Purlin/Girt w/ Liner Architectural III, Long Span III or Multi-Rib Liner Panels LP42R/AB



Download the DWG file by clicking here.

To Section Index

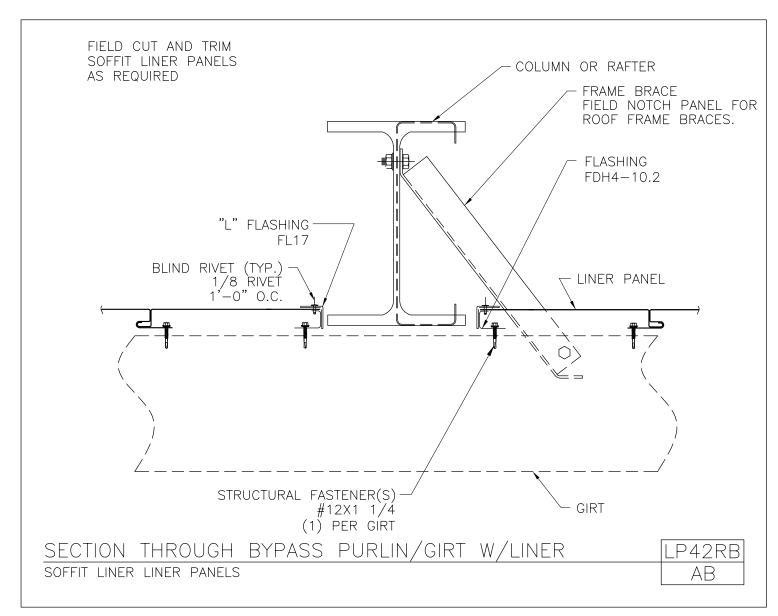
Revised: 6-30-2018



LINER PANELS

A NUCOR COMPANY

Section Through Bypass Purlin/Girt w/ Liner Soffit Liner Panels LP42RB/AB



Download the DWG file by clicking here.



LINER PANELS

A NUCOR COMPANY

Installation Instructions for Frame Brace to CLFB Clip For Fabric or Metal Liner LP44/AA

#### INSTALLATION INSTRUCTIONS FOR FRAME BRACE CLIP CLFB FOR USE AT FABRIC AND METAL LINERS

AT EACH END OF FRAME BRACES. TO FRAMES AND PURLINS IN THE NORMAL MANNER AS BUILDING IS ERECTED USING 1/2" A325T BOLTS. INSTALL ALL NUTS SNUG BUT NOT FULLY TIGHTENED AT EACH END OF FRAME BRACE.

- AFTER BUILDING IS COMPLETE AND PLUMB AND BEFORE LINER IS INSTALLED DISCONNECT PURLIN/GIRT END OF THE FRAME BRACES ONLY IN THE BAY WHERE THE LINER (FABRIC OR METAL) IS TO BE INSTALLED. WHEN POSSIBLE LIMIT THE WORK AREA FROM RIDGE TO EAVE FOR EACH BAY. IF FRAME BRACE IS ATTACHED AT A PURLIN/GIRT ENDLAP, REINSTALL THE LAP BOLT, SECURE WITH NUT AND FULLY TIGHTEN.

  B. USING A 1/2" A325T BOLT, CONNECT FRAME BRACE TAB AT FREE END TO NUT ON BOTTOM LEG OF CLFB CLIP.

- O. A. ROTATE CLFB CLIP IN MANNER THAT ALLOWS THE LONG LEG TO ATTACH TO THE PURLIN/GIRT WEB.

  B. POSITION THE CLFB CLIP SO THAT SHORT LEG IS FLUSH WITH THE INSIDE FLANGE OF PURLIN/GIRT. FRAME BRACE TAB WILL BE BENT AS REQUIRED.

- A. ATTACH CLFB CLIP TO PURLIN.GIRT WEB USING (6) STRUCTURAL FASTENERS, #12X1 1/4 SDHH IN THE PRE-PUNCHED CLIP HOLES.
- AT THE TIME OF LINER (FABRIC OR METAL) INSTALLATION, TEMPORARILY DISCONNECT FRAME BRACES FROM THE CLFB CLIP ONLY IN THE BAY WHERE THE LINER IS TO BE INSTALLED. WHEN POSSIBLE LIMIT THE WORK AREA FROM RIDGE TO EAVE FOR EACH BAY.
  - A. DISCONNECT FRAME BRACE FROM THE CLFB CLIP BY REMOVING THE 1/2" A325T BOLT (DO NOT DISCARD BOLT).

INSTALL LINER ACCORDING TO MANUFACTURERS INSTRUCTIONS.

- B. REATTACH EACH FRAME BRACE TO THE CLIP IMMEDIATELY AFTER THE LINER INSTALLATION IS COMPLETE RE—USING THE 1/2"ø A325T BOLT. NOTE: 1/2"ø HOLE IS REQUIRED IN FABRIC LINER AT BOLT LOCATION, SEE FOLLOWING INSTRUCTIONS FOR METAL LINER.
  C. FULLY TIGHTEN THE BOLTS ON BOTH ENDS OF FRAME BRACE.
  D. SECURE ALL FRAME BRACES IN THE WORK AREA BEFORE PROCEEDING.

#### INSTALLATION INSTRUCTIONS FOR LINER ON RETROFIT CONSTRUCTION

FOLLOW STEPS 2 AND 3 FROM THE "INSTALLATION INSTRUCTIONS FOR FRAME BRACE CLIP CLFB FOR USE AT FABRIC AND METAL LINERS"

- S:

  1. IF BOLTS LOCATED IN THE WEB OF THE PURLIN/GIRT INTERFERES WITH THE PLACEMENT OF A CLFB CLIP;

  A. TEMPORARILY REMOVE ONLY THE INTERFERING BOLTS FROM THE PURLIN/GIRT WEB.

  B. ATTACH CLFB CLIP PER STEPS 3 AND 4 OF THE "INSTALLATION INSTRUCTIONS FOR FRAME BRACE CLIP CLFB FOR USE AT FABRIC AND METAL LINERS"

  C. DRILL 9/16" DIAMETER HOLE THROUGH THE LONG LEG OF THE CLFB CLIP AT THE LOCATIONS OF THE REMOVED BOLTS.

  D. REINSTALL THE REMOVED BOLTS AT THEIR ORIGINAL LOCATION AND FULLY TIGHTEN.
- 2. IF A PRE-PUNCHED HOLE IN THE CLFB CLIP ALIGNS WITH A PURLIN/GIRT WEB HOLE;

  A. RELOCATE THE FASTENER AS CLOSE AS POSSIBLE TO ITS DESIGNATED LOCATION.

  1. DRILL A NEW 1/4" DIAMETER HOLE IN THE CLFB CLIP AS CLOSE AS POSSIBLE TO THE UNUSABLE PRE-PUNCHED HOLE AND INSTALL FASTENER AS REQUIRED.

  2. OR INSTALL A #12X1 1/2 SOHHTS STRUCTURAL FASTENER AS CLOSE AS POSSIBLE THROUGH THE CLFB CLIP INTO PURLIN/GIRT WEB AS CLOSE AS POSSIBLE TO THE UNUSABLE PRE-PUNCHED HOLE.

  - B. ALL CLFB CLIPS MUST BE ATTACHED TO PURLIN/GIRT WEB WITH (6) STRUCTURAL FASTENERS.

#### ADDITIONAL STEPS REQUIRED FOR METAL LINER PANELS

- 1. MARK AND PRE-DRILL 9/16" DIAMETER HOLES IN METAL LINER PANEL TO BE INSTALLED AT FRAME BRACE ATTACHMENTS TO THE CLFB CLIPS.

  2. IF FRAME BRACE ATTACHMENT HOLES ARE LOCATED AT MAJOR RIBS OF THE METAL LINER PANEL;
- - A. CUT THE MAJOR RIB AS REQUIRED AND DRILL 9/16" DIAMETER HOLE (IF NECESSARY) TO ACCOMMODATE THE FRAME BRACE ATTACHMENT TO THE CLFB CLIP.
- 3. MAKE COSMETIC REPAIRS TO METAL LINER AS NEEDED.

INSTALLATION INSTRUCTIONS FOR FRAME BRACE TO CLFB CLIP

LP44 AA

FOR FABRIC OR METAL LINER

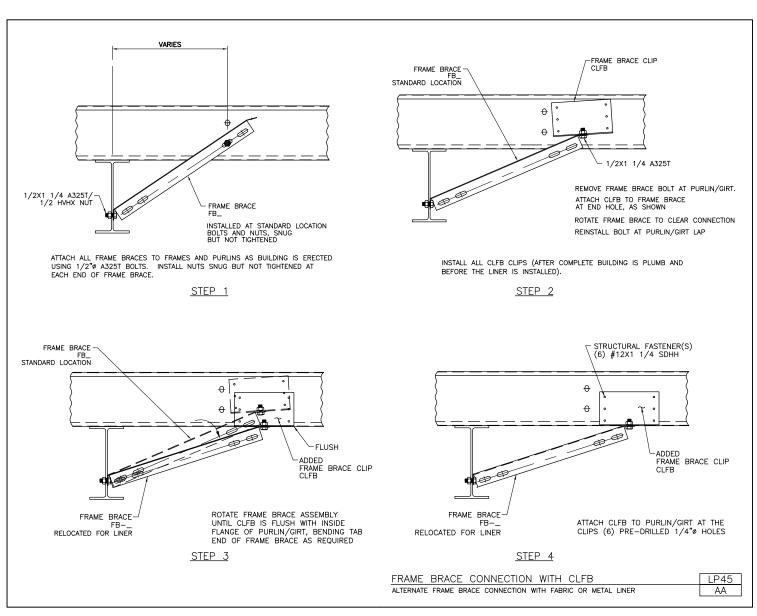
Download the DWG file by clicking here.



LINER PANELS

A NUCOR COMPANY

Frame Brace Connection with CLFB Alternate Frame Brace Connection with Fabric or Metal Liner LP45/AA



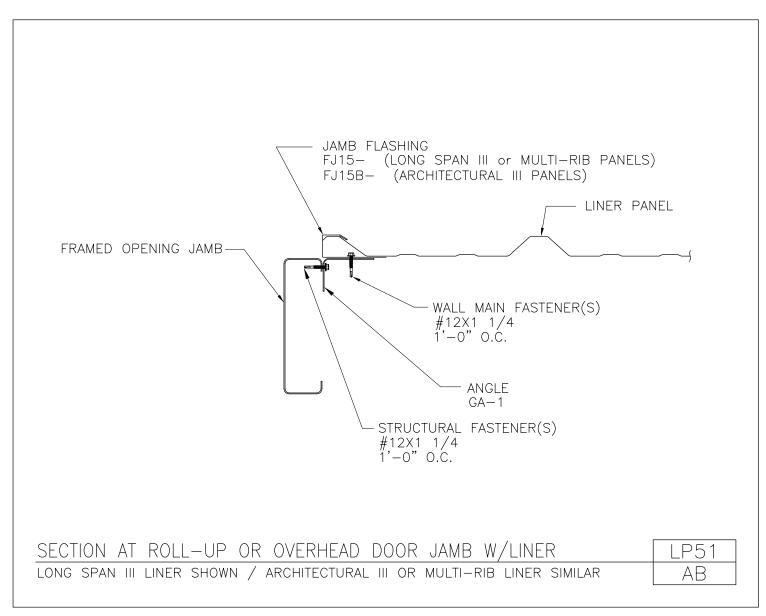
Download the DWG file by clicking here.



LINER PANELS

A NUCOR COMPANY

Section at Roll-Up or Overhead Door Jamb w/ Liner Long Span III Liner Shown / Architectural III or Multi-Rib Liner Similar LP51/AB

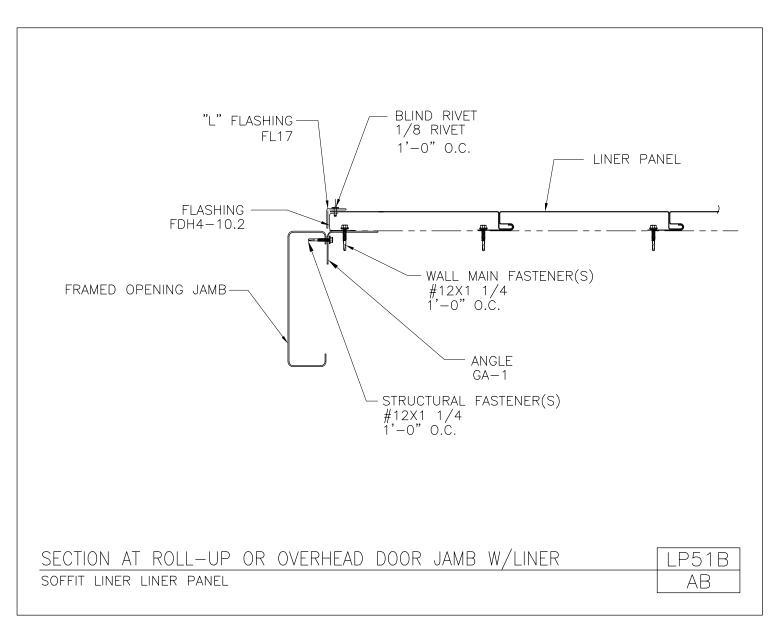


Download the DWG file by clicking here.



LINER PANELS

Section at Roll-Up or Overhead Door Jamb w/ Liner Soffit Liner Panels LP51B/AB



Download the DWG file by clicking here.

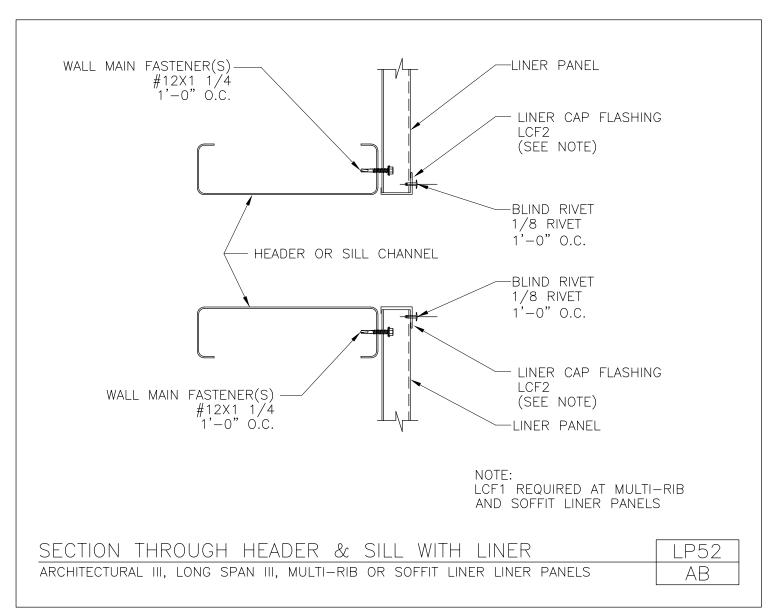
# AMERICAN BUILDINGS

## **PRODUCT MANUAL**

LINER PANELS

A NUCOR COMPANY

Section Through Header & Sill With Liner Architectural III, Long Span III, Multi-Rib or Soffit Liner Panels LP52/AB



Download the DWG file by clicking here.

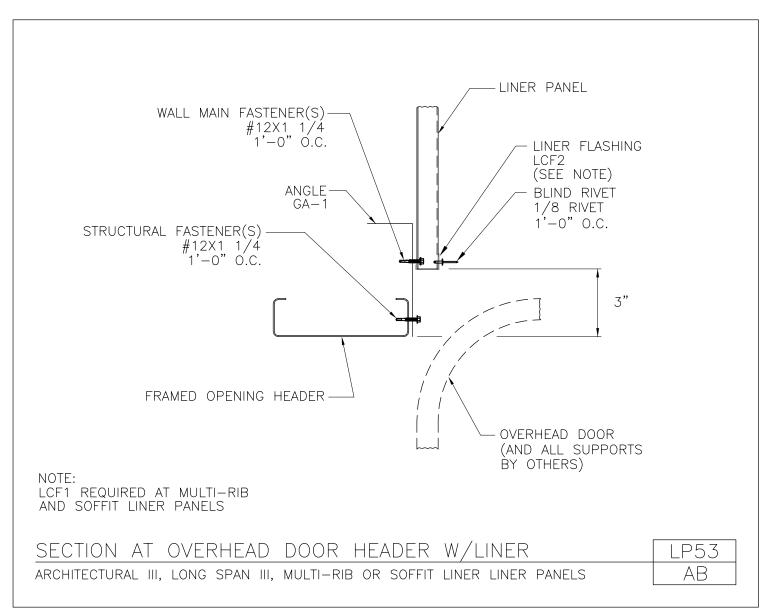
# AMERICAN BUILDINGS

# **PRODUCT MANUAL**

LINER PANELS

A NUCOR COMPANY

Section at Overhead Door Header w/ Liner Archtectural III, Long Span III, Multi-Rib or Soffit Liner Panels LP53/AB



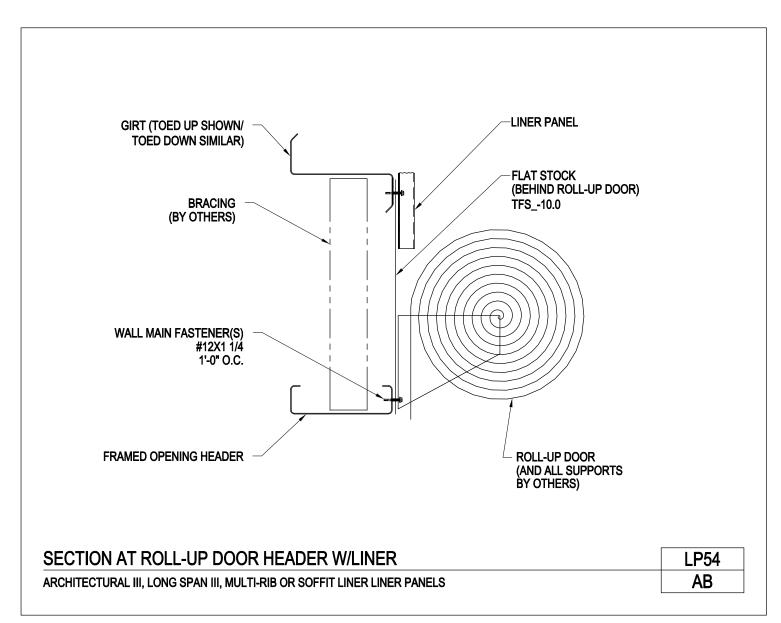
Download the DWG file by clicking here.



LINER PANELS

A NUCOR COMPANY

Section at Roll-Up Door Header w/ Liner Architectural III, Long Span III, Multi-Rib or Soffit Liner Panels LP54/AB



Download the DWG file by clicking here.

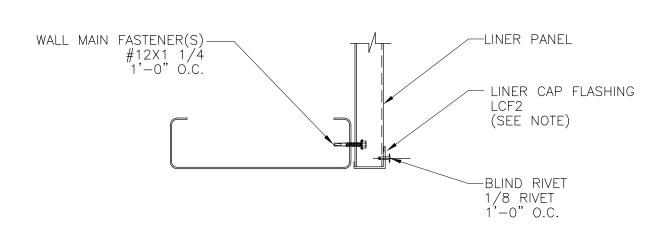
# AMERICAN BUILDINGS

# **PRODUCT MANUAL**

LINER PANELS

A NUCOR COMPANY

Section Through Partially Open Wall at Girt with Flush Panel Architectural III, Long Span III, Multi-Rib or Soffit Liner Panels LP55/AB



NOTE: LCF1 REQUIRED AT MULTI-RIB AND SOFFIT LINER PANELS

SECTION THROUGH PARTIALLY OPEN WALL AT GIRT WITH FLUSH PANEL ARCHITECTURAL III, LONGSPAN III, MULTI-RIB OR SOFFIT LINER LINER PANELS

LP55 AB

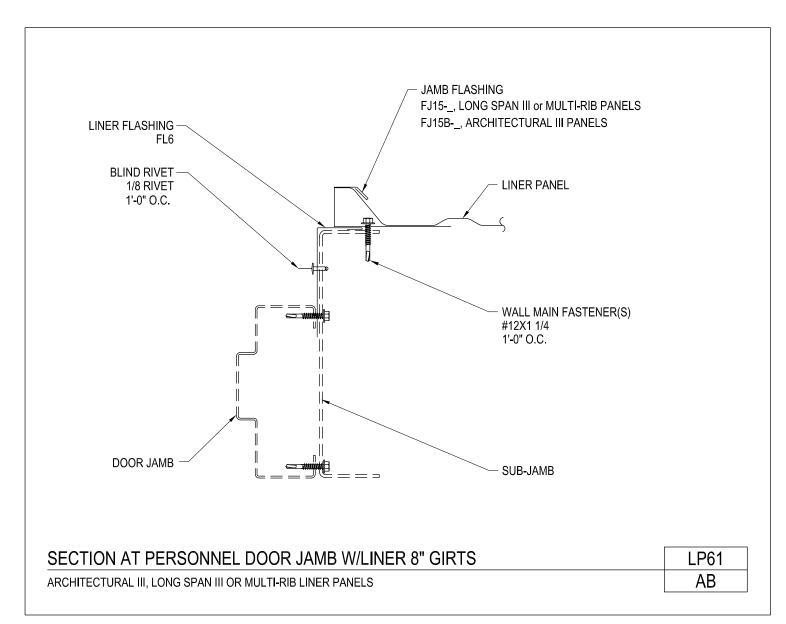
Download the DWG file by clicking here.



**LINER PANELS** 

A NUCOR COMPANY

Section at Personnel Door Jamb w/ Liner 8" Girts Architectural III, Long Span III or Multi-Rib Liner Panels LP61/AB



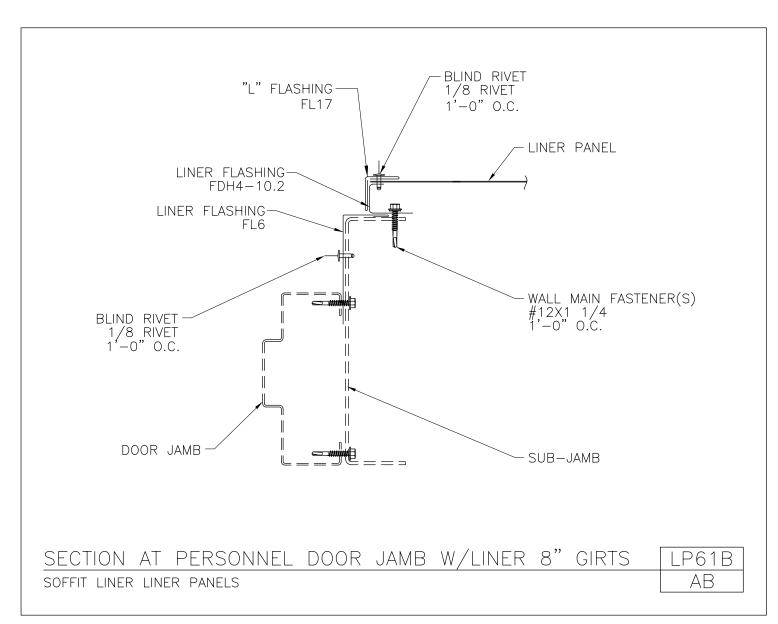
Download the DWG file by clicking here.



LINER PANELS

A NUCOR COMPANY

Section at Personnel Door Jamb w/ Liner 8" Girts Soffit Liner Panels LP61B/AB

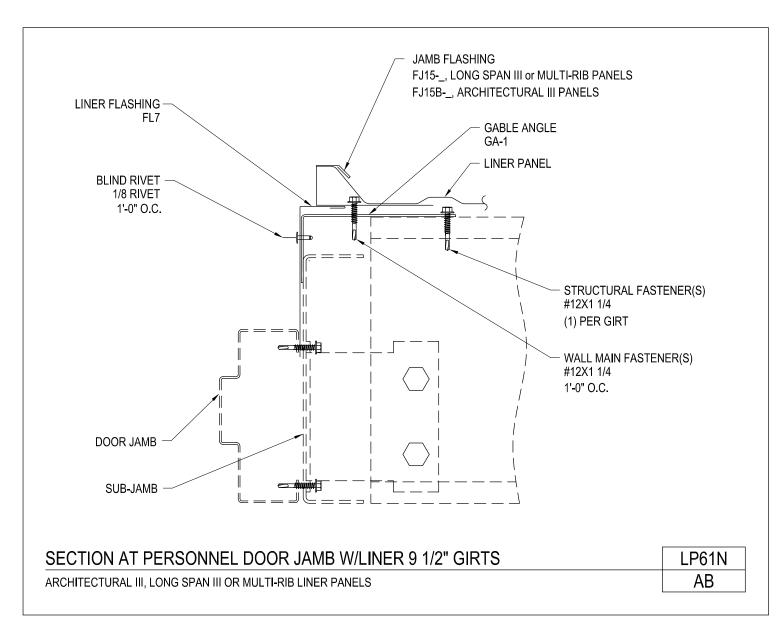


Download the DWG file by clicking here.



**LINER PANELS** 

Section at Personnel Door Jamb w/ Liner 9 1/2" Girts Architectural III, Long Span III, or Multi-Rib Liner Panels LP61N/AB



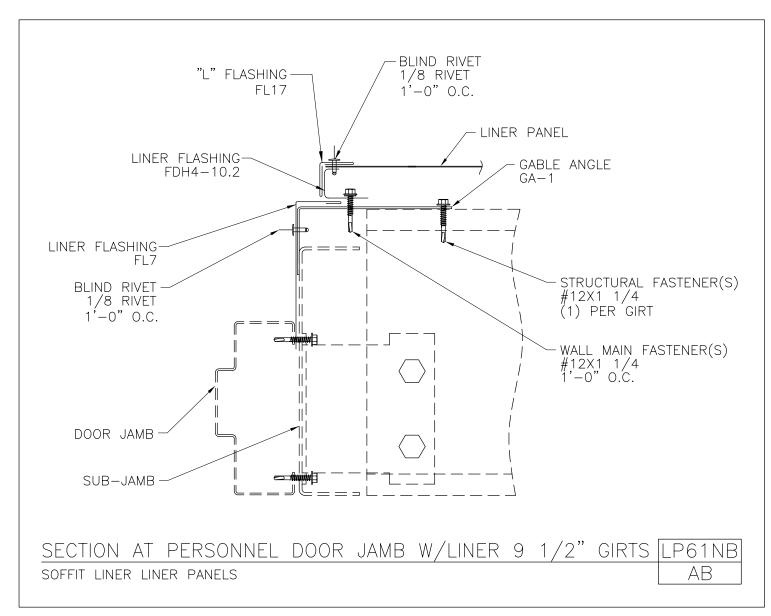
Download the DWG file by clicking here.



LINER PANELS

A NUCOR COMPANY

Section at Personnel Door Jamb w/ Liner 9 1/2" Girts Soffit Liner Panels LP61NB/AB



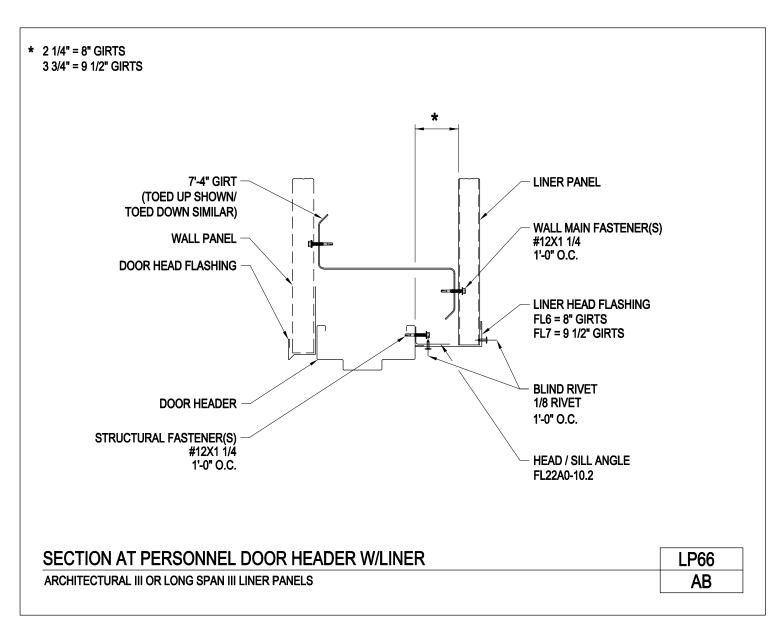
Download the DWG file by clicking here.



LINER PANELS

A NUCOR COMPANY

Section at Personnel Door Header w/ Liner Architectural III or Long Span III Liner Panel LP66/AB



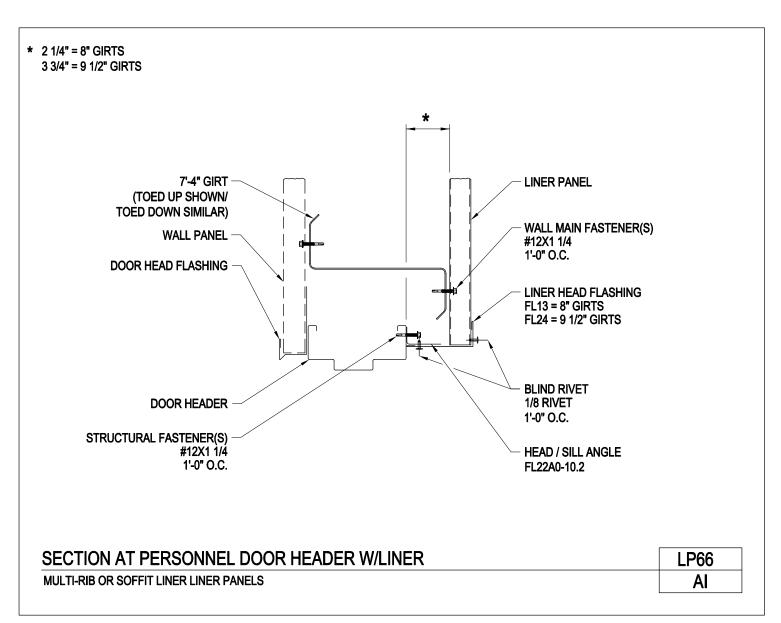
Download the DWG file by clicking here.



LINER PANELS

A NUCOR COMPANY

Section at Personnel Door Header w/ Liner Multi-Rib or Soffit Liner Panels LP66/AI



Download the DWG file by clicking here.

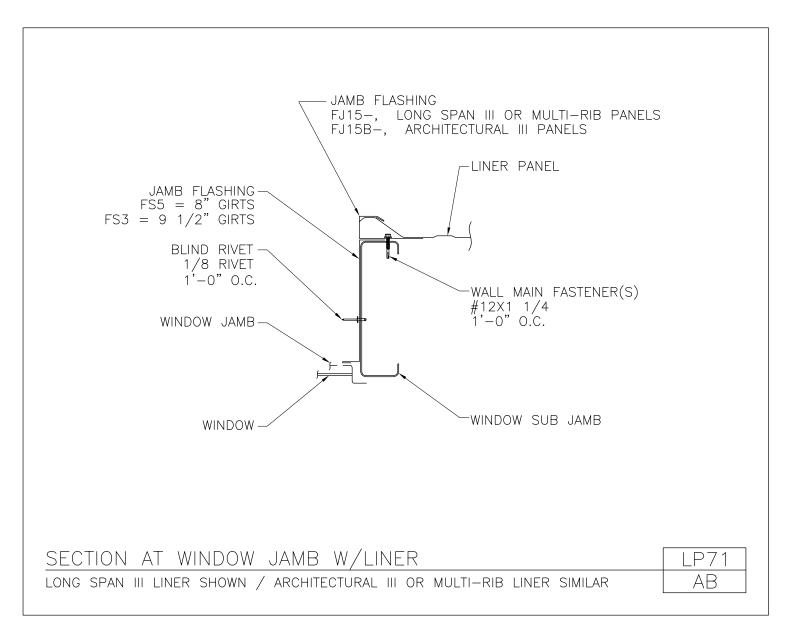
# AMERICAN BUILDINGS

## **PRODUCT MANUAL**

LINER PANELS

A NUCOR COMPANY

Section at Window Jamb w/ Liner Long Span III Liner Shown / Architectural III or Multi-Rib Liner Similar LP71/AB



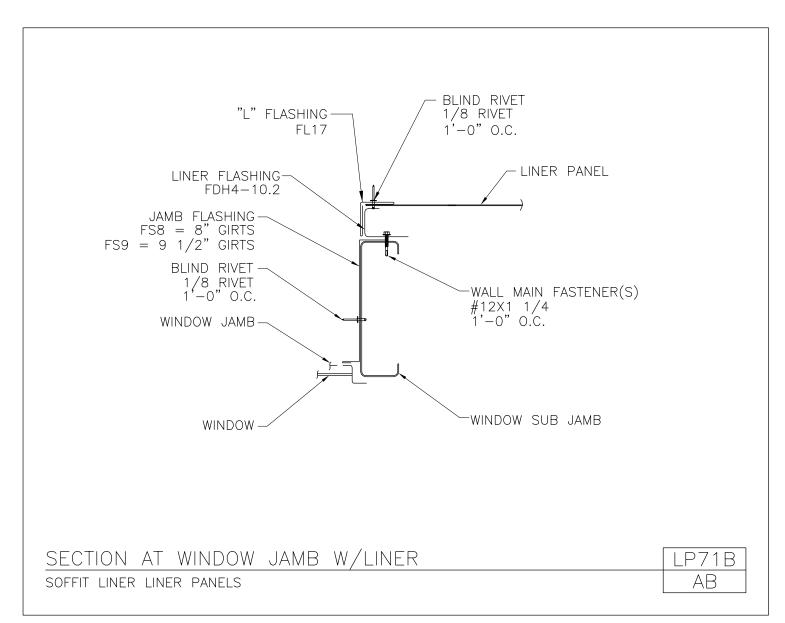
Download the DWG file by clicking here.



LINER PANELS

A NUCOR COMPANY

Section at Window Jamb w/ Liner Soffit Liner Panels LP71B/AB



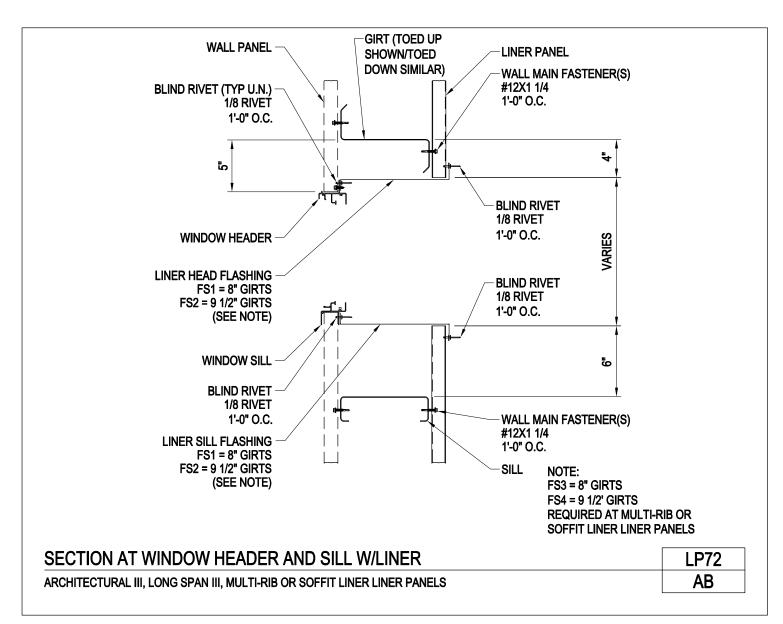
Download the DWG file by clicking here.



LINER PANELS

A NUCOR COMPANY

Section at Window Header and Sill w/ Liner Architectural III, Long Span III, Multi-Rib or Soffit Liner Panel LP72/AB



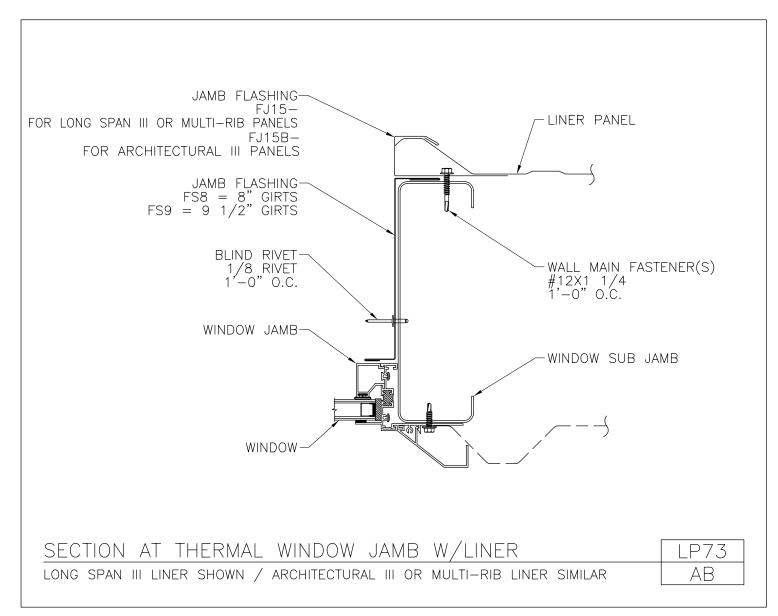
Download the DWG file by clicking here.



LINER PANELS

A NUCOR COMPANY

Section at Thermal Window Jamb w/ Liner Long Span III Liner Shown / Architectural III or Multi-Rib Liner Similar LP73/AB



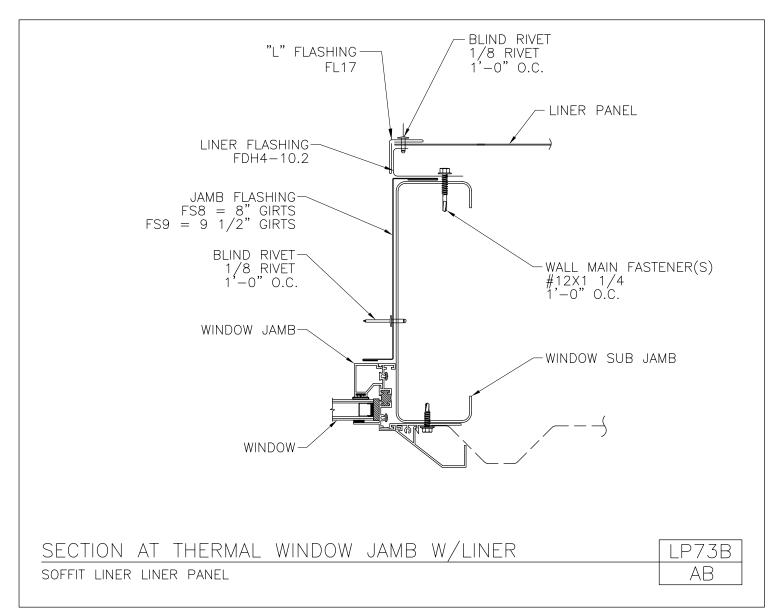
Download the DWG file by clicking here.



LINER PANELS

A NUCOR COMPANY

Section at Thermal Window Jamb w/ Liner Soffit Liner Panel LP73B/AB



Download the DWG file by clicking here.

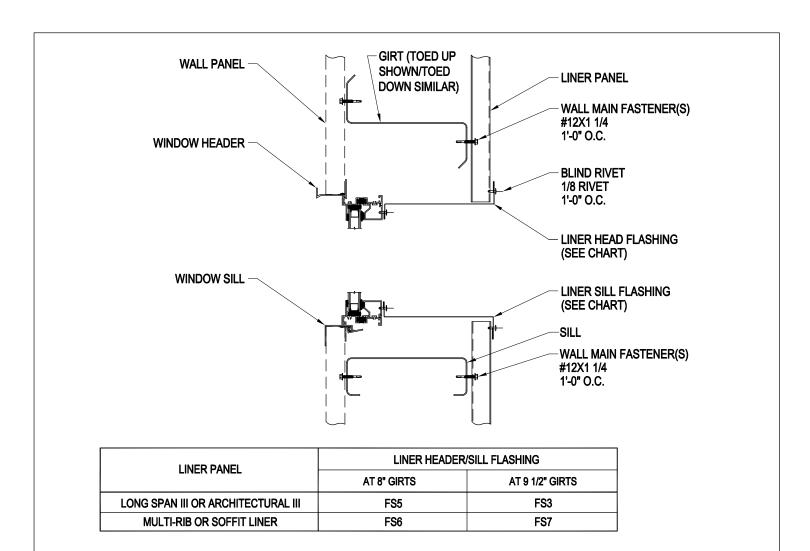


LINER PANELS

LP74 AB

A NUCOR COMPANY

Section at Personnel Door Header w/ Liner Architectural III, Long Span III, Multi-Rib or Soffit Liner Panels LP74/AB



Download the DWG file by clicking here.

SECTION AT THERMAL WINDOW HEADER AND SILL W/LINER

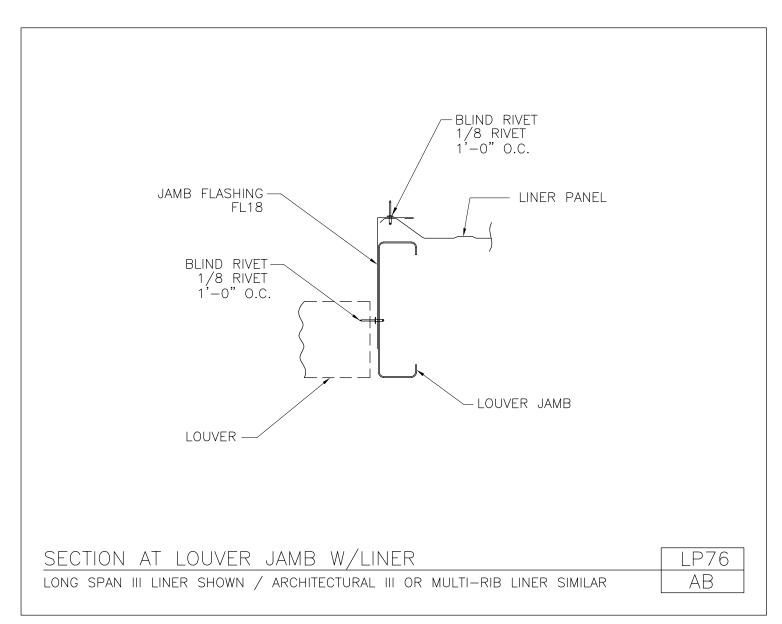
ARCHITECTURAL III, LONG SPAN III, MULTI-RIB OR SOFFIT LINER LINER PANELS



LINER PANELS

A NUCOR COMPANY

Section at Louver Jamb w/ Liner Long Span III Liner Shown / Architectural III or Multi-Rib Liner Similar LP76/AB



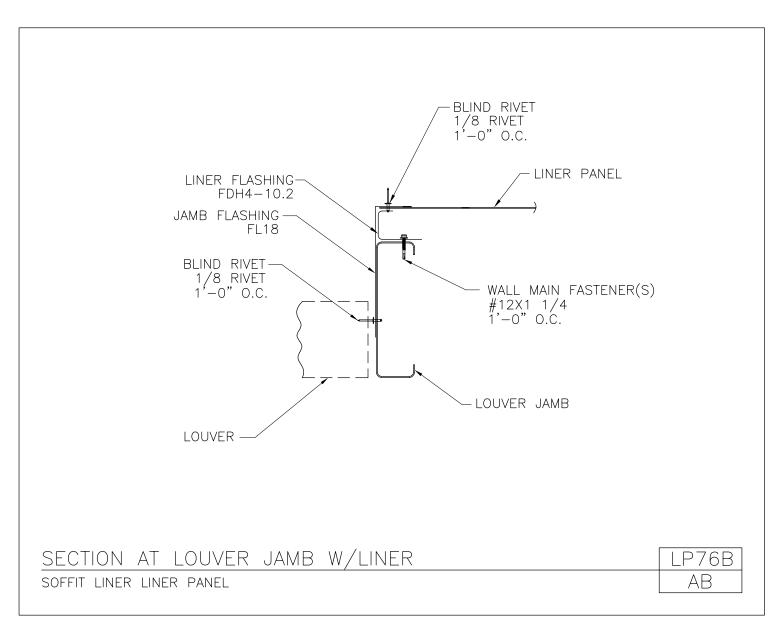
Download the DWG file by clicking here.



LINER PANELS

A NUCOR COMPANY

Section at Louver Jamb w/ Liner Soffit Liner Panel LP76B/AB



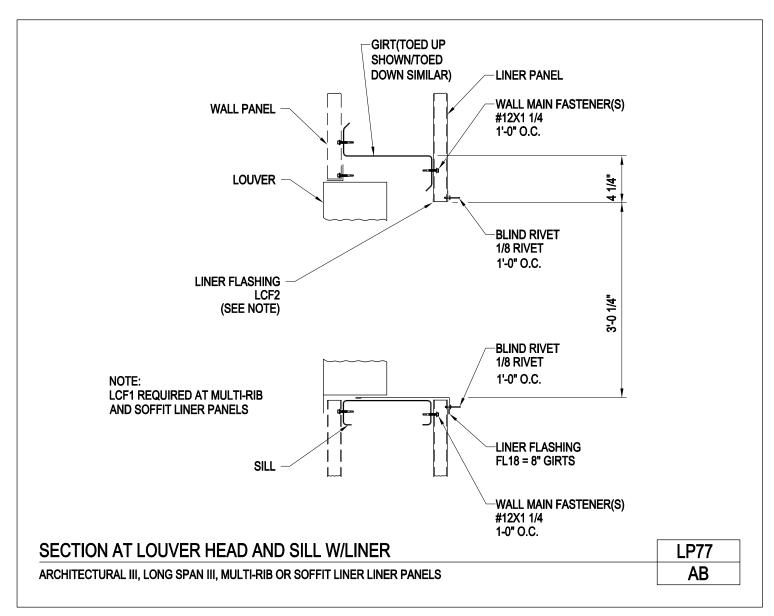
Download the DWG file by clicking here.



LINER PANELS

A NUCOR COMPANY

Section at Louver Head and Sill w/ Liner Archtectural III, Long Span III, Multi-Rib or Soffit Liner Panels LP77/AB



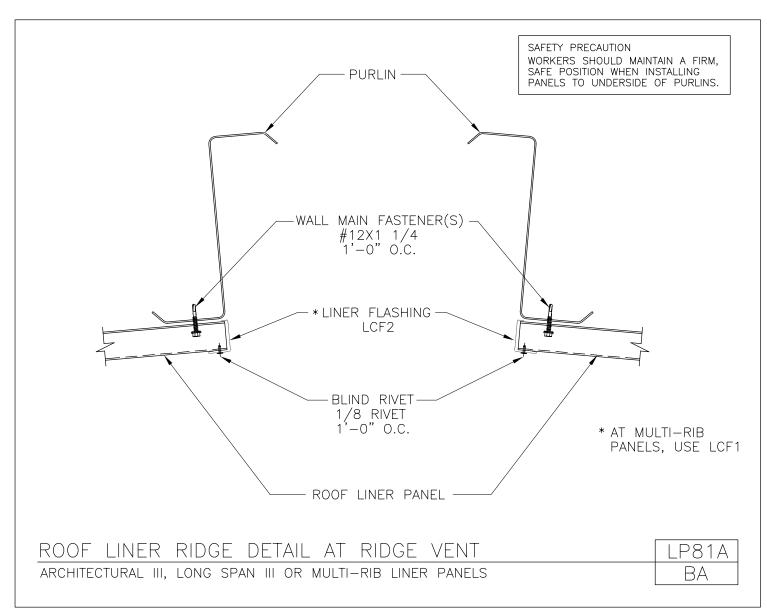
Download the DWG file by clicking here.



LINER PANELS

A NUCOR COMPANY

Roof Liner Ridge Detail at Ridge Vent Architectural III, Long Span III or Multi-Rib Liner Panels LP81A/BA



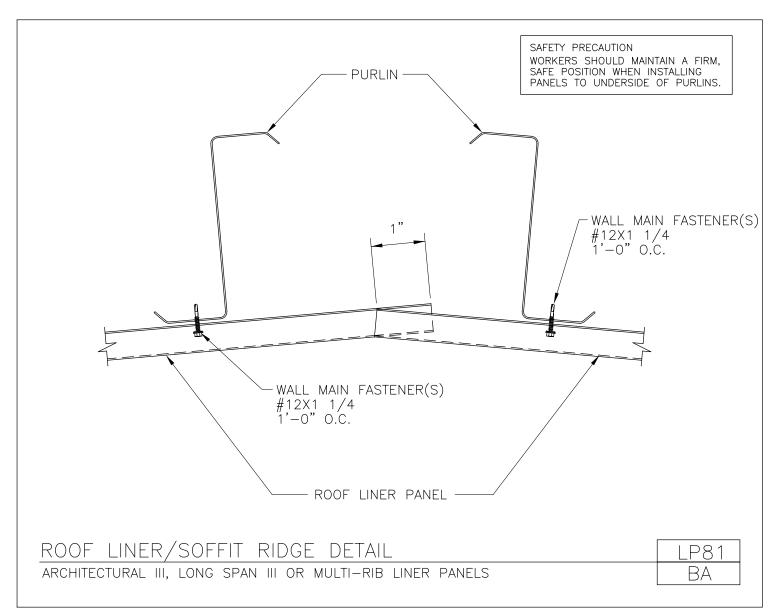
Download the DWG file by clicking here.



LINER PANELS

A NUCOR COMPANY

Roof Liner/Soffit Ridge Detail Architectural III, Long Span III or Multi-Rib Liner Panels LP81/BA



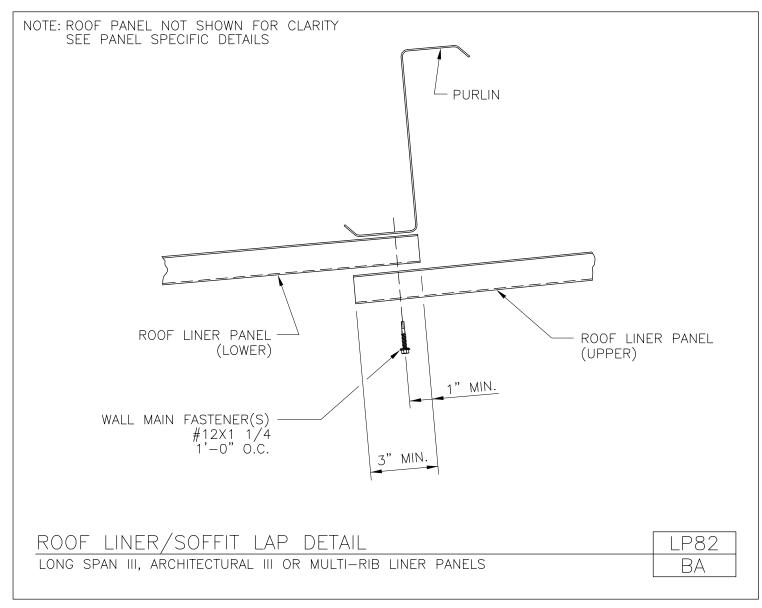
Download the DWG file by clicking here.



LINER PANELS

A NUCOR COMPANY

Roof Liner / Soffit Lap Detail Long Span III, Architectural III or Multi-Rib Liner Panels LP82/BA

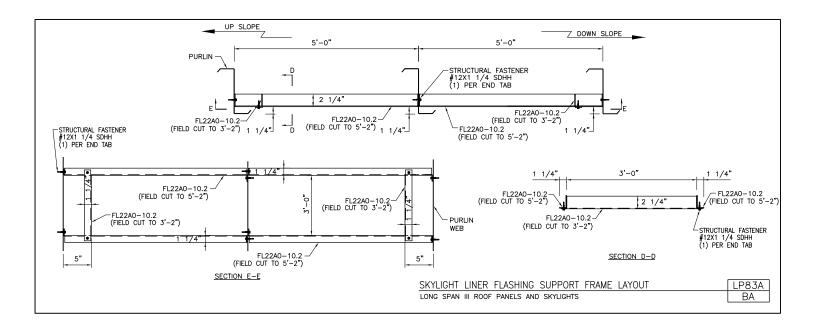


Download the DWG file by clicking here.



LINER PANELS

Skylight Liner Flashing Support Frame Layout Long Span III Roof Panels and Skylights LP83A/BA



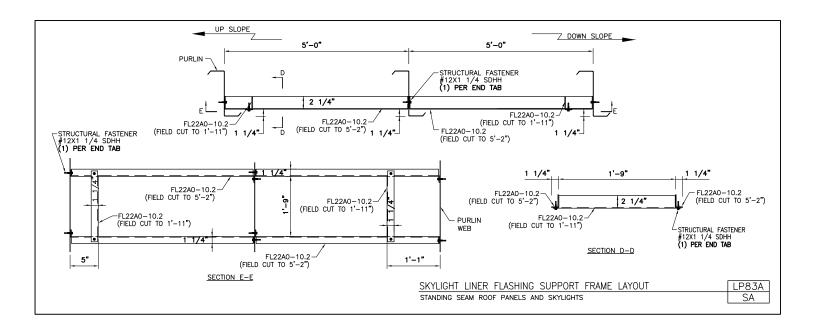
Download the DWG file by clicking here.



LINER PANELS

A NUCOR COMPANY

Skylight Liner Flashing Support Frame Layout Standing Seam Roof Panels and Skylights LP83A/SA



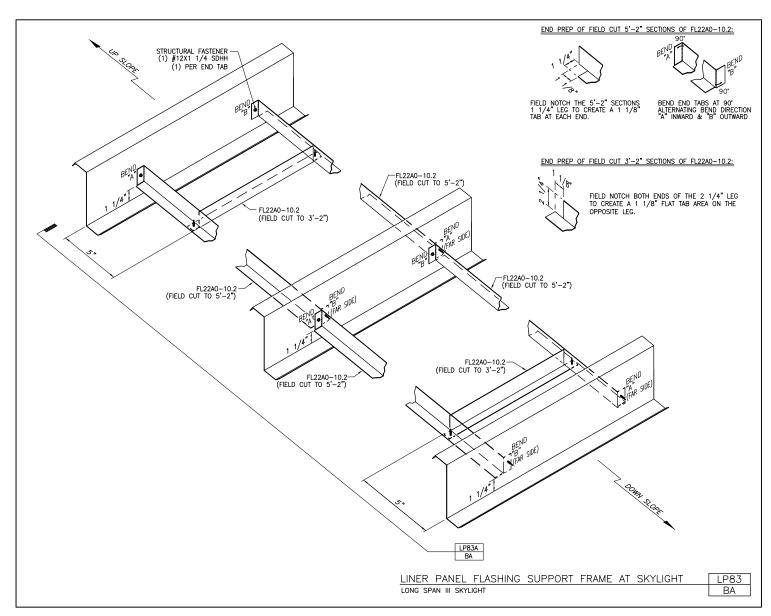
Download the DWG file by clicking here.



LINER PANELS

A NUCOR COMPANY

Liner Panel Flashing Support Frame at Skylight Long Span III Skylight LP83/BA



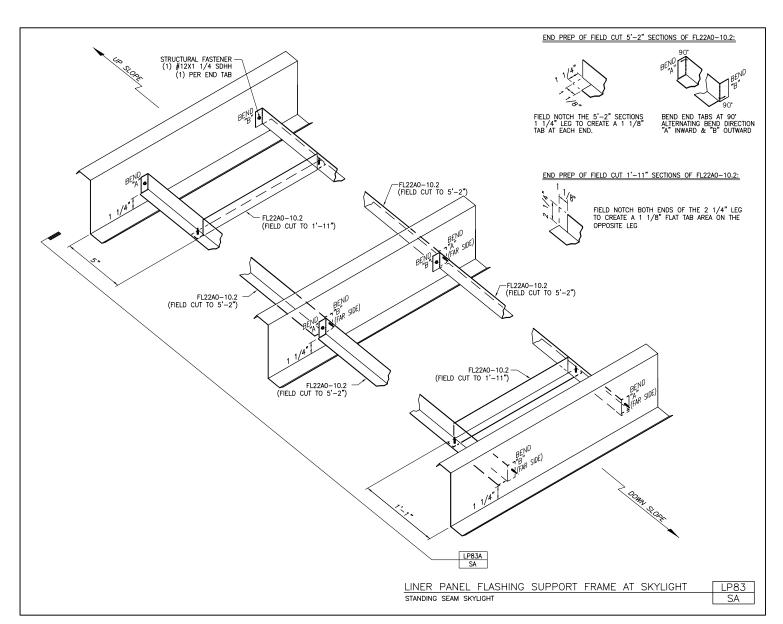
Download the DWG file by clicking here.



LINER PANELS

A NUCOR COMPANY

Liner Panel Flashing Support Frame at Skylight Standing Seam Skylight LP83/SA



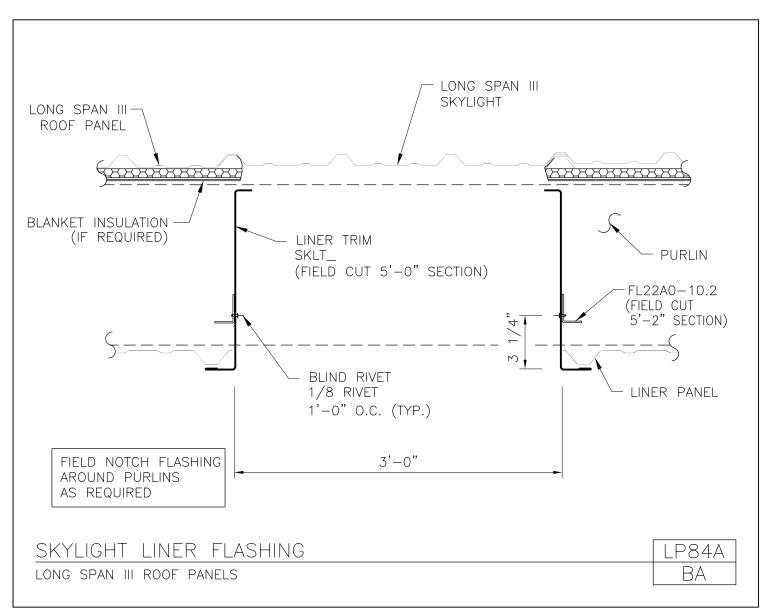
Download the DWG file by clicking here.



LINER PANELS

A NUCOR COMPANY

Skylight Liner Flashing Long Span III Roof Panels LP84A/BA



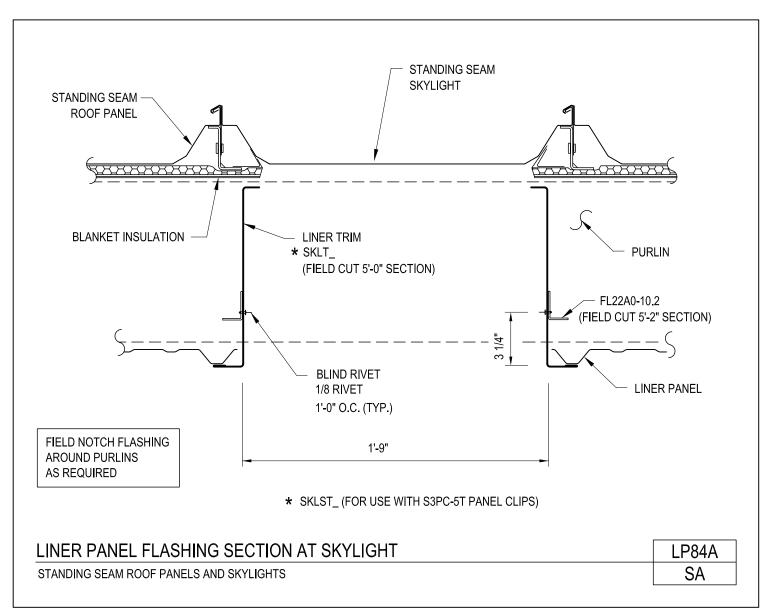
Download the DWG file by clicking here.



LINER PANELS

A NUCOR COMPANY

Liner Panel Flashing Section at Skylight Standing Seam Roof Panels and Skylights LP84A/SA



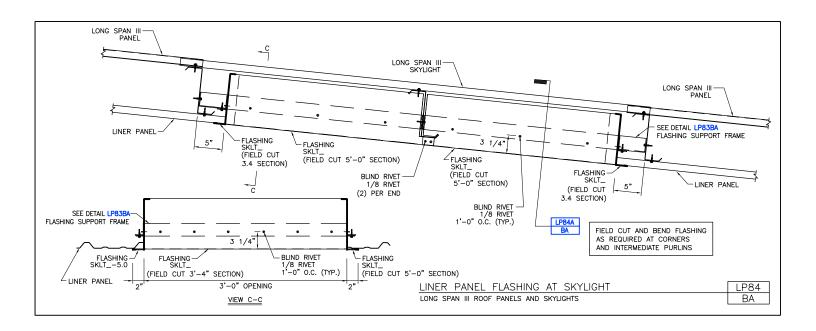
Download the DWG file by clicking here.



LINER PANELS

A NUCOR COMPANY

Liner Panel Flashing at Skylight Long Span III Roof Panels and Skylights LP84/BA



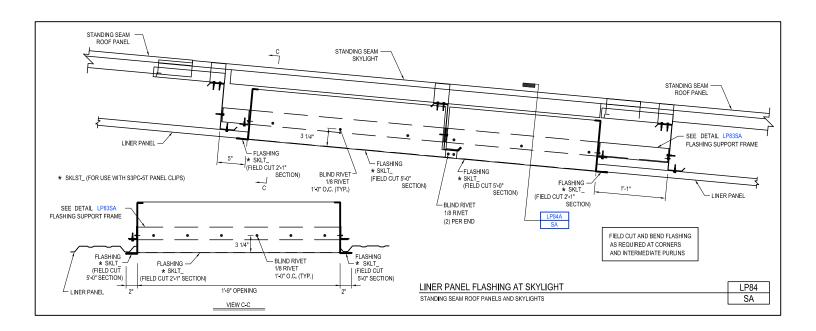
Download the DWG file by clicking here.



LINER PANELS

A NUCOR COMPANY

Liner Panel Flashing at Skylight Standing Seam Roof Panels and Skylights LP84/SA



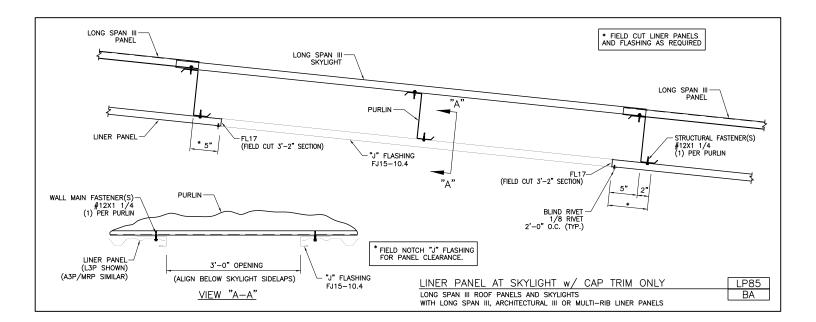
Download the DWG file by clicking here.



LINER PANELS

A NUCOR COMPANY

Liner Panel at Skylight w/ Cap Trim Only Long Span III Roof Panels and Skylights - with Long Span III, Architectural III or Multi-Rib Liner Panels LP85/BA



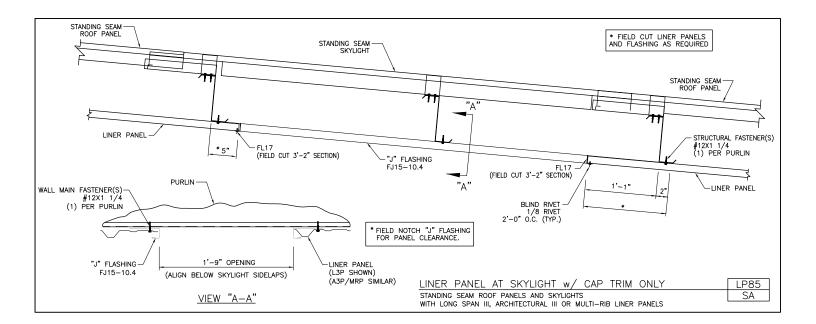
Download the DWG file by clicking here.



LINER PANELS

A NUCOR COMPANY

Liner Panel at Skylight w/ Cap Trim
Standing Seam Roof Panels and Skylights - With Long Span III, Architectural III or Multi-Rib Liner Panels LP85/SA



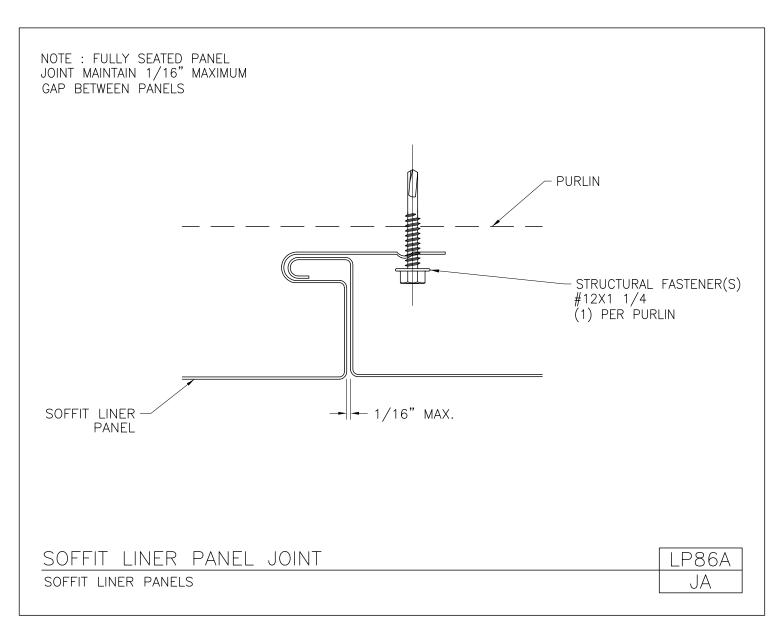
Download the DWG file by clicking here.



LINER PANELS

A NUCOR COMPANY

Soffit Liner Panel Joint Soffit Liner Panels LP86A/JA



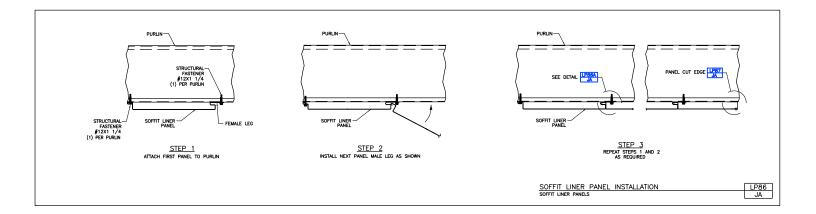
Download the DWG file by clicking here.



LINER PANELS

A NUCOR COMPANY

Soffit Liner Panel Installation Soffit Liner Panels LP86/JA



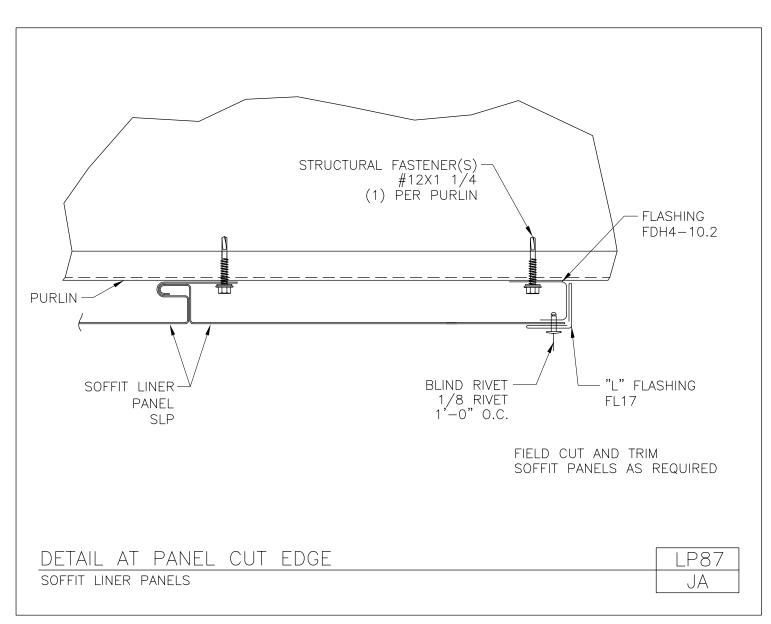
Download the DWG file by clicking here.



LINER PANELS

A NUCOR COMPANY

Detail at Panel Cut Edge Soffit Liner Panels LP87/JA



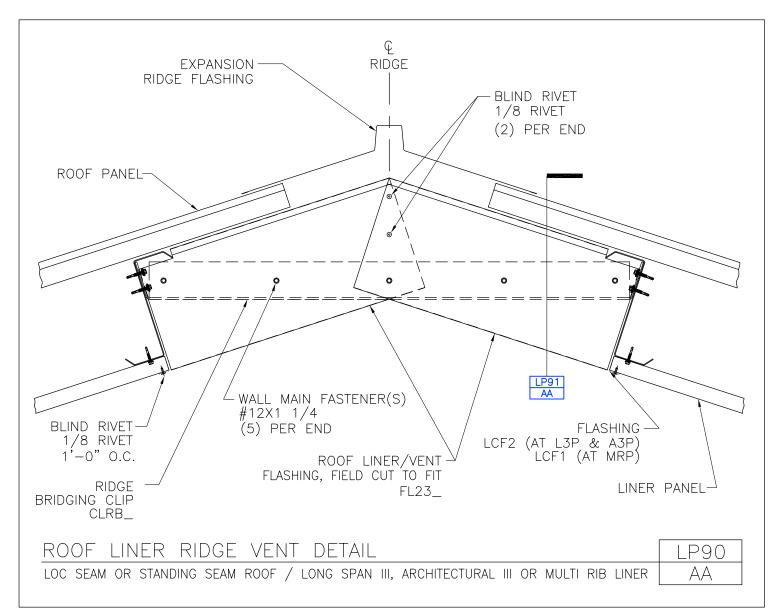
Download the DWG file by clicking here.



LINER PANELS

A NUCOR COMPANY

Roof Liner Ridge Vent Detail Loc Seam or Standing Seam Roof / Long Span III, Architectural III or Multi-Rib Liner LP90/AA



Download the DWG file by clicking here.

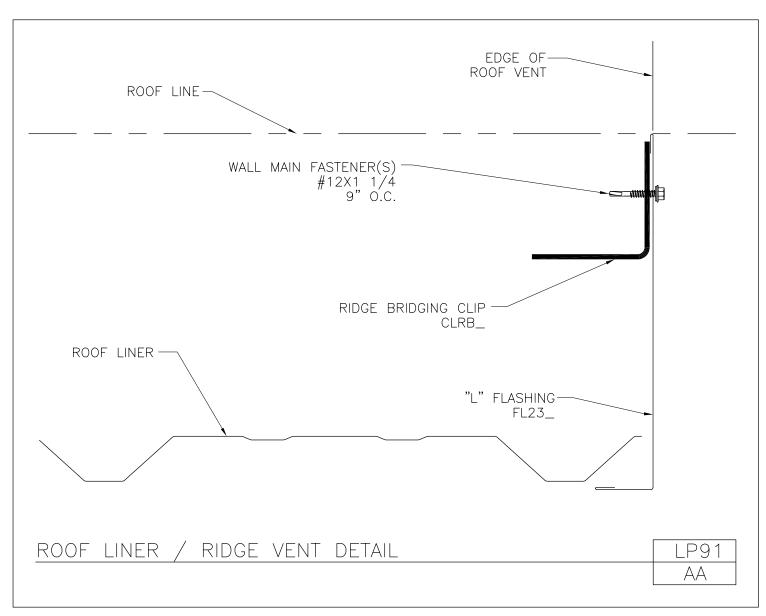


LINER PANELS

A NUCOR COMPANY

Roof Liner / Ridge Vent Detail

LP91/AA



Download the DWG file by clicking here.

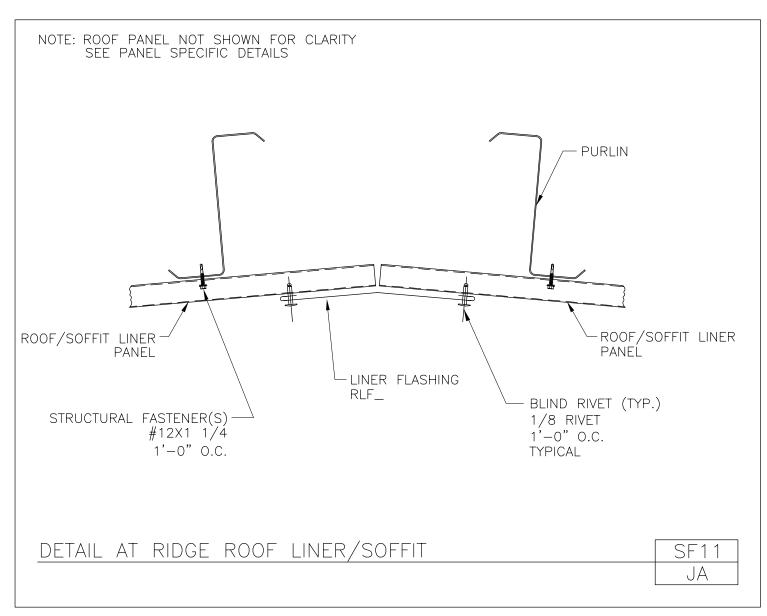


LINER PANELS

A NUCOR COMPANY

Detail Ridge Roof Liner/Soffit

SF11/JA



Download the DWG file by clicking here.



LINER PANELS

A NUCOR COMPANY

Roof Liner / Soffit Liner Transition at Purlin Soffit Liner Panels SF12/JA

NOTE: ROOF PANEL NOT SHOWN FOR CLARITY SEE PANEL SPECIFIC DETAILS SOFFIT SUPPORT "L" FLASHING PURLIN FL22A0-10.2 STRUCTURAL FASTENER(S) #12X1 1/4 1'-0" O.C. **TYPICAL** SOFFIT LINER PANEL SLP SOFFIT LINER PANEL PANEL TRANSITION SLP COVER FLASHING PTCF BLIND RIVET 1/8 RIVET 1'-0" O.C. ROOF LINER/SOFFIT LINER TRANSITION AT PURLIN SF12 SOFFIT LINER PANELS JA

Download the DWG file by clicking here.

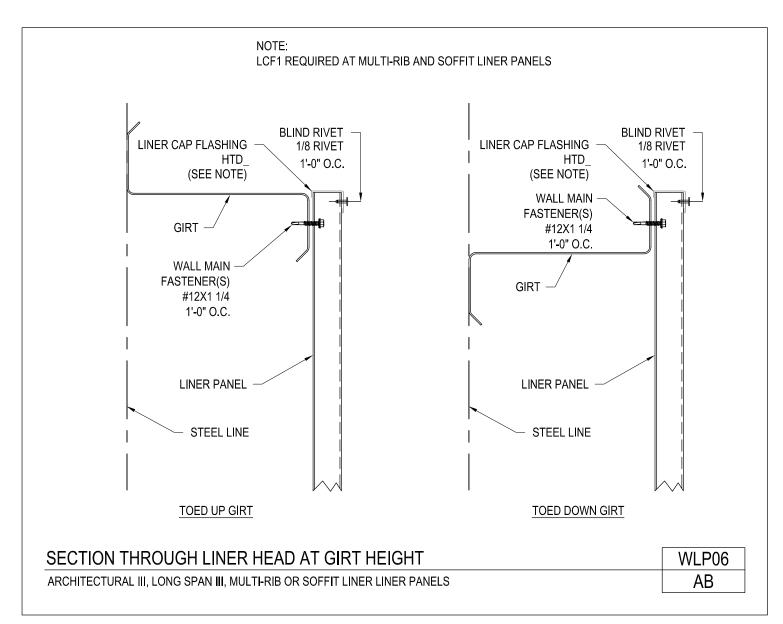
# AMERICAN BUILDINGS

A NUCOR COMPANY

# PRODUCT MANUAL

LINER PANELS

Section Through Liner Head at Girt Height Architectural III, Long Span III, Multi-Rib or Soffit Liner Panels WLP06/AB



Download the DWG file by clicking here.

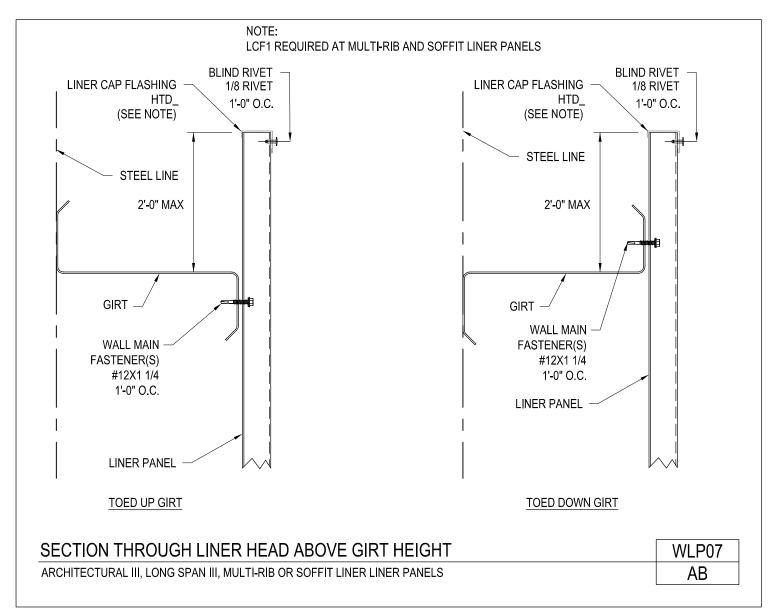
# AMERICAN BUILDINGS

A NUCOR COMPANY

### PRODUCT MANUAL

LINER PANELS

Section Through Liner Head Above Girt Height Architectural III, Long Span III, Multi-Rib or Soffit Liner Panels WLP07/AB

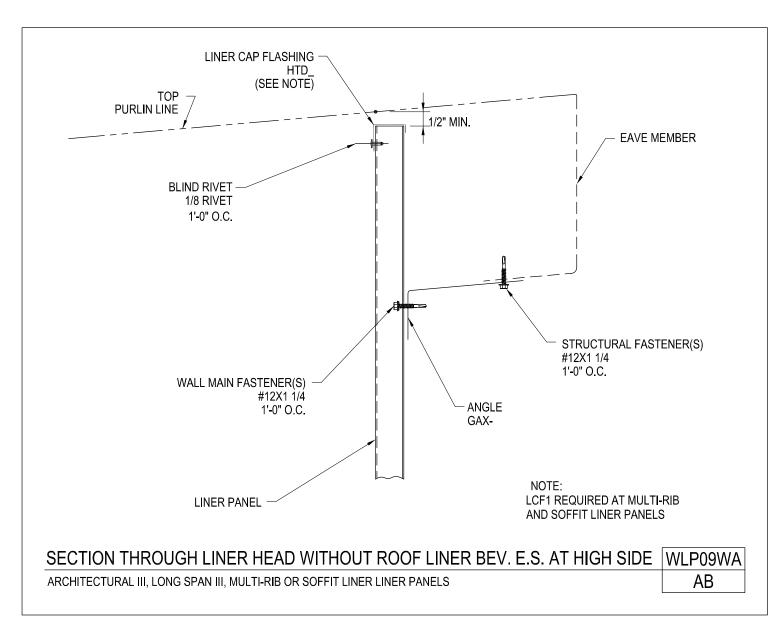


Download the DWG file by clicking here.



LINER PANELS

Section Through Liner Head Without Roof Liner Beveled E.S. at High Side Archtectural III, Long Span III, Multi-Rib or Soffity Liner Panels WLP09WA/AB

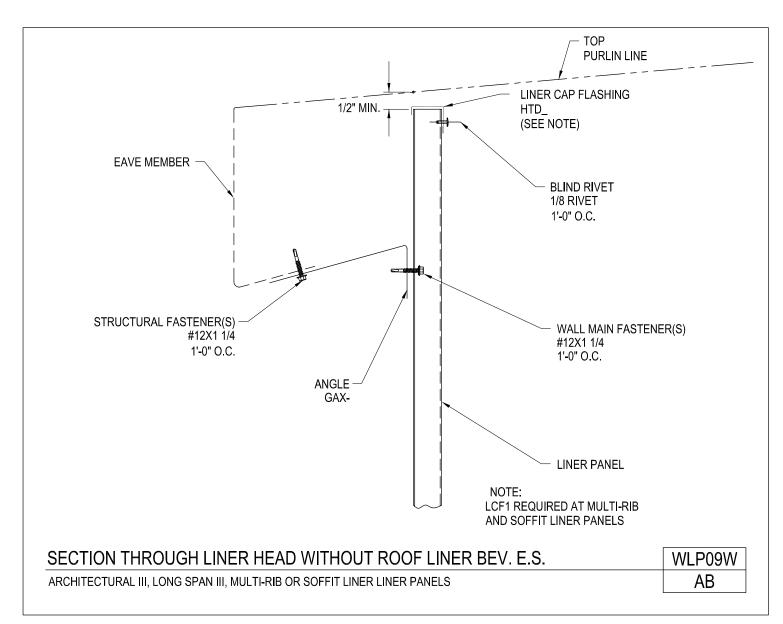


Download the DWG file by clicking here.



LINER PANELS

Section Through Liner Head Without Roof Liner Beveled E.S. Archtectural III, Long Span III, Multi-Rib or Soffit Liner Panels WLP09W/AB



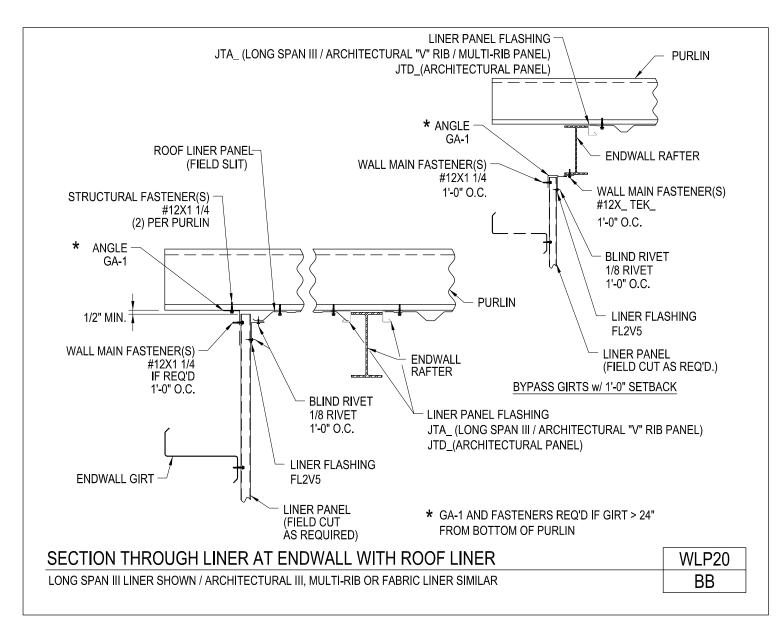
Download the DWG file by clicking here.

# AMERICAN BUILDINGS A PUCCE COMPANY

#### PRODUCT MANUAL

LINER PANELS

Section Through Liner at Endwall With Roof Liner Long Span III Liner Shown / Architectural III, Multi-Rib or Fabric Liner Similar WLP20/BB



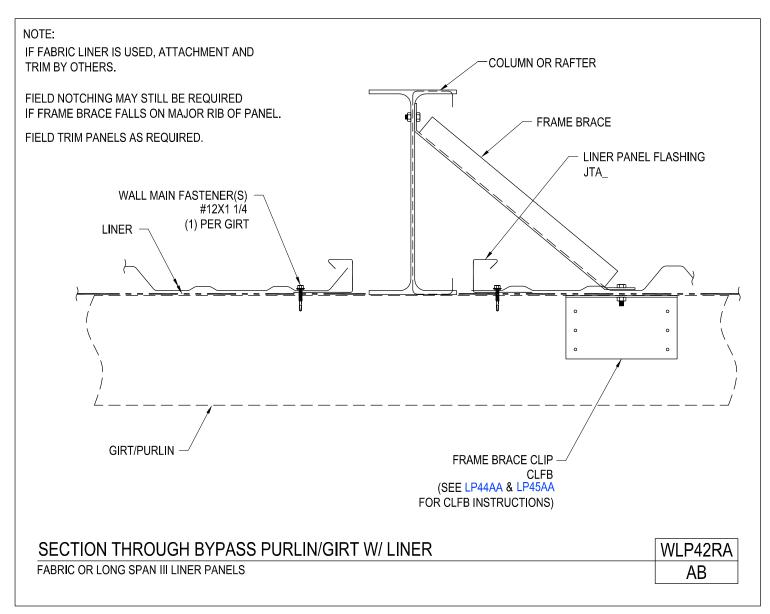
Download the DWG file by clicking here.



**LINER PANELS** 

A NUCOR COMPANY

Section Through Bypass Purlin/Girt w/ Liner Fabric or Long Span III Liner Panels WLP42RA/AB



Download the DWG file by clicking here.

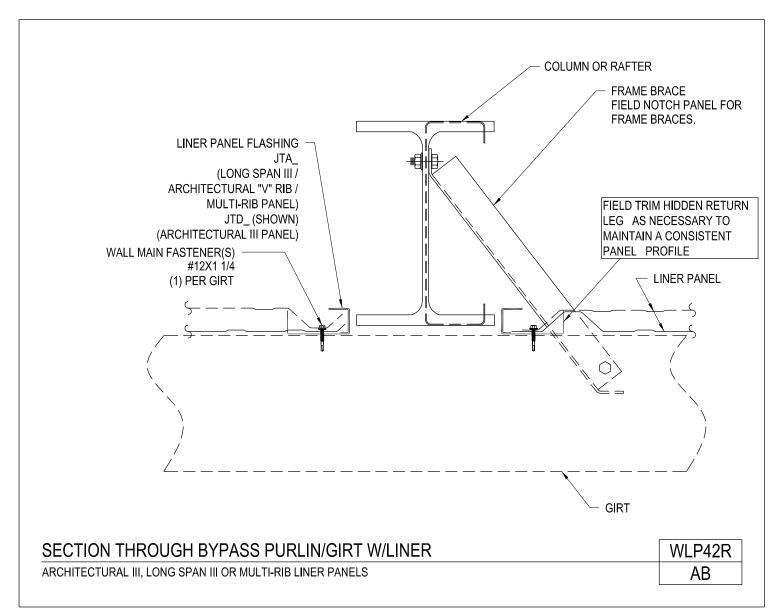
# AMERICAN BUILDINGS

A NUCOR COMPANY

#### **PRODUCT MANUAL**

LINER PANELS

Section Through Bypass Purlin/Girt w/ Liner Architectural III, Long Span III or Multi-Rib Liner Panels WLP42R/AB



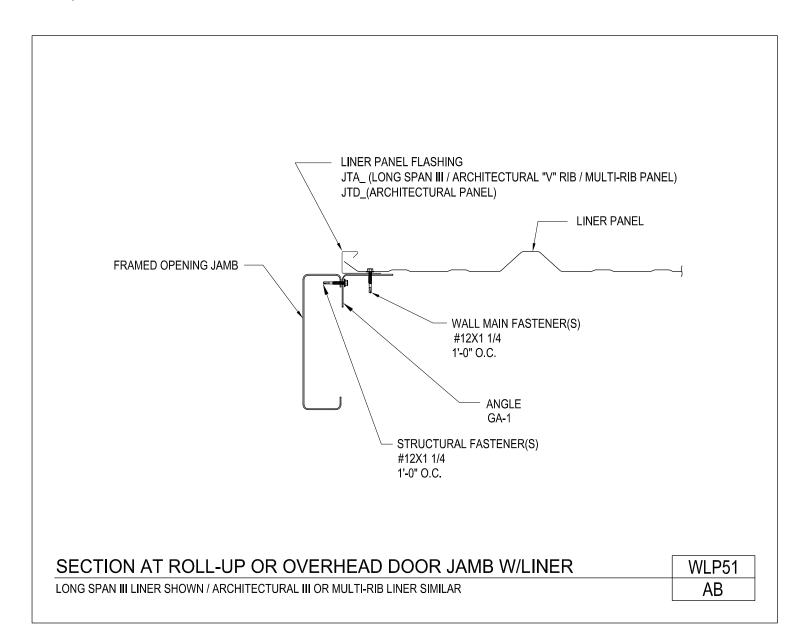
Download the DWG file by clicking here.



LINER PANELS

A NUCOR COMPANY

Section at Roll-Up or Overhead Door Jamb w/ Liner Long Span III Liner Shown / Architectural III or Multi-Rib Liner Similar WLP51/AB

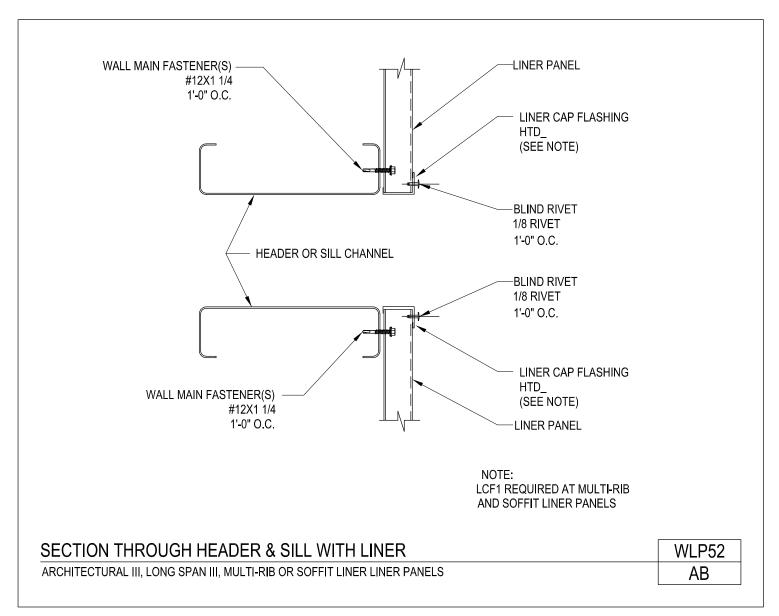


Download the DWG file by clicking here.



LINER PANELS

Section Through Header & Sill With Liner Architectural III, Long Span III, Multi-Rib or Soffit Liner Panels WLP52/AB



Download the DWG file by clicking here.

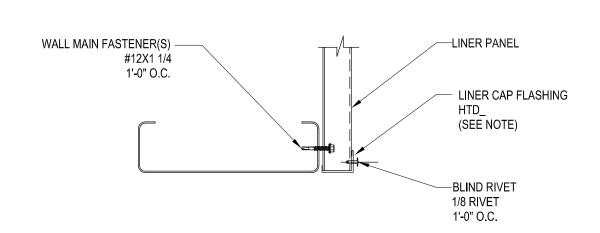
# AMERICAN BUILDINGS

#### **PRODUCT MANUAL**

**LINER PANELS** 

A NUCOR COMPANY

Section Through Partially Open Wall at Girt with Flush Panel Architectural III, Long Span III, Multi-Rib or Soffit Liner Panels WLP55/AB



NOTE: LCF1 REQUIRED AT MULTI-RIB AND SOFFIT LINER PANELS

SECTION THROUGH PARTIALLY OPEN WALL AT GIRT WITH FLUSH PANEL

WLP55

ARCHITECTURAL III, LONGSPAN III, MULTI-RIB OR SOFFIT LINER LINER PANELS

AB

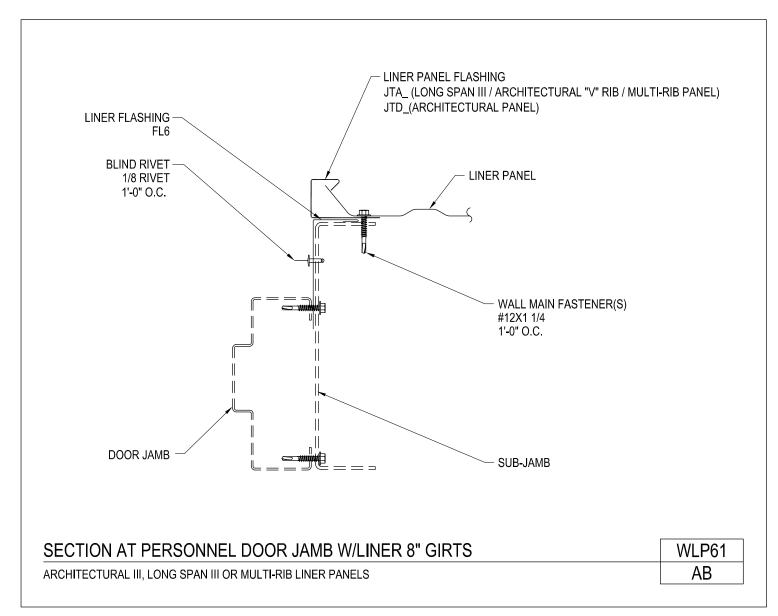
Download the DWG file by clicking here.



LINER PANELS

....

Section at Personnel Door Jamb w/ Liner 8" Girts Architectural III, Long Span III or Multi-Rib Liner Panels WLP61/AB

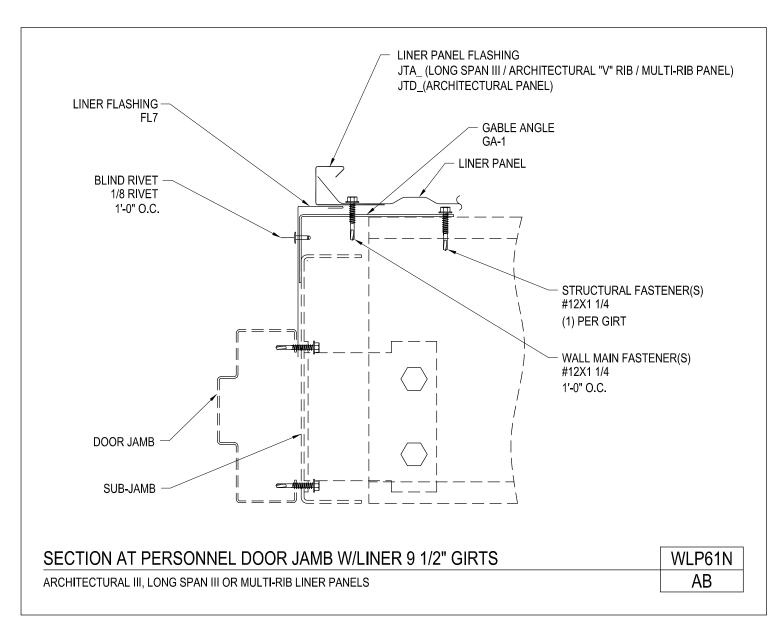


Download the DWG file by clicking here.



LINER PANELS

Section at Personnel Door Jamb w/ Liner 9 1/2" Girts Architectural III, Long Span III, or Multi-Rib Liner Panels WLP61N/AB



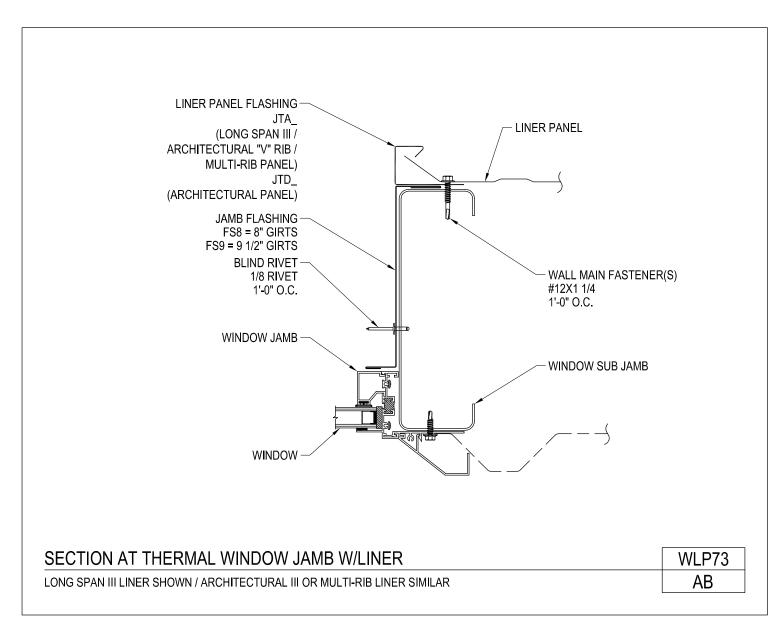
Download the DWG file by clicking here.



LINER PANELS

Section at Thermal Window Jamb w/ Liner Long Span III Liner Shown / Architectural III or Multi-Rib Liner Similar

WLP73/AB



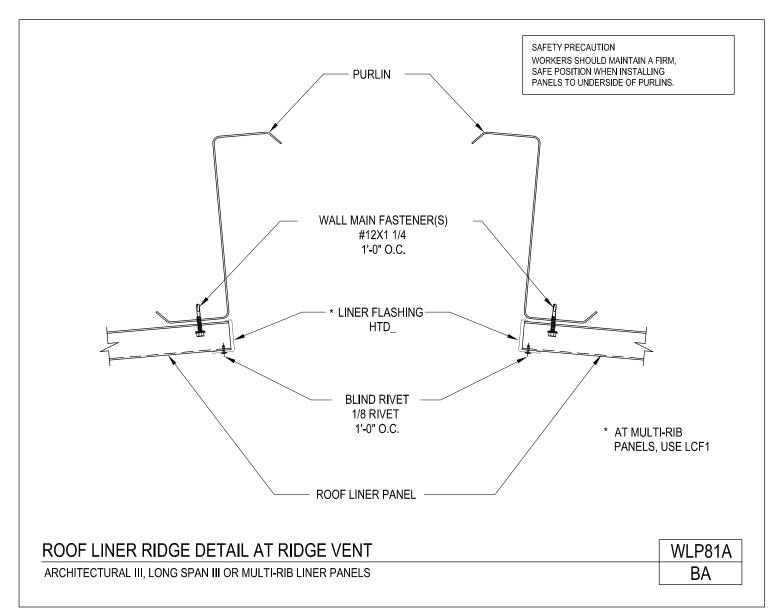
Download the DWG file by clicking here.



LINER PANELS

A NUCOR COMPANY

Roof Liner Ridge Detail at Ridge Vent Architectural III, Long Span III or Multi-Rib Liner Panels WLP81A/BA



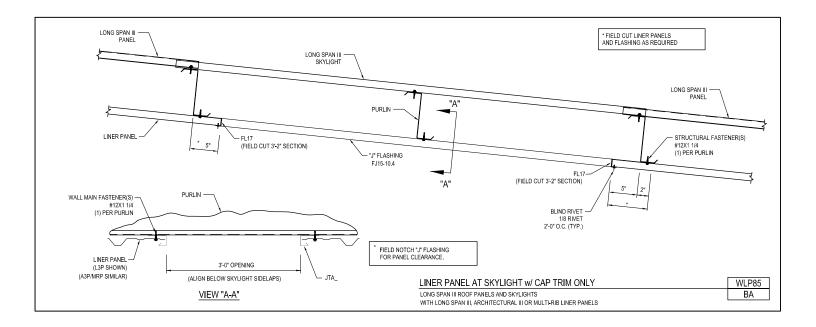
Download the DWG file by clicking here.



LINER PANELS

A NUCOR COMPANY

Liner Panel at Skylight w/ Cap Trim Only Long Span III Roof Panels and Skylights - with Long Span III, Architectural III or Multi-Rib Liner Panels WLP85/BA



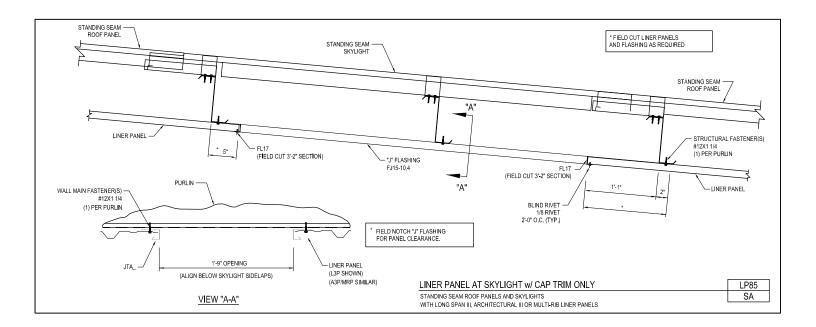
Download the DWG file by clicking here.



LINER PANELS

A NUCOR COMPANY

Liner Panel at Skylight w/ Cap Trim
Standing Seam Roof Panels and Skylights - With Long Span III, Architectural III or Multi-Rib Liner Panels WLP85/SA



Download the DWG file by clicking here.