#### **Product Manual - Louvers**

LV01/AB, Louver Details at 4' x 3' Louver

LV01/AC, Louver Details at 4' x 3' Louver

LV21/AA, Louver Head and Sill Detail @ 4' x 3' Louver

OF01/AA, Jamb to Girt Connection

OF12/AA, Jamb Base Detail

OF26/AA, Sill to Jamb Connection

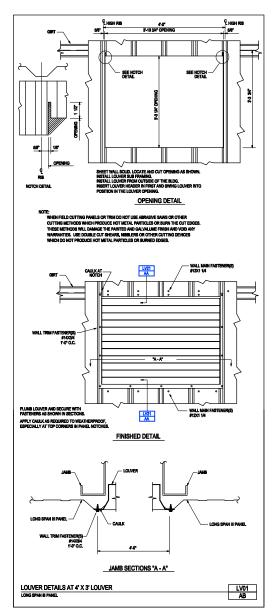
OFOC/AA, Louver Sub-Framing Key



LOUVERS

A NUCOR COMPANY

Louver Details at 4' x 3' Louver Long Span III Panel LV01/AB



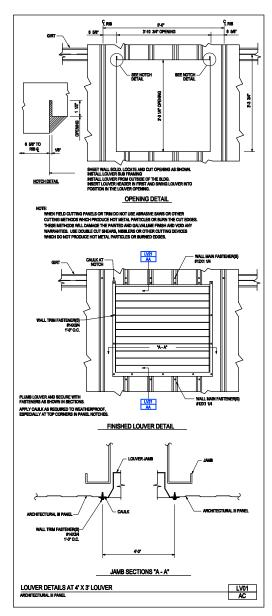
Download the DWG file by clicking here.



LOUVERS

A NUCOR COMPANY

Louver Details at 4' x 3' Louver Architectural III Panel LV01/AC



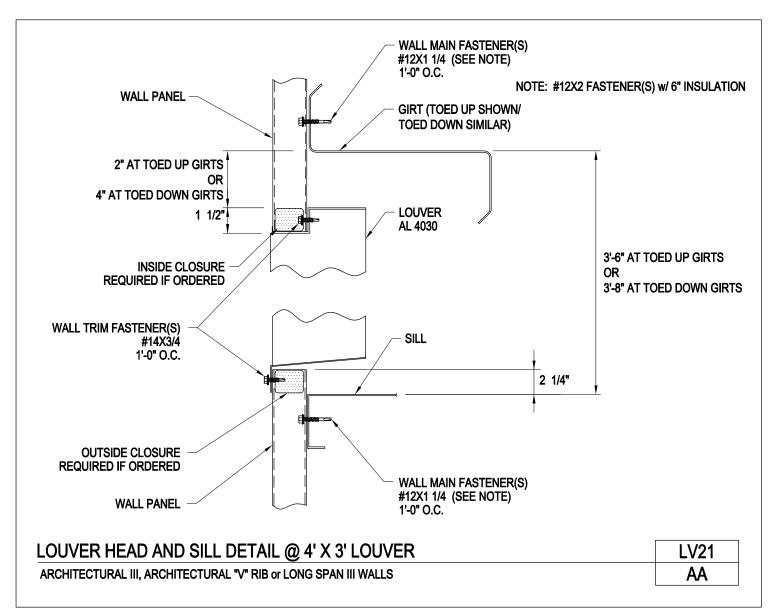
Download the DWG file by clicking here.



LOUVERS

A NUCOR COMPANY

Louver Head and Sill Detail @ 4' x 3' Louver Architectural III, Architectural "V" Rib or Longspan III Walls LV21/AA



Download the DWG file by clicking here.

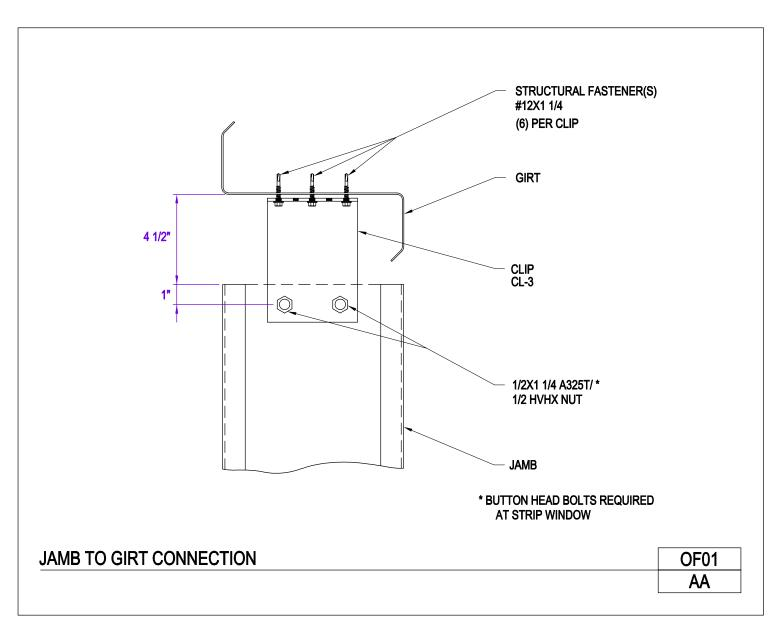


LOUVERS

A NUCOR COMPANY

Jamb to Girt Connection

OF01/AA



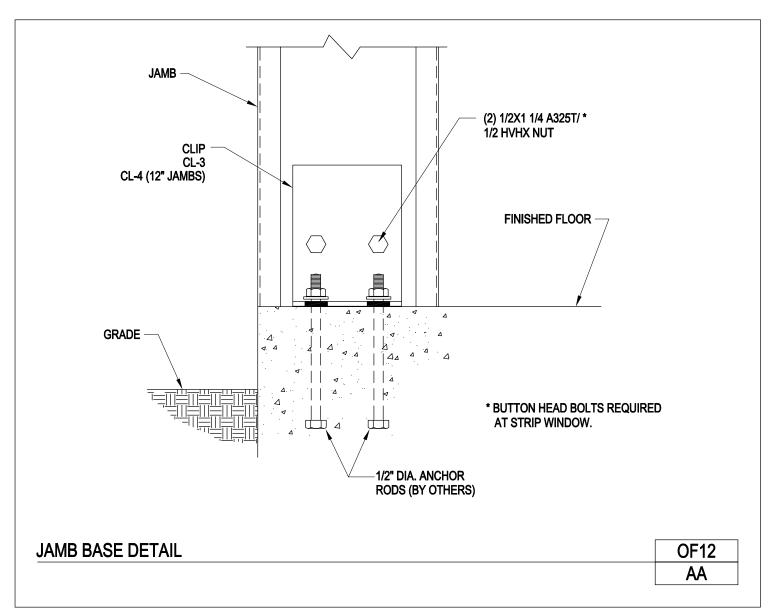
Download the DWG file by clicking here.



LOUVERS

Jamb Base Detail

OF12/AA



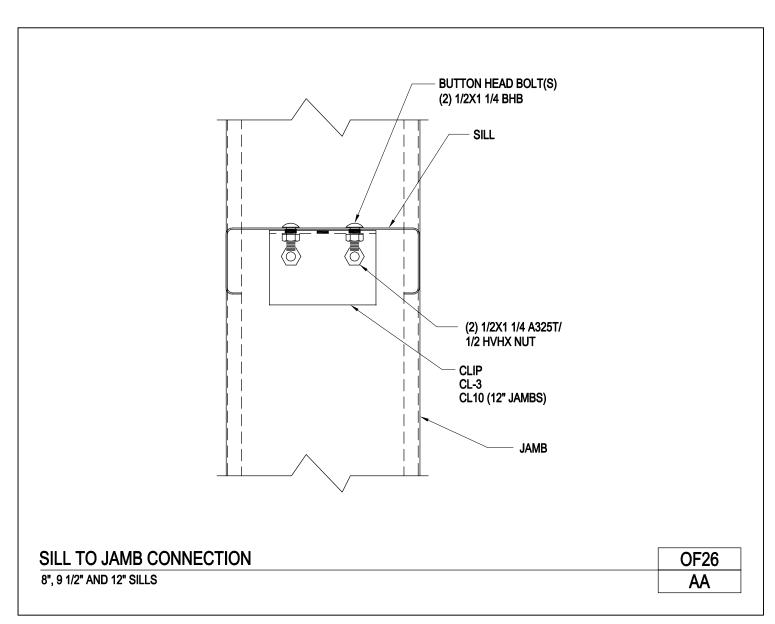
Download the DWG file by clicking here.



LOUVERS

A NUCOR COMPANY

Sill to Jamb Connection 8", 9" and 12' Sills OF26/AA



Download the DWG file by clicking here.

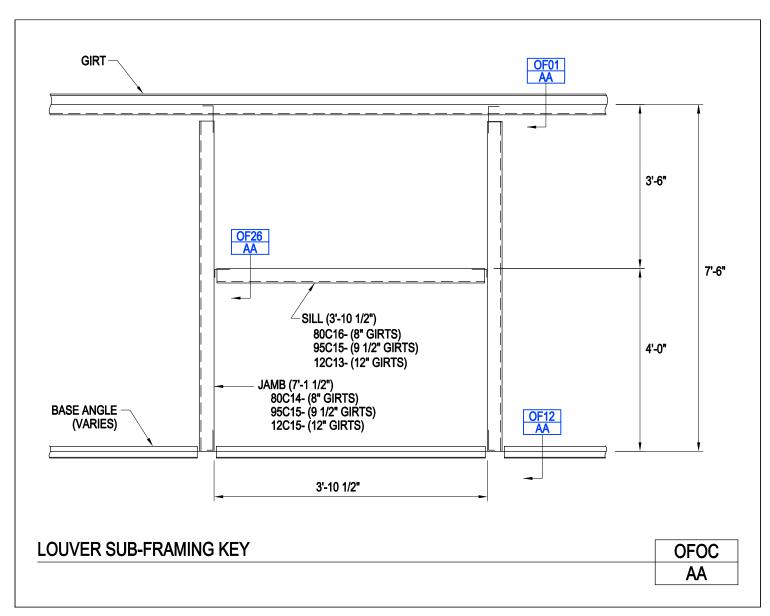


LOUVERS

A NUCOR COMPANY

Louver Sub-Framing Key

OFOC/AA



Download the DWG file by clicking here.