Product Manual - Mezzanine Framing

GE70/AA, Safety Commitment

MF02/AA, Typical Mezzanine Framing Connection

MF04/AA, Typical Mezzanine Framing Connection

MF05/AA, Typical Mezzanine Framing Connection

MF06/AA, Typical Mezzanine Framing Connection

MF07/AA, Typical Mezzanine Framing Connection

MF10/AA, Mezzanine Bolt-Up Sequence

MZ05/AA, Bar Joist in Girt Line Connection

MZ06/AA, Bar Joist in Column Connection

MZSP/AA, Mezzanine Specifications



MEZZANINE FRAMING

A NUCOR COMPANY

Safety Commitment

GE70/AA

SAFETY NOTES:

THE METAL BUILDING SUPPLIER STRONGLY RECOMMENDS THAT SAFE WORKING CONDITIONS AND ACCIDENT PREVENTION PRACTICES BE THE TOP PRIORITY ON ANY JOB SITE.

LOCAL, STATE AND FEDERAL SAFETY AND HEALTH STANDARDS SHOULD ALWAYS BE FOLLOWED TO HELP ENSURE WORKER SAFETY.

MAKE CERTAIN ALL EMPLOYEES KNOW THE SAFEST AND MOST PRODUCTIVE WAY OF ERECTING A BUILDING. EMERGENCY TELEPHONE NUMBERS, LOCATIONS OF FIRST AID STATIONS AND EMERGENCY PROCEDURES SHOULD BE KNOWN TO ALL EMPLOYEES.

DAILY MEETINGS HIGHLIGHTING SAFETY PROCEDURES, THE USE OF HARD HATS, RUBBER SOLE SHOES FOR ROOF WORK, PROPER EQUIPMENT FOR HANDLING MATERIAL AND SAFETY NETS WHERE POSSIBLE ARE RECOMMENDED ERECTION PRACTICES.

THE METAL BUILDING SUPPLIER INTENDS THAT THESE DRAWINGS BE INTERPRETED AND ADMINISTERED WITH SOUND JUDGMENT CONSISTENT WITH GOOD SAFETY PRACTICES.

ALL SAFETY PRECAUTIONS, OSHA SAFETY REQUIREMENTS, OR ANY OTHER APPROPRIATE SAFETY REQUIREMENTS, CUSTOMARY OR STATUTORY, MUST BE ADHERED TO, TO ENSURE MAXIMUM WORKER SAFETY.

IF OIL OR OTHER SLIPPERY SUBSTANCES ARE SPILLED ON THE ROOF/DECK PANELS, WIPE THEM OFF IMMEDIATELY TO PREVENT SLIPPING OR FALLING.

YOU SHOULD MAINTAIN A FIRM, SAFE POSITION WHEN USING ANY TOOL.

YOU SHOULD MAINTAIN A CONSTANT AWARENESS OF YOUR LOCATION IN RELATION TO THE ROOF EDGE WHEN USING TOOLS AND MACHINES OR PERFORMING ANY OTHER FUNCTION ON THE ROOF AREA.

DO NOT UNDER ANY CIRCUMSTANCES STEP OR WALK ON THE SURFACE OF ANY FIBERGLASS SKYLIGHT. IF FOOT TRAFFIC IS NECESSARY OVER SKYLIGHT, USE WALK BOARDS THAT ARE PROPERLY SUPPORTED BY THE BUILDING PURLINS.

SAFETY COMMITMENT

GE70 AA

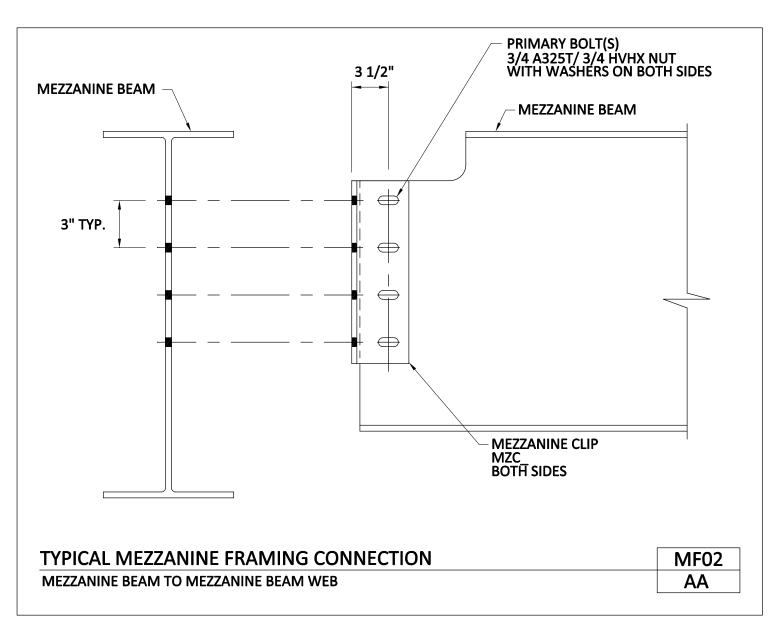
Download the DWG file by clicking here.



MEZZANINE FRAMING

A NUCOR COMPANY

Typical Mezzanine Framing Connection Mezzanine Beam to Mezzanine Beam Web MF02/AA



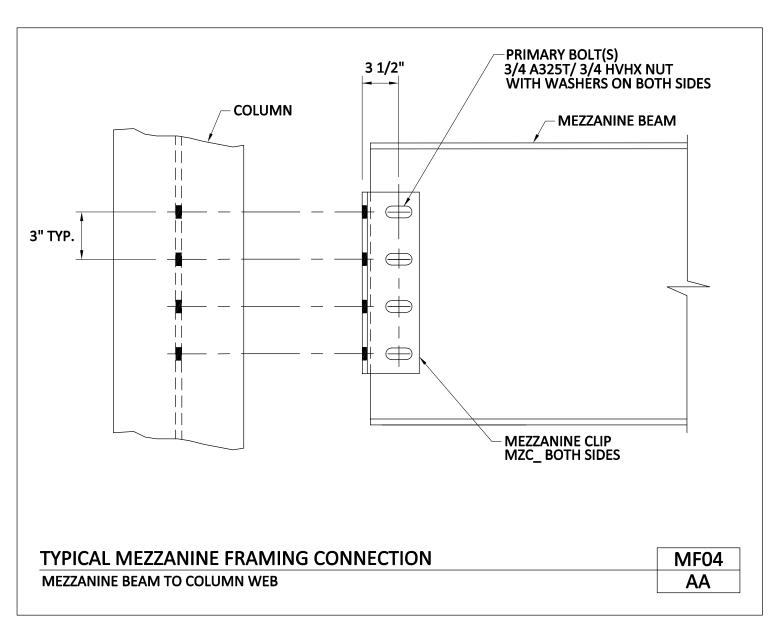
Download the DWG file by clicking here.



MEZZANINE FRAMING

A NUCOR COMPANY

Typical Mezzanine Framing Connection Mezzanine Beam to Column Web MF04/AA



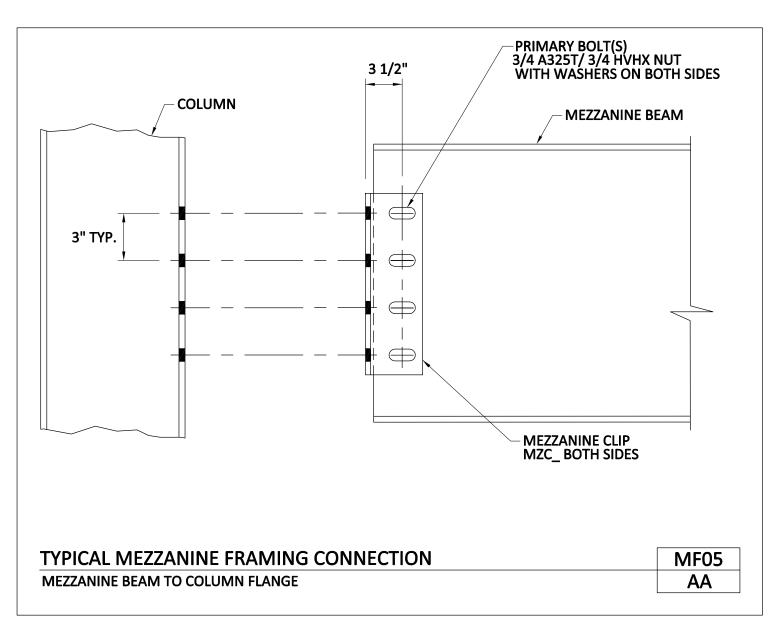
Download the DWG file by clicking here.



MEZZANINE FRAMING

A NUCOR COMPANY

Typical Mezzanine Framing Connection Mezzanine Beam to Column Flange MF05/AA

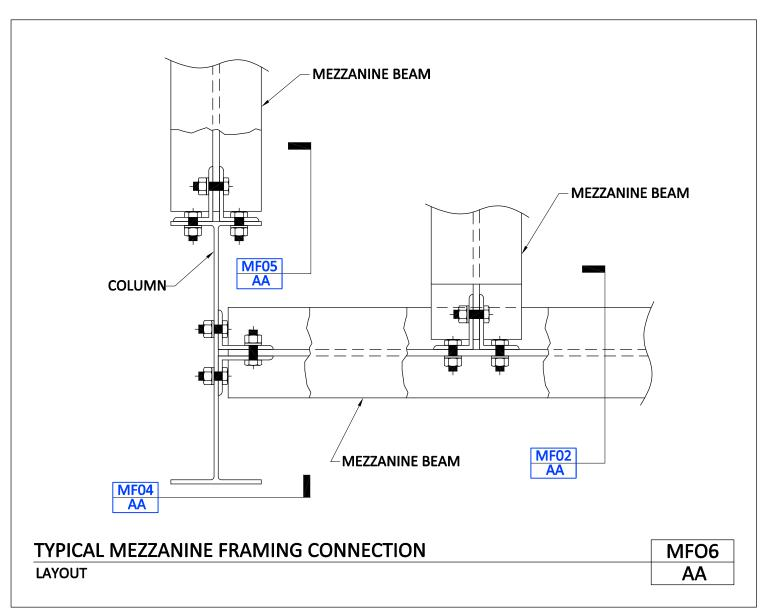


Download the DWG file by clicking here.



MEZZANINE FRAMING

Typical Mezzanine Framing Connection Layout MF06/AA



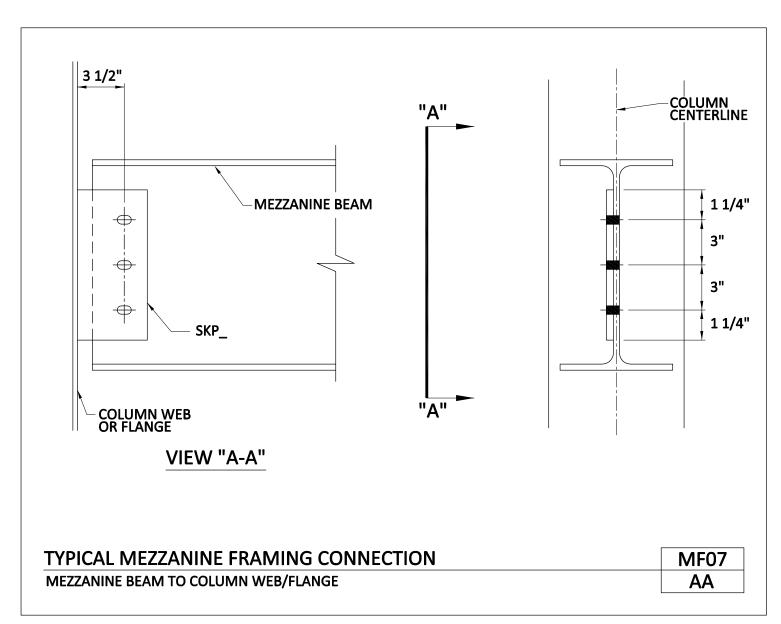
Download the DWG file by clicking here.



MEZZANINE FRAMING

A NUCOR COMPANY

Typical Mezzanine Framing Connection Mezzanine Beam to Column Web/Flange MF07/AA



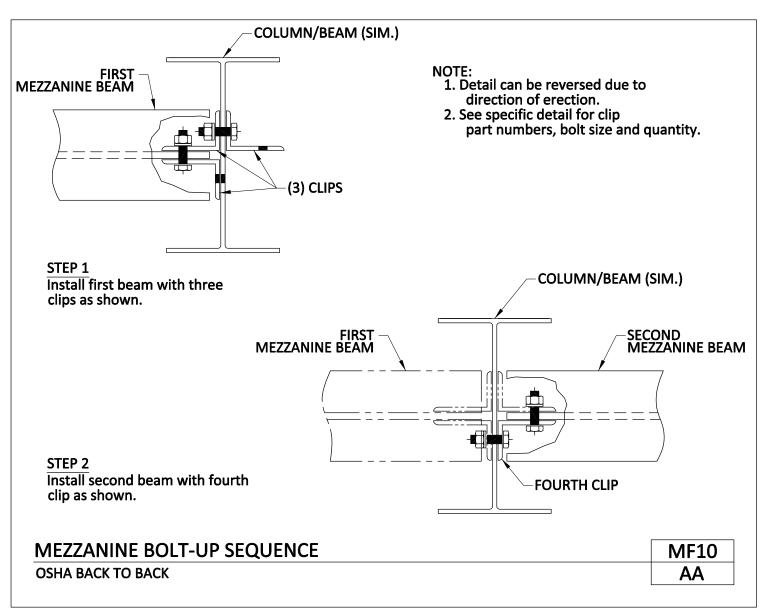
Download the DWG file by clicking here.



MEZZANINE FRAMING

A NUCOR COMPANY

Mezzanine Bolt-Up Sequence OSHA Back to Back MF10/AA



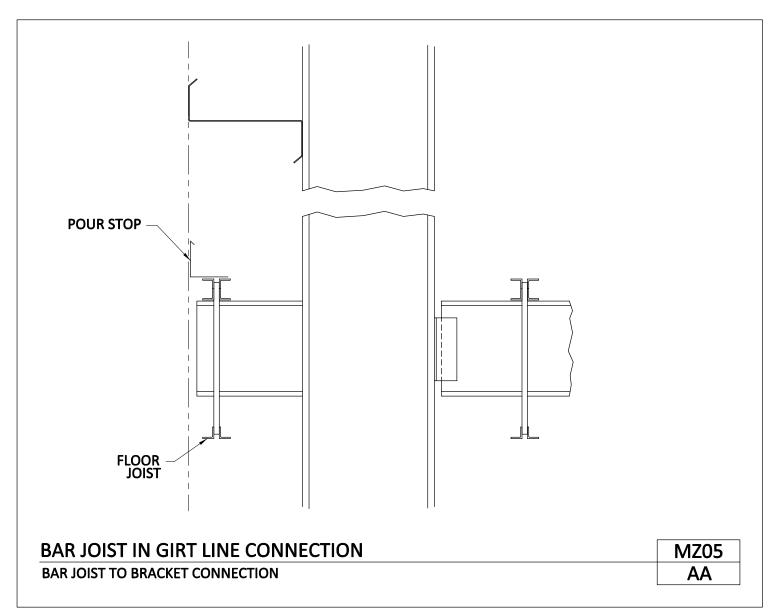
Download the DWG file by clicking here.



MEZZANINE FRAMING

A NUCOR COMPANY

Bar Joist in Girt Line Connection Bar Joist to Bracket Connection MZ05/AA



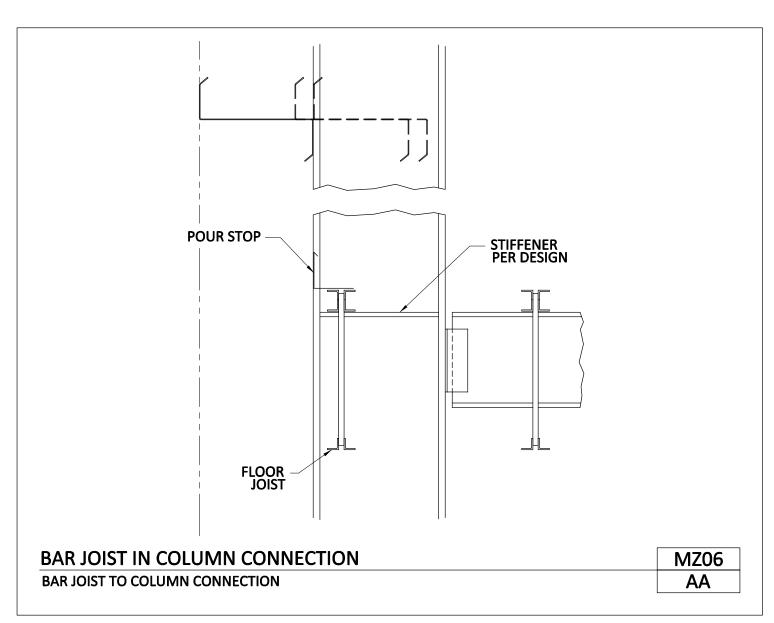
Download the DWG file by clicking here.



MEZZANINE FRAMING

A NUCOR COMPANY

Bar Joist in Column Connection Bar Joist to Column Connection MZ06/AA



Download the DWG file by clicking here.

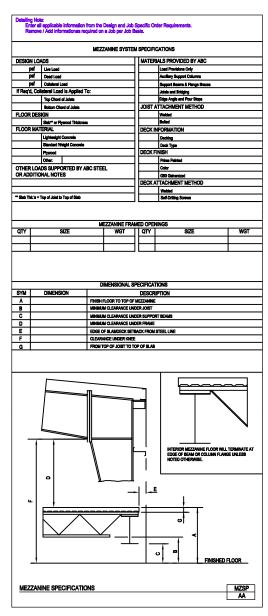


MEZZANINE FRAMING

A NUCOR COMPANY

Mezzanine Specifications

MZSP/AA



Download the DWG file by clicking here.