Product Manual - Pipe Hanger Details

SH01/AA, Hanger Detail at Purlins

SH01A/AA, Hanger Detail at Purlins

SH01B/AA, Hanger Detail at Purlins

SH02/AA, Hanger Detail at Purlins

SH02A/AA, Hanger Detail at Purlins

SH02B/AA, Hanger Detail at Purlins

SH03/AA, Hanger Detail Between Purlins

SH06/AA, Clamp Installation "Not Allowed"

SH11/AA, Hanger Detail at Purlins

SH11A/AA, Hanger Details at Purlins

SH12/AA, Hanger Detail at Purlins

SH12A/AA, Hanger Detail at Purlins

SH13/AA, Hanger Detail at Purlins

SH14/AA, Websites for Preapproved Hanger Devices

SH15/AA, General Notes

SH16/AA, Hanger Capacities Warning

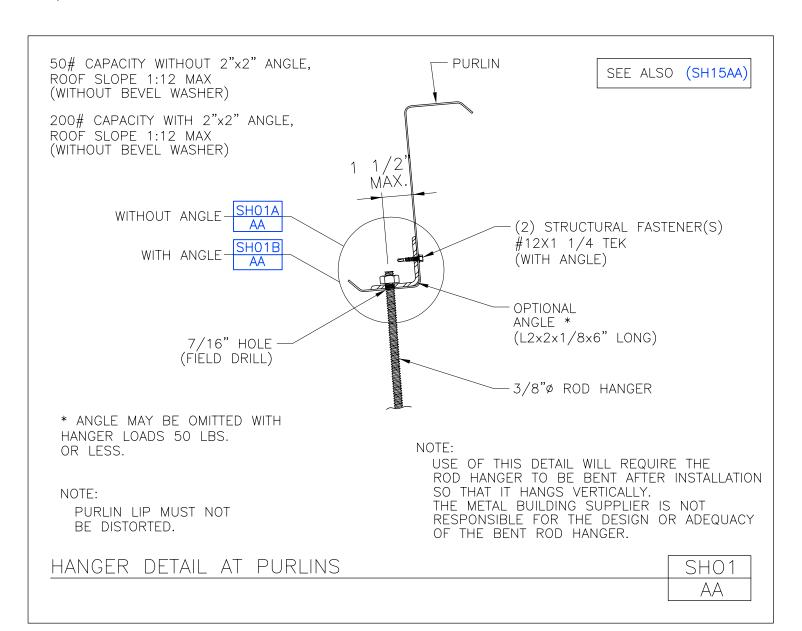
SH17/AA, Collateral Point Load Note



PIPE HANGER DETAILS

Hanger Detail at Purlins

SH01/AA



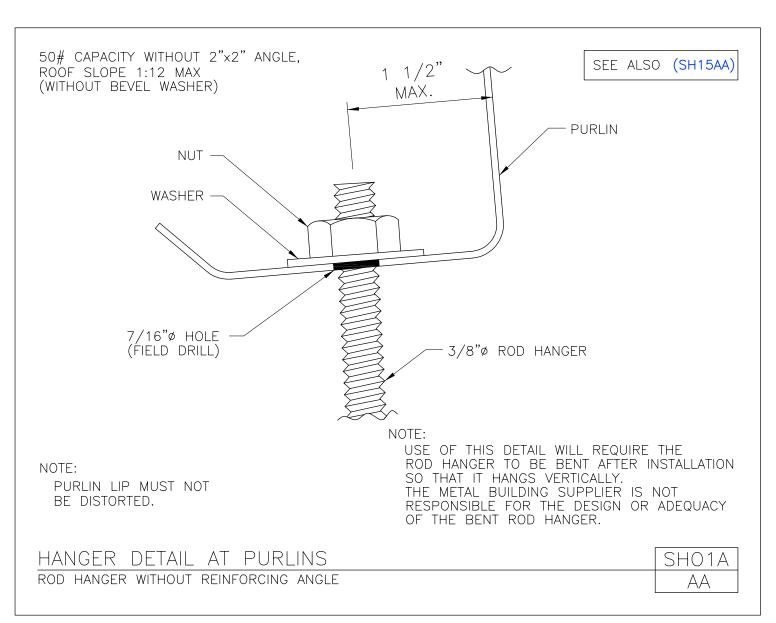
Download the DWG file by clicking here.

PRODUCT MANUAL

PIPE HANGER DETAILS

A NUCOR COMPANY

Hanger Detail at Purlins Rod Hanger Without Reinforcing Angle SH01A/AA



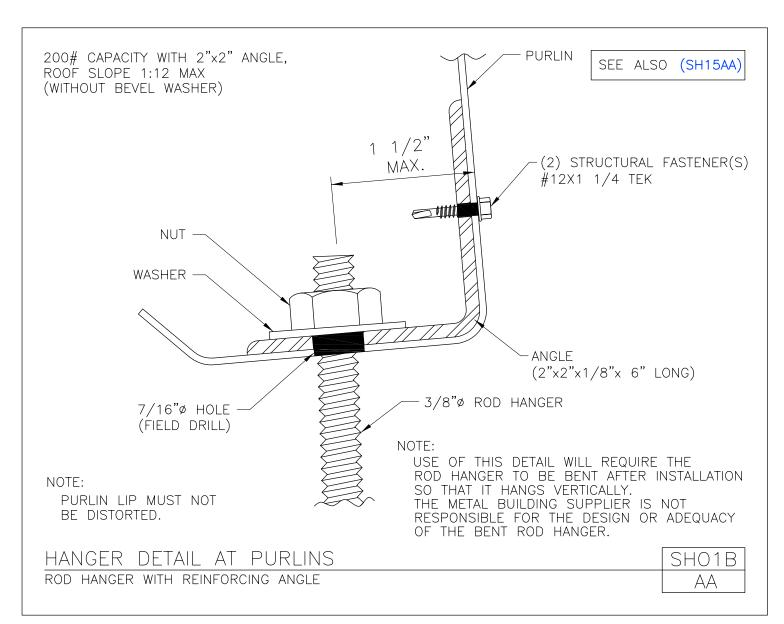
Download the DWG file by clicking here.

PRODUCT MANUAL

PIPE HANGER DETAILS

A NUCOR COMPANY

Hanger Detail at Purlins Rod Hanger With Reinforcing Angle SH01B/AA



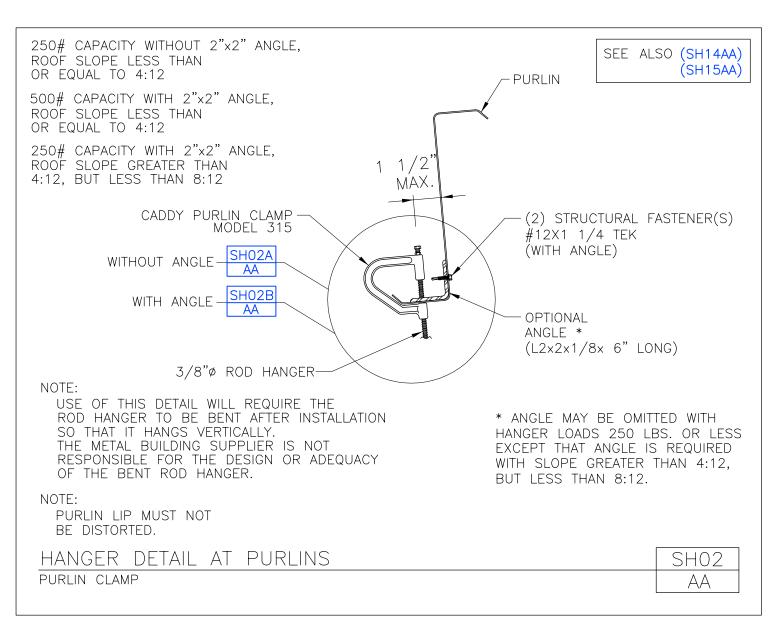
Download the DWG file by clicking here.

PRODUCT MANUAL

PIPE HANGER DETAILS

A NUCOR COMPANY

Hanger Detail at Purlins Purlin Clamp SH02/AA



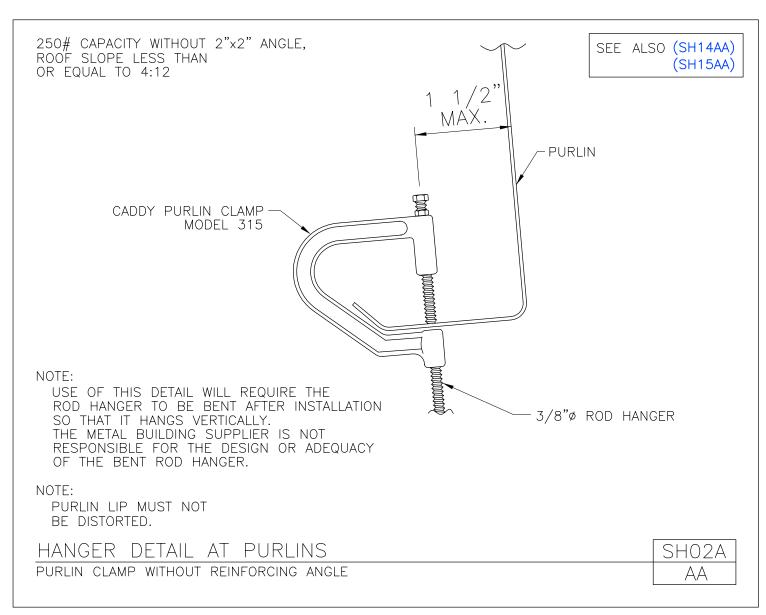
Download the DWG file by clicking here.

PRODUCT MANUAL

PIPE HANGER DETAILS

A NUCOR COMPANY

Hanger Detail at Purlins
Purlin Clamp Without Reinforcing Angle
SH02A/AA



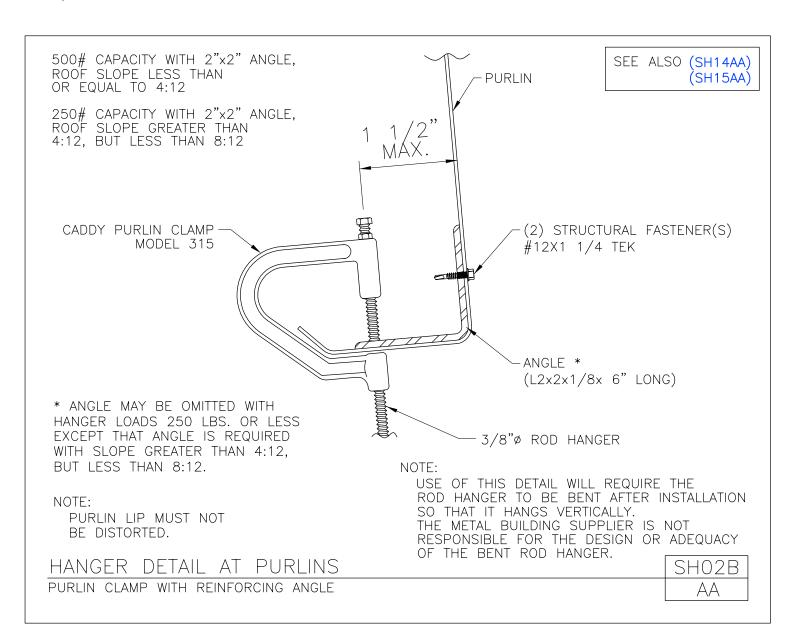
Download the DWG file by clicking here.

PRODUCT MANUAL

PIPE HANGER DETAILS

A NUCOR COMPANY

Hanger Detail at Purlins
Purlin Clamp With Reinforcing Angle
SH02B/AA



Download the DWG file by clicking here.

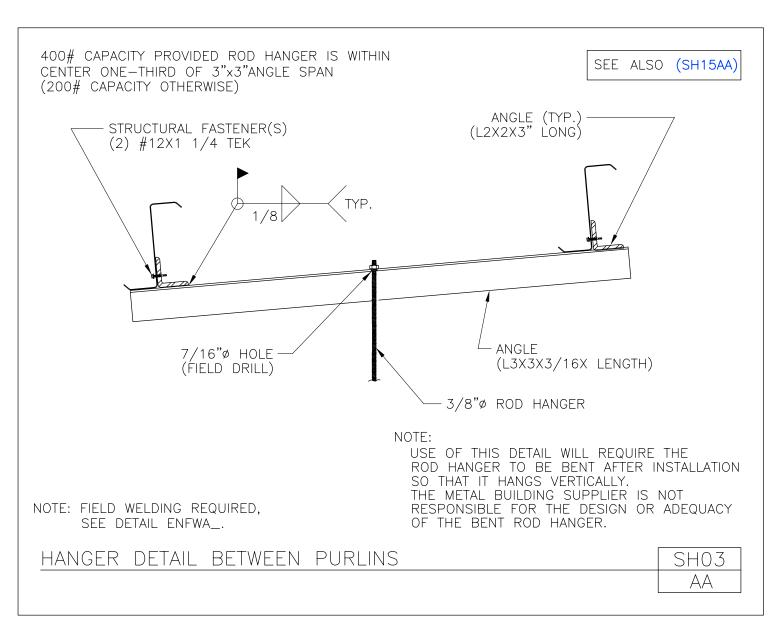


PIPE HANGER DETAILS

A NUCOR COMPANY

Hanger Detail Between Purlins

SH03/AA



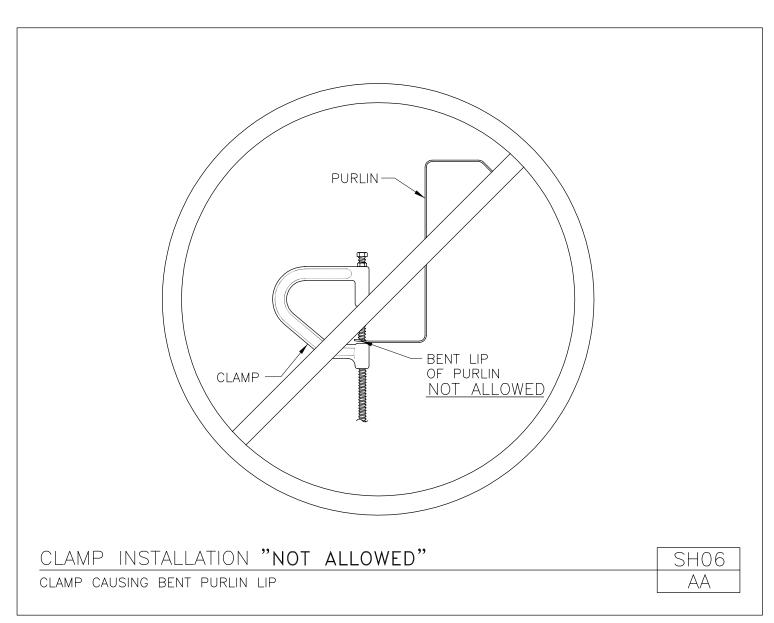
Download the DWG file by clicking here.



PIPE HANGER DETAILS

A NUCOR COMPANY

Clamp Installation "Not Allowed" Clamp Causing Bent Purlin Lip SH06/AA



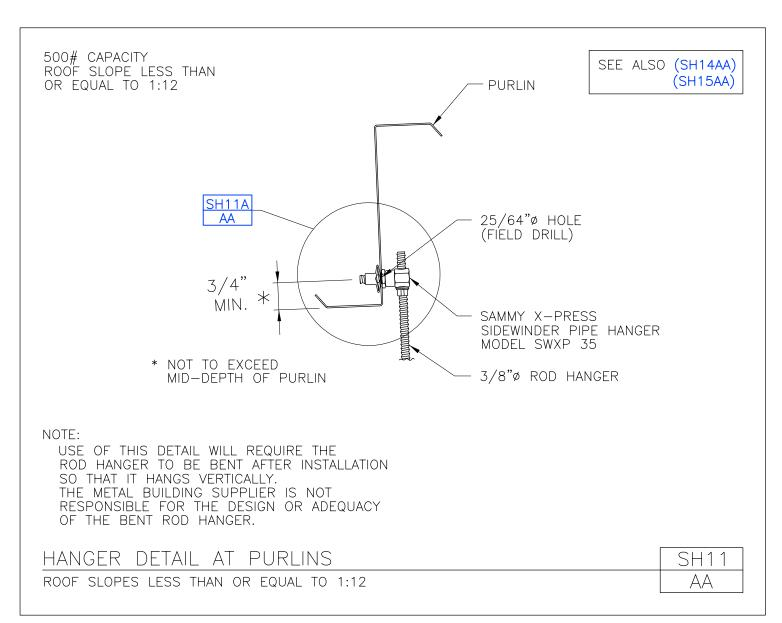
Download the DWG file by clicking here.

PRODUCT MANUAL

PIPE HANGER DETAILS

A NUCOR COMPANY

Hanger Detail at Purlins Roof Slopes Less Than or Equal to 1:12 SH11/AA



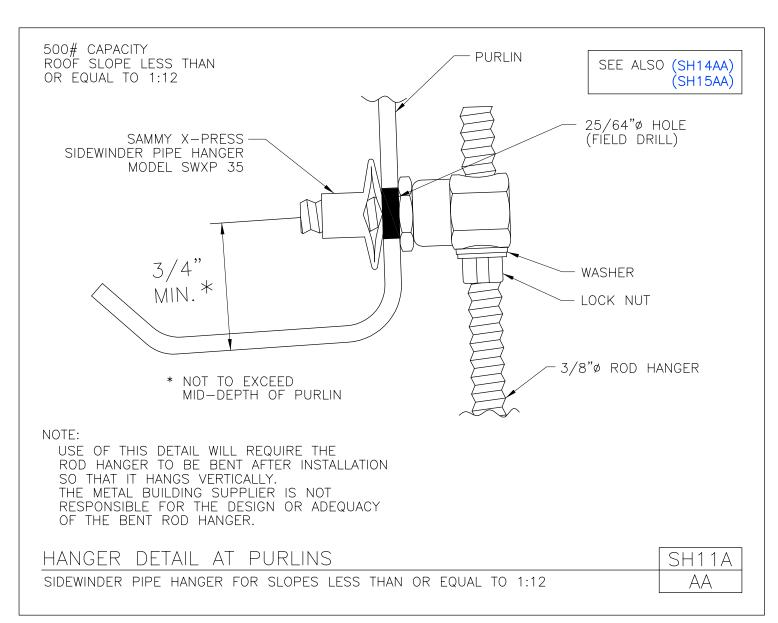
Download the DWG file by clicking here.

PRODUCT MANUAL

PIPE HANGER DETAILS

A NUCOR COMPANY

Hanger Details at Purlins Sidewinder Pipe Hanger for Slopes Less Than or Equal to 1:12 SH11A/AA



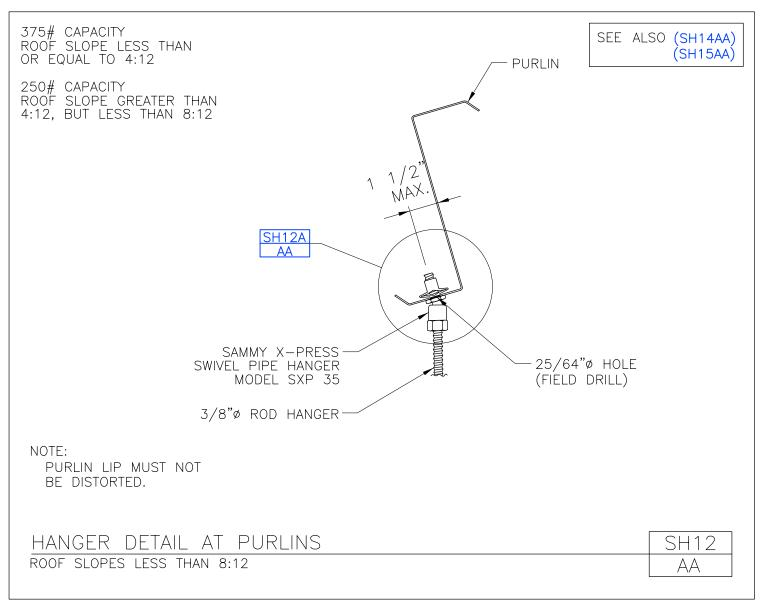
Download the DWG file by clicking here.



PIPE HANGER DETAILS

A NUCOR COMPANY

Hanger Detail at Purlins Roof Slopes Less Than 8:12 SH12/AA



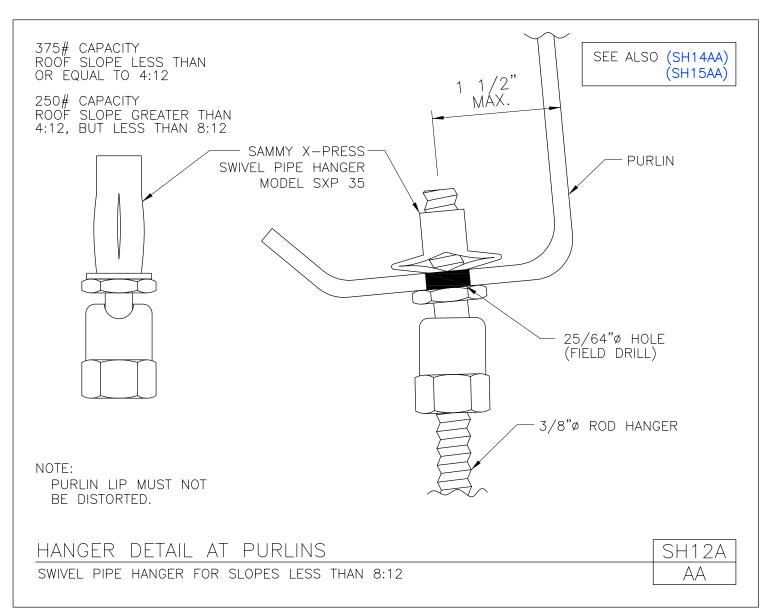
Download the DWG file by clicking here.

PRODUCT MANUAL

PIPE HANGER DETAILS

A NUCOR COMPANY

Hanger Detail at Purlins Swivel Pipe Hanger for Slopes Less Than 8:12 SH12A/AA



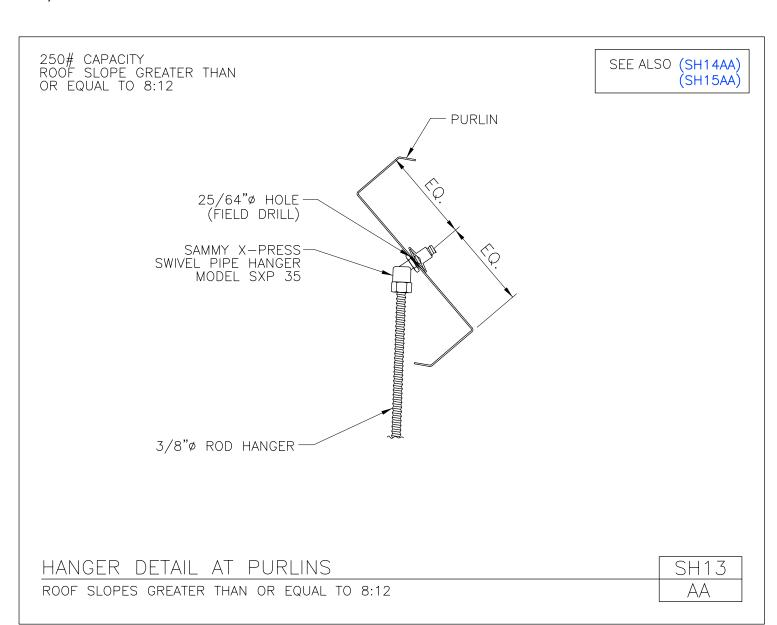
Download the DWG file by clicking here.



PIPE HANGER DETAILS

A NUCOR COMPANY

Hanger Detail at Purlins Roof Slopes Greater Than or Equal to 8:12 SH13/AA



Download the DWG file by clicking here.



PIPE HANGER DETAILS

Websites for Preapproved Hanger Devices

SH14/AA

CADDY PURLIN CLAMP MODEL 315 IS AVAILABLE VIA THE MANUFACTURER'S WEBSITE:

www.erico.com

SAMMY X-PRESS SWIVEL PIPE HANGER MODEL SXP 35 SAMMY X-PRESS SIDEWINDER PIPE HANGER MODEL SWXP 35 AND INSTALLATION TOOLS ARE AVAILABLE VIA THE MANUFACTURER'S WEB SITE:

www.sammysuperscrew.com/sammyxpress.htm

WEBSITES FOR PREAPPROVED HANGER DEVICES

SH14

AA

Download the DWG file by clicking here.



PIPE HANGER DETAILS

A NUCOR COMPANY

General Notes

SH15/AA

NOTE:

OTHER METHODS OF ATTACHING HANGING LOADS, NOT DEPICTED ON DETAILS SH01, SH02, SH03, SH11, SH12, AND SH13, ARE GENERALLY PERMITTED.

HOWEVER, THE HANGER LOAD MUST NOT EXCEED 50 POUNDS PER HANGER LOCATION (WITHOUT SPECIFIC PRIOR APPROVAL FROM A QUALIFIED DESIGN PROFESSIONAL FOR A PARTICULAR LOAD).

GENERAL HANGER NOTES

SH15

Download the DWG file by clicking here.



PIPE HANGER DETAILS

A NUCOR COMPANY

Hanger Capacities Warning

SH16/AA

WARNING

THE HANGER CAPACITIES SHOWN ON THE AMERICAN BUILDINGS COMPANY DETAILS REPRESENT THE MAXIMUM ALLOWABLE SINGLE HANGING LOAD THAT A TYPICAL PURLIN CAN SAFELY SUPPORT UNDER THE BEST OF CIRCUMSTANCES USING THE PARTICULAR HANGER DEVICE SHOWN IN THE DETAIL.

MANY FACTORS BEYOND THE CONTROL OF THE METAL BUILDING SUPPLIER AFFECT THE ABILITY OF A PURLIN TO SAFELY SUPPORT HANGING LOADS COMBINED WITH OTHER REQUIRED ROOF LOADS. DUE TO THE VARIABLES INVOLVED IN HANGING LOADS AND THEIR ATTACHMENTS TO THE PURLINS, THE METAL BUILDING SUPPLIER CANNOT ASSURE THAT THE PURLINS FOR A PARTICULAR BUILDING PROJECT CAN SAFELY SUPPORT THE MAXIMUM ALLOWABLE HANGING LOADS IN COMBINATION WITH OTHER ROOF LOADS.

IT IS THE RESPONSIBILITY OF THE HANGER SYSTEM INSTALLER TO COORDINATE WITH THE ENGINEER OF RECORD FOR THE OVERALL PROJECT TO ENSURE A SAFE HANGING LOAD INSTALLATION. THE METAL BUILDING ENGINEER IS NOT THE ENGINEER OF RECORD FOR THE OVERALL PROJECT. WITHOUT SPECIFIC CERTIFICATION FOR INDIVIDUAL HANGING LOADS, THE NET EFFECTS OF APPLIED HANGER LOADS INSTALLED ON A PARTICULAR PURLIN SHALL NOT EXCEED THE NET EFFECTS OF THE CERTIFIED UNIFORMLY APPLIED DESIGN COLLATERAL LOAD. SEE SHEET ABC-1.

HANGER CAPACITIES WARNING

SH16

AA

Download the DWG file by clicking here.



PIPE HANGER DETAILS

BUILDINGS	
A NUCOR COMPANY	
Collateral Point Load Note	
SH17/AA	
COLLATERAL DEAD LOADS, UNLESS OTHERWISE NOTED, ARE ASSUMED TO BE UNIFORMLY WHEN SUSPENDED SPRINKLER SYSTEMS, LIGHTING, HVAC EQUIPMENT, CEILINGS, ETC., AF FROM ROOF MEMBERS, CONSULT THE M.B.S. IF THESE CONCENTRATED LOADS EXCEED 50 (USING THE WEB MOUNT DETAIL) OR 200 POUNDS (USING THE FLANGE MOUNT DETAIL), OF	RE SUSPENDED 00 POUNDS
MEMBERS ARE LOADED SIGNIFICANTLY MORE THAN OTHERS.	VII INDIVIDUAL
COLLATERAL POINT LOAD NOTE	SH17
	AA

Download the DWG file by clicking here.