Product Manual - Skylights

SK01/BA, Skylight Side View

SK01/SA, Skylight Installation Detail

SK01/SAD, Skylight Installation Detail

SK02/BA, UL90 Approved Skylight Side View

SK11/BA, Skylight Endlap at Downslope End (Detail "A")

SK12/BA, UL90 Approved Skylight Endlap at Downslope End (Detail "A")

SK16/BA, Skylight Endlap at Upslope End (Detail "C")

SK17/BA, UL90 Approved Skylight Endlap at Upslope End (Detail "C")

SK21A/BA, "Panel to Skylight" Connection at Sidelap

SK21/BA, "Skylight to Panel" Connection at Sidelap

SK22A/BA, UL90 Approved "Panel to Skylight" Connection at Sidelap

SK22/BA, UL90 Approved "Skylight to Panel" Connection at Sidelap

SK26/BA, Skylight Attachment at Intermediate Purlin (Detail "B")

SK27/BA, UL90 Approved Skylight Attachment at Intermediate Purlin (Detail "B")

SK31/BA, Skylight Fastener Layout

SK32/BA, UL90 Approved Skylight Fastener Layout

SK41/SAD, Skylight Insulation Frame Installation

SK51/BA, Skylight Insulation Trim Layout

SK52/BA, UL90 Approved Skylight Rib Reinforcement Layout

SK91/BA, Skylight Notes

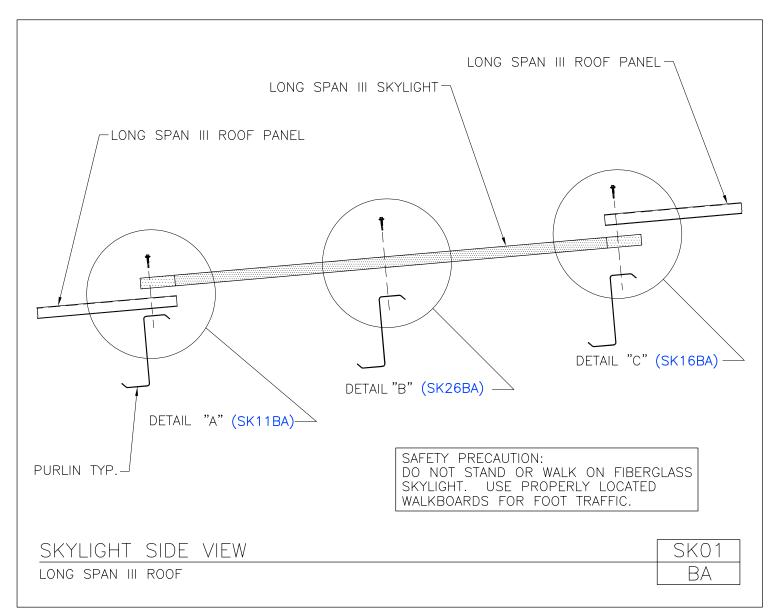
SK92/BA, UL90 Approved Skylight Notes



SKYLIGHTS

A NUCOR COMPANY

Skylight Side View Long Span III Roof SK01/BA



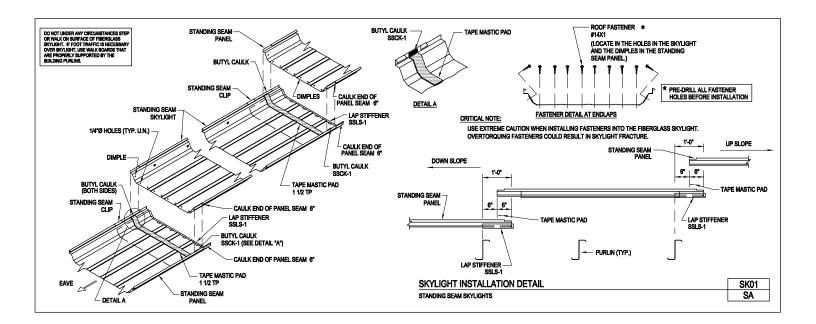
Download the DWG file by clicking here.



SKYLIGHTS

A NUCOR COMPANY

Skylight Installation Detail Standing Seam Skylights SK01/SA



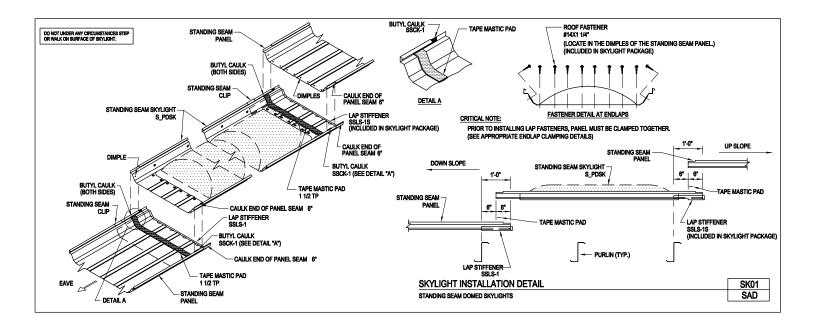
Download the DWG file by clicking here.



SKYLIGHTS

A NUCOR COMPANY

Skylight Installation Detail Standing Seam Domed Skylights SK01/SAD



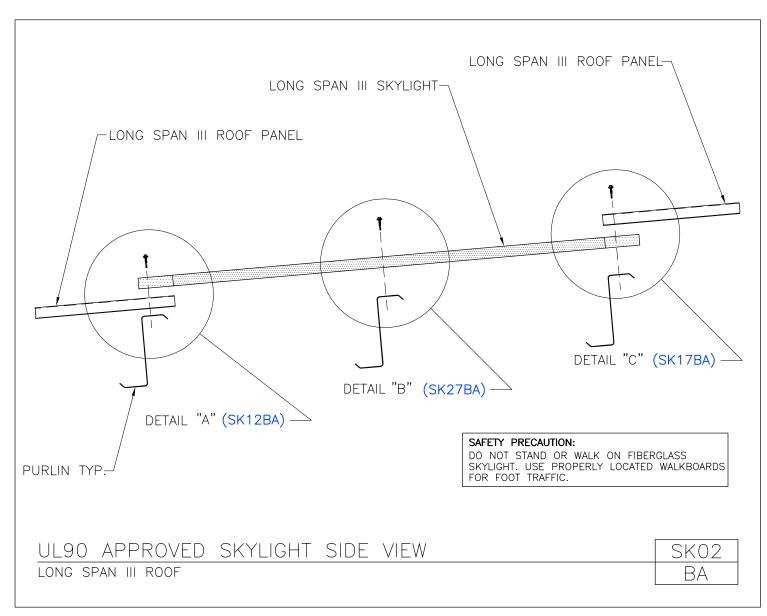
Download the DWG file by clicking here.



SKYLIGHTS

A NUCOR COMPANY

UL90 Approved Skylight Side View Long Span III Roof SK02/BA

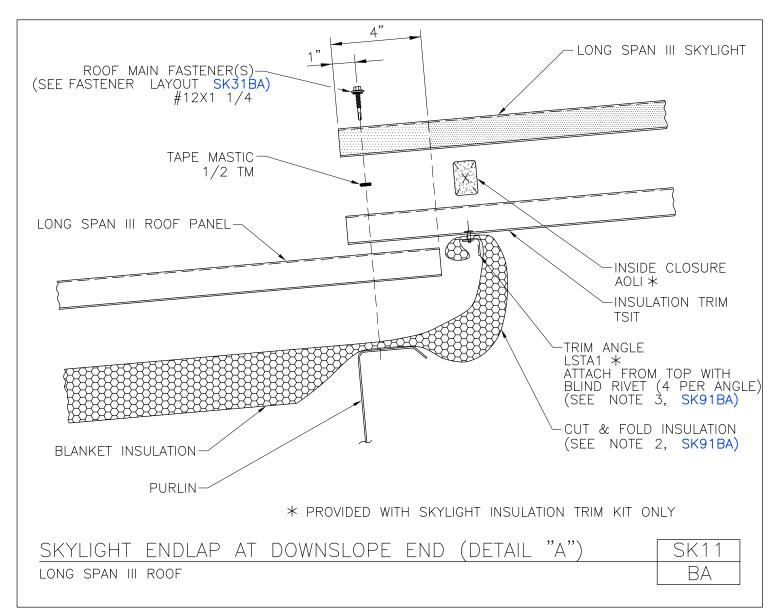


Download the DWG file by clicking here.



SKYLIGHTS

Skylight Endlap at Downslope End (Detail "A") Long Span III Roof SK11/BA



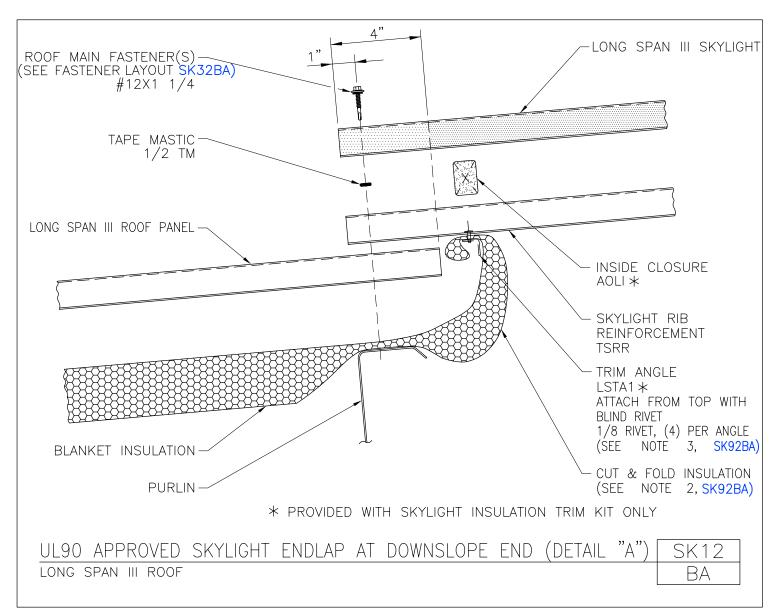
Download the DWG file by clicking here.

PRODUCT MANUAL

SKYLIGHTS

A NUCOR COMPANY

UL90 Approved Skylight Endlap at Downslope End (Detail "A") Long Span III Roof SK12/BA



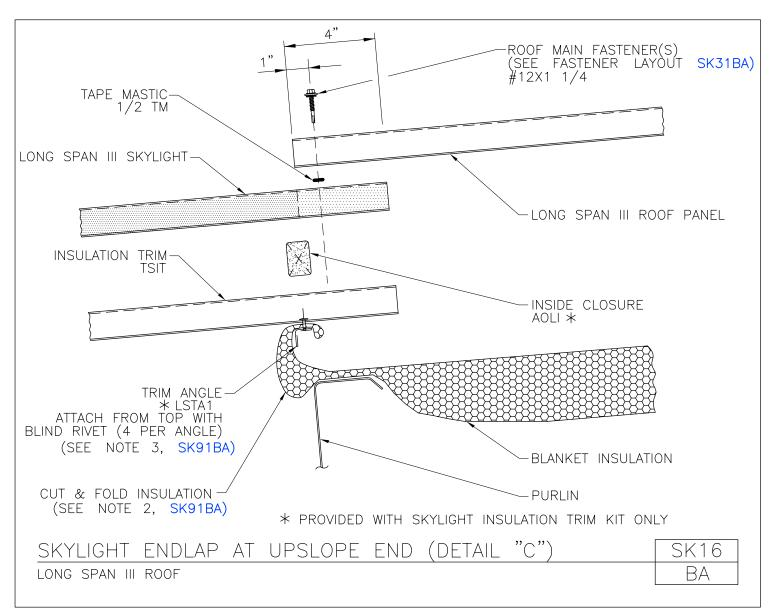
Download the DWG file by clicking here.

PRODUCT MANUAL

SKYLIGHTS

A NUCOR COMPANY

Skylight Endlap at Upslope End (Detail "C") Long Span III Roof SK16/BA



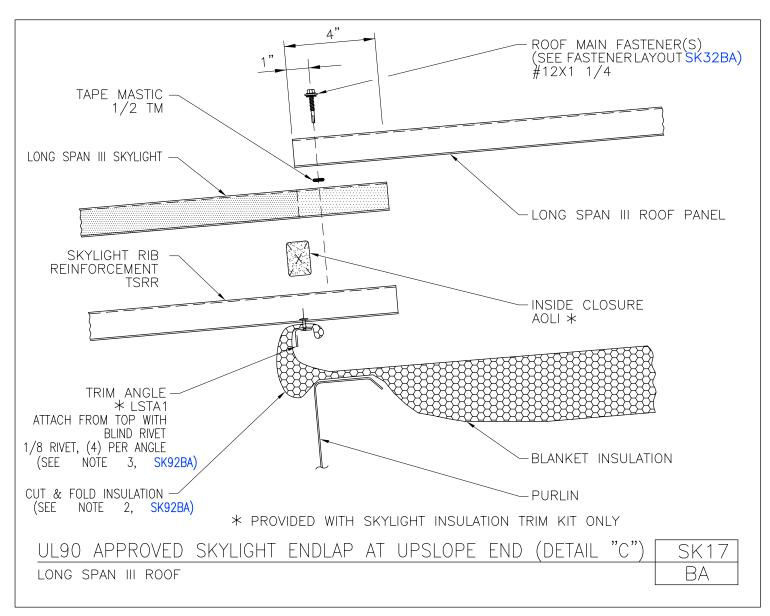
Download the DWG file by clicking here.

PRODUCT MANUAL

SKYLIGHTS

A NUCOR COMPANY

UL90 Approved Skylight Endlap at Upslope End (Detail "C") Long Span III Roof SK17/BA

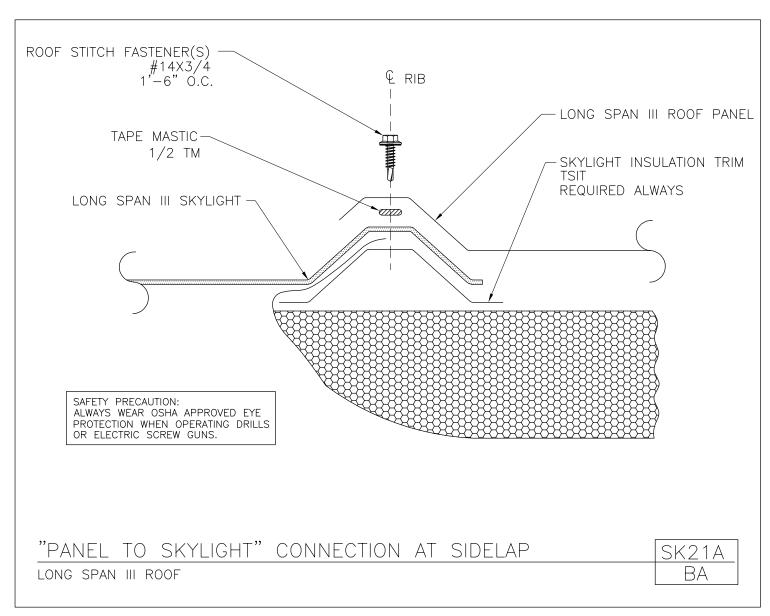


Download the DWG file by clicking here.

PRODUCT MANUAL SKYLIGHTS

A NUCOR COMPANY

"Panel to Skylight" Connection at Sidelap Long Span III Roof SK21A/BA

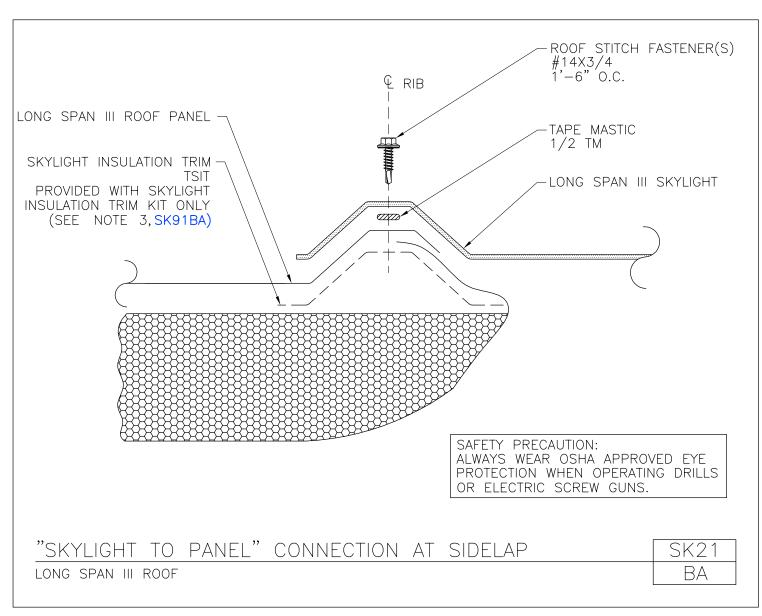


Download the DWG file by clicking here.

PRODUCT MANUAL SKYLIGHTS

A NUCOR COMPANY

"Skylight to Panel" Connection at Sidelap Long Span III Roof SK21/BA



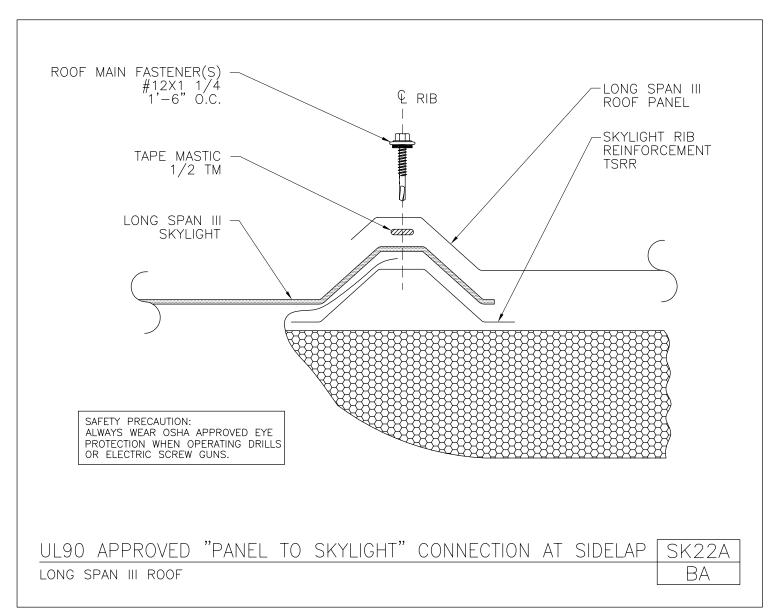
Download the DWG file by clicking here.

PRODUCT MANUAL

SKYLIGHTS

A NUCOR COMPANY

UL90 Approved "Panel to Skylight" Connection at Sidelap Long Span III Roof SK22A/BA



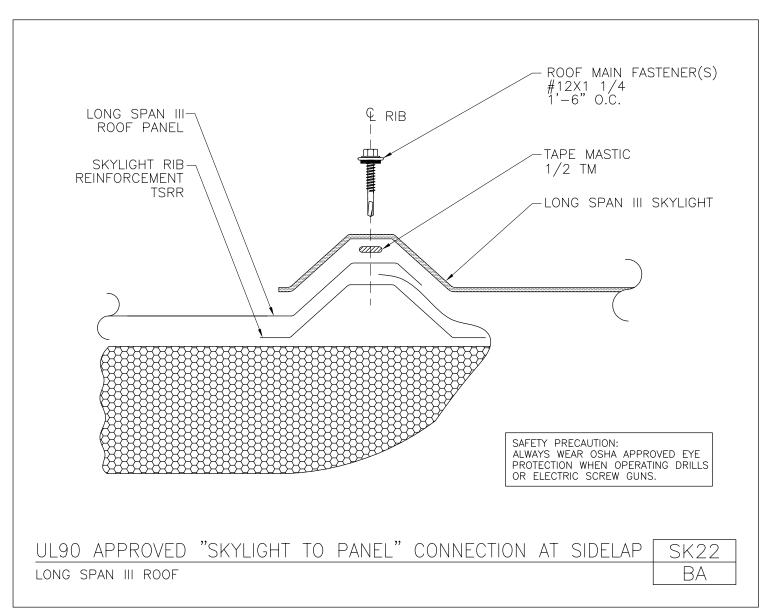
Download the DWG file by clicking here.

PRODUCT MANUAL

SKYLIGHTS

A NUCOR COMPANY

UL90 Approved "Skylight to Panel" Connection at Sidelap Long Span III Roof SK22/BA

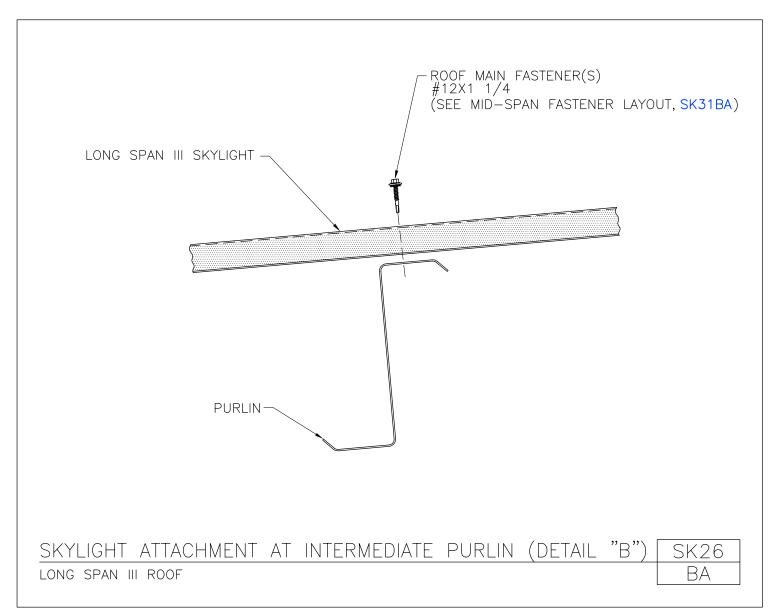


Download the DWG file by clicking here.



A NUCOR COMPANY

Skylight Attachment at Intermediate Purlin (Detail "B") Long Span III Roof SK26/BA

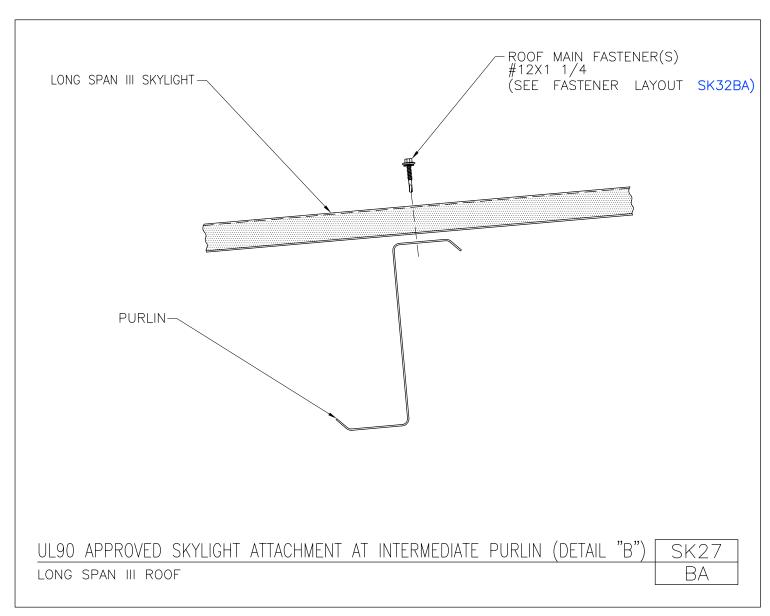


Download the DWG file by clicking here.



A NUCOR COMPANY

UL90 Approved Skylight Attachment at Intermediate Purlin (Detail "B") Long Span III Roof SK27/BA

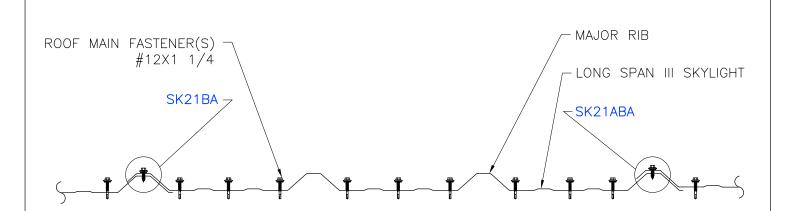


Download the DWG file by clicking here.



A NUCOR COMPANY

Skylight Fastener Layout Long Span III Roof SK31/BA



CRITICAL NOTE:

USE EXTREME CAUTION WHEN INSTALLING FASTENERS INTO THE FIBERGLASS SKYLIGHT. OVERTORQUING FASTENERS COULD RESULT IN SKYLIGHT FRACTURE.

SKYLIGHT FASTENER LAYOUTS	SK31	
LONG SPAN III ROOF	ВА	

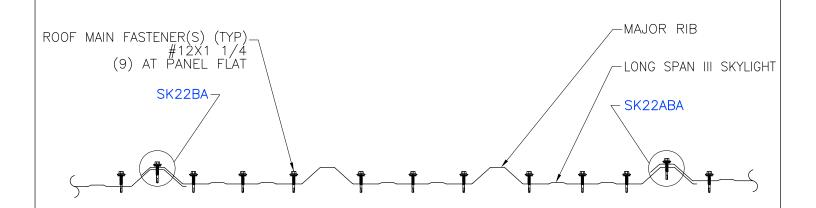
Download the DWG file by clicking here.



SKYLIGHTS

A NUCOR COMPANY

UL90 Approved Skylight Fastener Layout Long Span III Roof SK32/BA



CRITICAL NOTE:

USE EXTREME CAUTION WHEN INSTALLING FASTENERS INTO THE FIBERGLASS SKYLIGHT. OVERTORQUING FASTENERS COULD RESULT IN SKYLIGHT FRACTURE.

UL90 APPROVED	SKYLIGHT	FASTENER	LAYOUTS	SK32
LONG SPAN III ROOF				ВА


Download the DWG file by clicking here.



SKYLIGHTS

A NUCOR COMPANY

Skylight Insulation Frame Installation Standing Seam Skylights SK41/SAD



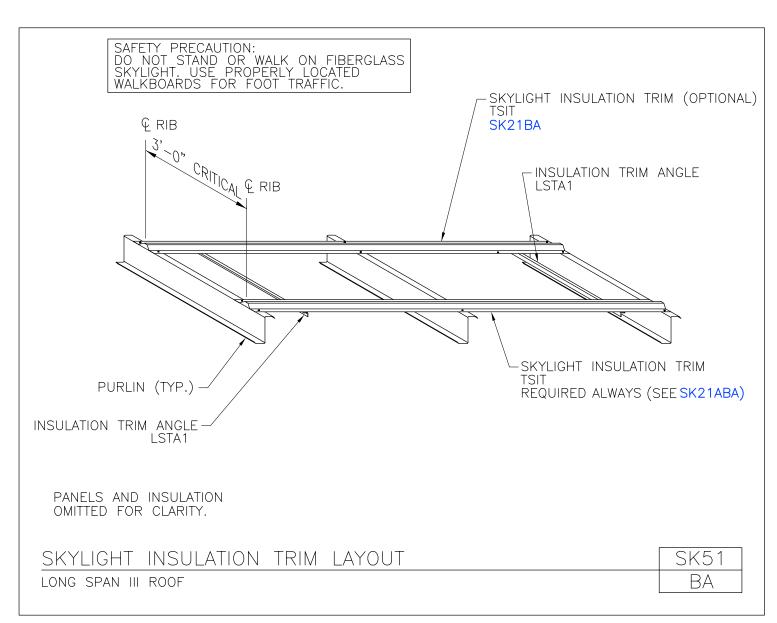
Download the DWG file by clicking here.



SKYLIGHTS

A NUCOR COMPANY

Skylight Insulation Trim Lyout Long Span III Roof SK51/BA



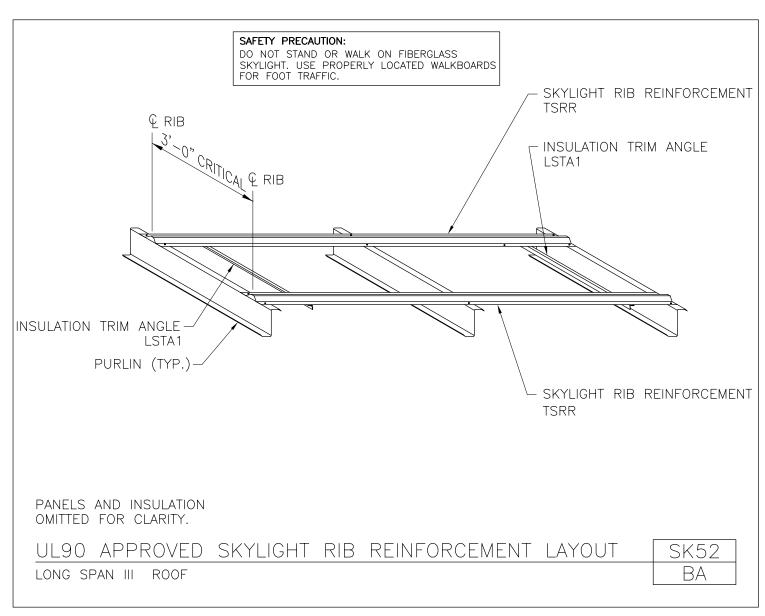
Download the DWG file by clicking here.

PRODUCT MANUAL

SKYLIGHTS

A NUCOR COMPANY

UL90 Approved Skylight Rib Reinforcement Layout Long Span III Roof SK52/BA



Download the DWG file by clicking here.



A NUCOR COMPANY

Skylight Notes Long Span III Roof SK91/BA

NOTES:

- 1. DO NOT STAND OR WALK ON FIBERGLASS SKYLIGHT. USE PROPERLY LOCATED WALKBOARDS FOR FOOT TRAFFIC.
- 2. COVER EXPOSED EDGES OF INSULATION WITH VINYL PATCHING TAPE.
- 3. TRIM ANGLE LSTA1 AND "SKYLIGHT TO PANEL" SIDELAP INSULATION TRIM TSIT NOT REQUIRED ON BUILDINGS WITHOUT INSULATION.
- 4. SKYLIGHT INSULATION TRIM TSIT MAY REQUIRE FIELD TRIMMING.
- 5. DO NOT LAP SKYLIGHTS END TO END OR SIDE BY SIDE.
- 6. DO NOT INSTALL ADJACENT TO THE EAVE, RAKE OR RIDGE.
- 7. A METAL PANEL IS REQUIRED A MINIMUM OF TWO (2) PURLIN SPACINGS BETWEEN ENDS OF MULTIPLE SKYLIGHTS.
- 8. PRE-DRILL ALL FASTENER HOLES BEFORE INSTALLATION.

SKYLIGHT NOTES

LONG SPAN III ROOF

BA

Download the DWG file by clicking here.



A NUCOR COMPANY

UL90 Approved Skylight Notes Long Span III Roof SK92/BA

DETAILS SHOWN ARE FOR UL CLASS 90 RATED SKYLIGHT INSTALLATION ONLY. SEE STANDARD SKYLIGHT INSTALLATION DETAILS.

NOTES:

- 1. DO NOT STAND OR WALK ON FIBERGLASS SKYLIGHT. USE PROPERLY LOCATED WALKBOARDS FOR FOOT TRAFFIC.
- COVER EXPOSED EDGES OF INSULATION WITH VINYL PATCHING TAPE.
- TRIM ANGLE LSTA1 NOT REQUIRED ON BUILDINGS WITHOUT INSULATION.
- 4. SKYLIGHT RIB REINFORCEMENT TSRR MAY REQUIRE FIELD TRIMMING.
- 5. DO NOT LAP SKYLIGHTS END TO END OR SIDE BY SIDE.
- 6. DO NOT INSTALL ADJACENT TO THE EAVE, RAKE OR RIDGE.
- 7. A METAL PANEL IS REQUIRED A MINIMUM OF TWO (2) PURLIN SPACINGS BETWEEN ENDS OF MULTIPLE SKYLIGHTS.
- 8. PRE-DRILL ALL FASTENER HOLES BEFORE INSTALLATION.

UL90 APPROVED SKYLIGHT NOTES

SK92

LONG SPAN III ROOF

BA

Download the DWG file by clicking here.